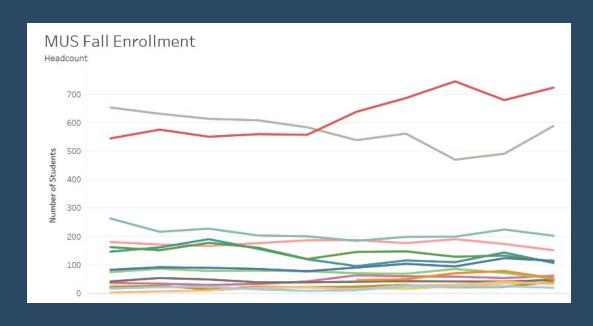


American Indian Student Success

Angela McLean, Director of American Indian and Minority Achievement and K-12 Partnerships

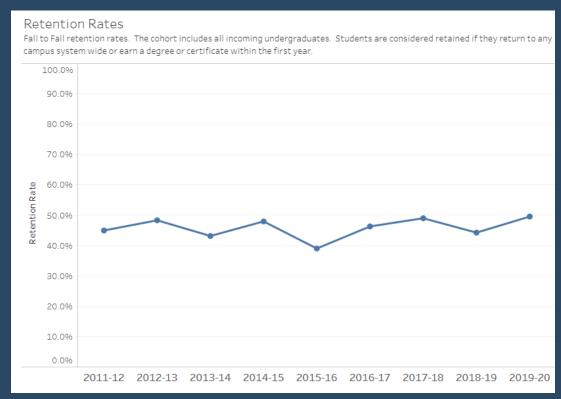
November 2020

American Indian Student Enrollment



- American Indian Enrollment now at 5.8% of MUS student enrollment
- 2018-19 at 5.5%

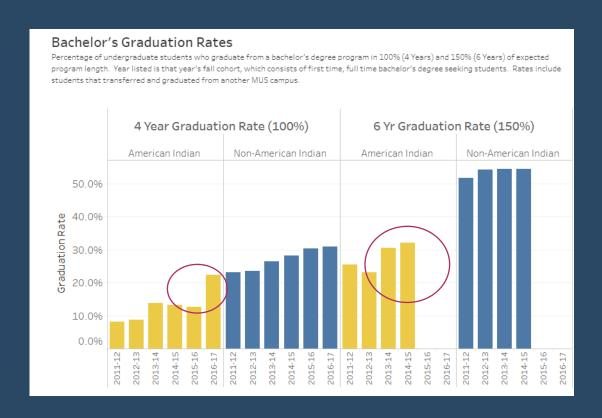
MUS Campus Retention



Two Year Campus Retention

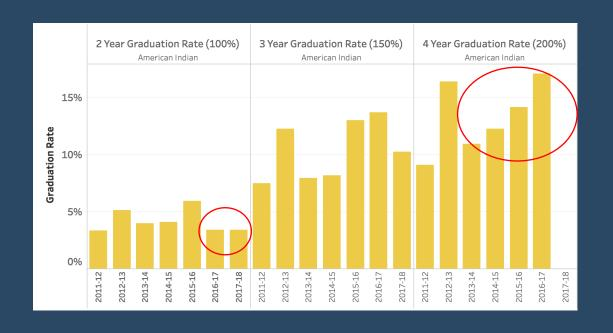
- Slight increase in overall retention rates from last year from 53.1% to 54.9%
- Flagship Retention increased from 60.8% (2019) to 63.4.% (2020)
- Two Year Campus Retention increased from 44.2% in 2019 to 49.5% in 2020

Bachelor's Graduation Rates



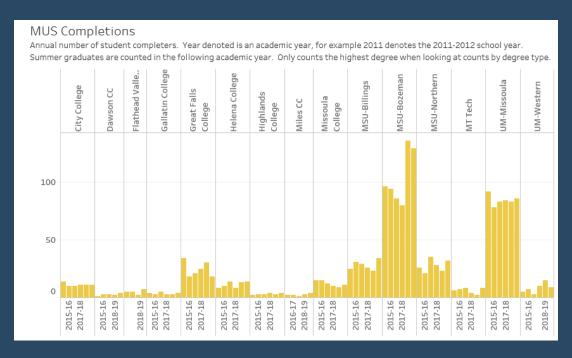
- 4 and 6 year graduation rates continue to rise
- 4 year graduation rates grew by 9.8%

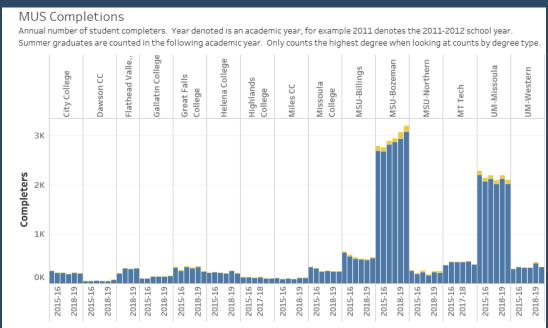
Associates Graduation Rates



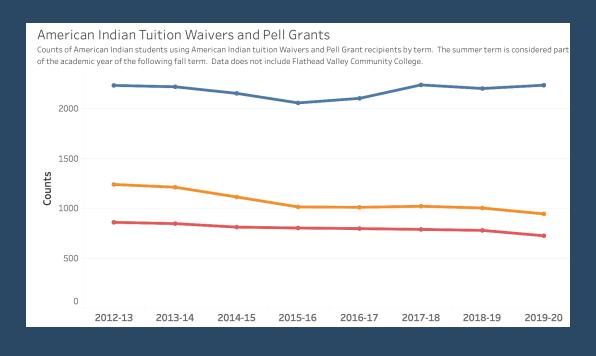
- Two Year holding steady for last two years
- Four Year increasing steadily over the last three years.

Student Completions Overall Increase of 4.3% from 2019-2020





Tuition Waivers and Pell Grants



- Pell Students
 - 2018-19=1000
 - 2019-20=941
- American Indian Tuition Waiver
 - 2018-19=721
 - 2019-20=775

<u>Strategies</u>

- Engage Campus CEO's, CAO's and SAO's
- Engage campuses in outreach to students this semester and Spring 2020.
- Continue to provide student supports through AISS offices, TRiO, GEAR UP 7th Year Services and Student Affairs offices.

For more information please contact:

amclean@montana.edu