Montana State University MSU-Bozeman Current Unrestricted Expenses Fiscal Year 2008

Accounts	Level 1 Acct Code	Actual FY 2007	Percent Of Total Expense	Budget FY 2008	Percent Of Total Budget	Percent Change
Personal Services						
Contract Faculty	610FAC	0		38,692,086	30.44%	0.00%
Contract Administrative	611ADM	0		3,289,465	2.59%	0.00%
Classified	611CLS	0		16,699,323	13.14%	0.00%
Graduate Assistants	611GST	0		3,268,495	2.57%	0.00%
Contract Professional	611PRF	0		12,828,406	10.09%	0.00%
Other Salaries	612OTS	0		1,326,889	1.04%	0.00%
Other Compensation	613OTC	0		2,716	0.00%	0.00%
Total Salaries and Wages		0	. ———	76,107,379	59.87%	0.00%
Employee Benefits	614BEN	0	· ·	22,149,662	17.42%	0.00%
Employee Waivers	614BNW	0		2,492,596	1.96%	0.00%
Termination Benefits	615TRB	0		431,040	0.34%	0.00%
Termination Pay	615TRP	0		323,966	0.25%	0.00%
Other Benefits	619OTB	0		-4,289,726	-3.37%	0.00%
Total Benefits	010015	0		21,107,538	16.60%	0.00%
Vacancy Savings	616VSV	0	· ·	-1,669,813	-1.31%	0.00%
Total Personal Services		0		95,545,104	75.16%	0.00%
Operating Expenses		_		,,		
Contracted Services	621SRV	0		4,846,517	3.81%	0.00%
Supplies	622SUP	0		2,157,769	1.70%	0.00%
Communications	623COM	0		666,223	0.52%	0.00%
Travel	624TRV	0		1,087,956	0.86%	0.00%
Rent	625RNT	0		503,938	0.40%	0.00%
Utilities	626UTL	0		4,890,099	3.85%	0.00%
Repairs & Maintenance	627MNT	0		4,070,032	3.20%	0.00%
Other	628OTH	0		-499,534	-0.39%	0.00%
Waivers & Scholarships	628WAV	0		8,404,947	6.61%	0.00%
Sponsored Programs Indirect Cost	690IDC	0		0	0.00%	0.00%
Costs of Goods Sold	629CGS	0		0	0.00%	0.00%
Total Operating Expenses		0		26,127,947	20.55%	0.00%
Capital and Transfers	_					
Capital Equipment	631CEQ	0		3,947,664	3.11%	0.00%
Capital Land	641CLN	0		0	0.00%	0.00%
Capital Building	643CBL	0		0	0.00%	0.00%
Capital Other Improvements	645COI	0		0	0.00%	0.00%
Debt Service	650DBT	0		205,396	0.16%	0.00%
Total Capital		0		4,153,060	3.27%	0.00%
Mandatory Transfer Out	687MXF	0		0	0.00%	0.00%
NonMandatory Transfer Out	688NXF	0		1,301,080	1.02%	0.00%
Intra-Entity Exp-External	689XFR	0		0	0.00%	0.00%
Total Transfers		0		1,301,080	1.02%	0.00%
Total Capital and Transfers		0		5,454,140	4.29%	0.00%
Total Expenses		0		127,127,191	100.00%	0.00%
		=======================================	:======================================		=======================================	

Montana State University MSU-Bozeman Current Unrestricted Revenues Fiscal Year 2008

515REG	_				
	_				
	0		729,042	0.57%	0.00%
500RES	0		39,094,955	30.75%	0.00%
505NON	0		34,852,074	27.42%	0.00%
505WUE	0		2,208,740	1.74%	0.00%
507OTH	0		0	0.00%	0.00%
515ADM	0		195,000	0.15%	0.00%
520PRG	0		1,537,500	1.21%	0.00%
	0		78,617,311	61.84%	0.00%
555GEN	0		39,125,112	30.78%	0.00%
555MIL	0		6,058,190	4.77%	0.00%
555SPE	0		2,064,198	1.62%	0.00%
	0		47,247,500	37.17%	0.00%
540INV	0		300,000	0.24%	0.00%
550FED	0		0	0.00%	0.00%
562FNA	0		250,000	0.20%	0.00%
530CRS	0		189,000	0.15%	0.00%
532OSF	0		282,835	0.22%	0.00%
535CED	0		211,170	0.17%	0.00%
570SAS	0		0	0.00%	0.00%
575FAA	0		0	0.00%	0.00%
580OTH	0		29,375	0.02%	0.00%
	0		1,262,380	0.99%	0.00%
557MNX	0		0	0.00%	0.00%
557NMX	0		0	0.00%	0.00%
	0		0	0.00%	0.00%
	0		127,127,191	100.00%	0.00%
	505WUE 507OTH 515ADM 520PRG 555GEN 555MIL 555SPE 540INV 550FED 562FNA 530CRS 532OSF 535CED 570SAS 575FAA 580OTH	505NON	505NON	505NON 0 34,852,074 505WUE 0 2,208,740 507OTH 0 0 515ADM 0 195,000 520PRG 0 1,537,500 0 78,617,311 555GEN 0 39,125,112 555MIL 0 6,058,190 555SPE 0 2,064,198 0 47,247,500 540INV 0 300,000 550FED 0 0 562FNA 0 250,000 530CRS 0 189,000 532OSF 0 282,835 535CED 0 211,170 570SAS 0 0 575FAA 0 0 580OTH 0 29,375 0 1,262,380 557MNX 0 0 0 0 0	505NON 0 34,852,074 27.42% 505WUE 0 2,208,740 1.74% 507OTH 0 0.00% 515ADM 0 195,000 0.15% 520PRG 0 1,537,500 1.21% 0 78,617,311 61.84% 555GEN 0 39,125,112 30.78% 555MIL 0 6,058,190 4.77% 555SPE 0 2,064,198 1.62% 0 47,247,500 37.17% 540INV 0 300,000 0.24% 550FED 0 0 0.00% 562FNA 0 250,000 0.20% 530CRS 0 189,000 0.15% 532OSF 0 282,835 0.22% 535CED 0 211,170 0.17% 575FAA 0 0 0.00% 575FAA 0 0 0.00% 580OTH 0 29,375 0.02% 0

Montana State University MSU-Bozeman Current Unrestricted Expenses

Fiscal Year 2008 Academic Support

Contract Administrative	Accounts	Level 1 Acct Code	Actual FY 2007	Percent Of Total Expense	Budget FY 2008	Percent Of Total Budget	Percent Change
Contract Administrative	Personal Services						
Contract Administrative	Contract Faculty	610FAC	0		1,135,385	7.45%	0.00%
Classified 611CLS 0 3,175,545 20,84% 0,00% Graduate Assistants 611GST 0 113,674 0,75% 0,00% Contract Professional 611PRF 0 2,504,345 16,44% 0,00% 0,00% Contract Professional 611PRF 0 2,504,345 16,44% 0,00% 0,00% Contract Professional 611PRF 0 312,996 2,05% 0,00% Contract Salaries 612OTS 0 312,996 2,05% 0,00% Contract Salaries and Wages 0 8,488,633 55,71% 0,00% Contract Salaries 614BEN 0 2,533,189 16,62% 0,00% Contract Salaries 615TRB 0 87,496 0,57% 0,00% Contract Salaries 615TRP 0 31,997 0,21% 0,00% Contract Salaries 616VSV 0 34,3219 2,225% 0,00% Contracted Services 616VSV 0 2,652,682 17,41% 0,00% Contracted Services 621SRV 0 263,580 1,73% 0,00% Contracted Services 622SUP 0 233,729 1,53% 0,00% Contracted Services 622SUP 0 233,729 1,53% 0,00% Contracted Services 623COM 0 68,346 0,45% 0,00% Contracted Services 624TRV 0 117,522 0,77% 0,00% Contract Salaries 626CM 0 68,346 0,45% 0,00% Contract Salaries 626CM 0 68,346 0,45% 0,00% Contract Salaries 626CM 0 0,00% 0,00% 0,00% Contract Salaries 626CM 0 0,00% 0,00% Contract Salaries 626CM 0 0,00% 0,00% 0,00% Contract Salaries 626CM 0 0,00%	<u>-</u>		0				0.00%
Graduate Assistants						20.84%	0.00%
Contract Professional	Graduate Assistants		0				0.00%
Other Salaries 6120TS (01907) 0 312,996 2.05% (0.00	Contract Professional		0			16.44%	0.00%
Other Compensation 6130TC 0 8,488,633 55,71% 0,00% Total Salaries and Wages 614BEN 0 2,533,189 55,71% 0,00% Employee Benefits 614BEN 0 2,533,189 60,00% 0,00% Employee Waivers 614BNW 0 0 0,00% 0,00% Termination Benefits 615TRB 0 87,496 0,57% 0,00% Other Benefits 6190TB 0 0 0,00% 0,00% Total Benefits 6190TB 0 2,652,682 17,41% 0,00% Vacancy Savings 616VSV 0 343,219 -2,25% 0,00% Operating Expenses 616VSV 0 263,580 1,73% 0,00% Operating Expenses 621SRV 0 263,580 1,73% 0,00% Operating Expenses 621SRV 0 263,580 1,73% 0,00% Communications 6320CM 0 263,580 1,73% 0,00% Towar			0				0.00%
Employee Benefits	Other Compensation	613OTC	0				0.00%
Employee Waivers	Total Salaries and Wages		0	· ·	8,488,633	55.71%	0.00%
Employee Waivers	<u> </u>	614BEN	0	·	2,533,189	16.62%	0.00%
Termination Benefits		614BNW	0			0.00%	0.00%
Termination Pay	• •		0		87,496		0.00%
Other Benefits 6190TB 0 0.00% 0.00% Total Benefits 0 2,652,682 17.41% 0.00% Vacancy Savings 616VSV 0 -343,219 -2.25% 0.00% Total Personal Services 0 10,798,096 70.87% 0.00% Contracted Services 621SRV 0 263,580 1.73% 0.00% Supplies 622SUP 0 233,729 1.53% 0.00% Communications 623GOM 0 68,346 0.45% 0.00% Travel 624TRV 0 117,522 0.77% 0.00% Rent 625RNT 0 2,284 0.01% 0.00% Repairs & Maintenance 627MNT 0 18,033 0.12% 0.00% Other 628OTH 0 173,150 1.14% 0.00% Waivers & Scholarships 628WAV 0 0 0 0.00% 0.00% Costs of Goods Sold 629CGS 0 <							0.00%
Total Benefits 0 2,652,682 17.41% 0.009 Vacancy Savings 616VSV 0 -343,219 -2.25% 0.009 Total Personal Services 0 10,798,096 70.87% 0.009 Operating Expenses 0 263,580 1.73% 0.009 Supplies 622SUP 0 233,729 1.53% 0.009 Communications 623COM 0 68,346 0.45% 0.009 Travel 624TRV 0 117,552 0.77% 0.009 Rent 625RNT 0 2,284 0.01% 0.009 Utilities 626UTL 0 0 0.00% 0.009 Repairs & Maintenance 627MNT 0 18,033 0.12% 0.009 Utilities 626UTL 0 0 0.00% 0.009 Repairs & Maintenance 627MNT 0 18,033 0.12% 0.009 Other 628OTH 0 173,533 0.00% 0.00	_						0.00%
Vacancy Savings 616VSV 0 -343,219 -2.25% 0.00% Total Personal Services 0 10,798,096 70.87% 0.00% Operating Expenses Contracted Services 621SRV 0 263,580 1.73% 0.00% Supplies 622SUP 0 233,729 1.53% 0.00% Communications 623COM 0 68,346 0.45% 0.00% Travel 624TRV 0 117,522 0.77% 0.00% Rent 625RNT 0 2,284 0.01% 0.00% Repairs & Maintenance 627MNT 0 18,033 0.12% 0.00% Other 628OTH 0 173,150 1.14% 0.00 Waivers & Scholarships 628WAV 0 0 0.00% 0.00 Sponsored Programs Indirect Cost 690IDC 0 0 0.00% 0.00 Costs of Goods Sold 629CGS 0 0 0 0.00 0.00					2.652.682		0.00%
Total Personal Services		616VSV	-				0.00%
Contracted Services 621SRV 0 263,580 1.73% 0.00% Supplies 622SUP 0 233,729 1.53% 0.00% Communications 623COM 0 68,346 0.45% 0.00% Travel 624TRV 0 117,522 0.77% 0.00% Rent 625RNT 0 2,284 0.01% 0.00% Utilities 626UTL 0 0 0.00% 0.00% Repairs & Maintenance 627MNT 0 18,033 0.12% 0.00% Other 628OTH 0 173,150 1.14% 0.00% Waivers & Scholarships 628WAV 0 0 0.00% 0.00% Sponsored Programs Indirect Cost 690IDC 0 0 0.00% 0.00% Costs of Goods Sold 629CGS 0 0 0 0.00% 0.00% Total Operating Expenses 0 876,644 5.75% 0.00% 0.00% Capital Equipment 631	Total Personal Services		0	·	10,798,096	70.87%	0.00%
Supplies 622SUP 0 233,729 1.53% 0.00% Communications 623COM 0 68,346 0.45% 0.00% Travel 624TRV 0 117,522 0.77% 0.00% Rent 625RNT 0 2,284 0.01% 0.00% Utilities 626UTL 0 0 0.00% 0.00% Repairs & Maintenance 627MNT 0 18,033 0.12% 0.00% Other 628OTH 0 173,150 1.14% 0.00% Waivers & Scholarships 628WAV 0 0 0.00% 0.00% Sponsored Programs Indirect Cost 690IDC 0 0 0.00% 0.00% Costs of Goods Sold 629CGS 0 0 0 0.00% 0.00% Total Operating Expenses 0 876,644 5.75% 0.00% Capital Equipment 631CEQ 0 3,562,592 23.38% 0.00% Capital Equipment 645COI 0	Operating Expenses				, ,		
Communications 623COM 0 68,346 0.45% 0.00% Travel 624TRV 0 117,522 0.77% 0.00% Rent 625RNT 0 2,284 0.01% 0.00% Utilities 626UTL 0 0 0.00% 0.00% Repairs & Maintenance 627MMT 0 18,033 0.12% 0.00% Other 628OTH 0 173,150 1.14% 0.00% Waivers & Scholarships 628WAV 0 0 0.00% 0.00% Sponsored Programs Indirect Cost 690IDC 0 0 0.00% 0.00% Costs of Goods Sold 629CGS 0 0 0 0.00% 0.00% Total Operating Expenses 0 876,644 5.75% 0.00% Capital Equipment 631CEQ 0 3,562,592 23.38% 0.00% Capital Land 641CLN 0 0 0 0.00% 0.00% Capital Under Improvements <td< td=""><td>Contracted Services</td><td>621SRV</td><td>0</td><td></td><td>263,580</td><td>1.73%</td><td>0.00%</td></td<>	Contracted Services	621SRV	0		263,580	1.73%	0.00%
Communications 623COM 0 68,346 0.45% 0.00% Travel 624TRV 0 117,522 0.77% 0.00% Rent 625RNT 0 2,284 0.01% 0.00% Utilities 626UTL 0 0 0.00% 0.00% Repairs & Maintenance 627MMT 0 18,033 0.12% 0.00% Other 628OTH 0 173,150 1.14% 0.00% Waivers & Scholarships 628WAV 0 0 0.00% 0.00% Sponsored Programs Indirect Cost 690IDC 0 0 0.00% 0.00% Costs of Goods Sold 629CGS 0 0 0 0.00% 0.00% Total Operating Expenses 0 876,644 5.75% 0.00% Capital I and Transfers 0 3,562,592 23.38% 0.00% Capital Payer 631CEQ 0 3,562,592 23.38% 0.00% Capital John 641CLN 0 <	Supplies	622SUP	0		233,729	1.53%	0.00%
Travel 624TRV 0 117,522 0.77% 0.00% Rent 625RNT 0 2,284 0.01% 0.00% Utilities 626UTL 0 0 0.00% 0.00% Repairs & Maintenance 627MNT 0 18,033 0.12% 0.00% Other 628OTH 0 173,150 1.14% 0.00% Waivers & Scholarships 628WAV 0 0 0.00% 0.00% Sponsored Programs Indirect Cost 690IDC 0 0 0.00% 0.00% Costs of Goods Sold 629CGS 0 0 0.00% 0.00% Costs of Goods Sold 629CGS 0 0 0.00% 0.00% Total Operating Expenses 0 876,644 5.75% 0.00% Capital Equipment 631CEQ 0 3,562,592 23.38% 0.00% Capital Equipment 631CEQ 0 3,562,592 23.38% 0.00% Capital Equipment 643CBL 0		623COM	0		68,346	0.45%	0.00%
Rent	Travel	624TRV	0			0.77%	0.00%
Utilities 626UTL 0 0 0.00% 0.00% Repairs & Maintenance 627MNT 0 18,033 0.12% 0.00% Other 628OTH 0 173,150 1.14% 0.00% Waivers & Scholarships 628WAV 0 0 0.00% 0.00% Sponsored Programs Indirect Cost 690IDC 0 0 0.00% 0.00% Costs of Goods Sold 629CGS 0 0 0 0.00% 0.00% Costs of Goods Sold 629CGS 0 0 0 0.00% 0.00% Total Operating Expenses 0 876,644 5.75% 0.00% Capital Parasiting Expenses 0 3,562,592 23.38% 0.00% Capital Equipment 631CEQ 0 3,562,592 23.38% 0.00% Capital Land 641CLN 0 0 0.00% 0.00% Capital Building 643CBL 0 0 0.00% 0.00% Capital Isani Improvements	Rent	625RNT	0			0.01%	0.00%
Other 628OTH 0 173,150 1.14% 0.00% Waivers & Scholarships 628WAV 0 0 0.00% 0.00% Sponsored Programs Indirect Cost 690IDC 0 0 0.00% 0.00% Costs of Goods Sold 629CGS 0 0 0 0.00% 0.00% Total Operating Expenses 0 876,644 5.75% 0.00% 0.00% Capital and Transfers 0 3,562,592 23.38% 0.00% Capital Equipment 631CEQ 0 3,562,592 23.38% 0.00% Capital Land 641CLN 0 0 0.00% 0.00% Capital Building 643CBL 0 0 0.00% 0.00% Capital Other Improvements 645COI 0 0 0.00% 0.00% Debt Service 650DBT 0 0 0.00% 0.00% Mandatory Transfer Out 687MXF 0 0 0.00% 0.00% NonMandatory Transfer Out	Utilities	626UTL	0		0	0.00%	0.00%
Other 628OTH 0 173,150 1.14% 0.00% Waivers & Scholarships 628WAV 0 0 0.00% 0.00% Sponsored Programs Indirect Cost 690IDC 0 0 0.00% 0.00% Costs of Goods Sold 629CGS 0 0 0 0.00% 0.00% Total Operating Expenses 0 876,644 5.75% 0.00% 0.00% Capital and Transfers 0 3,562,592 23.38% 0.00% Capital Equipment 631CEQ 0 3,562,592 23.38% 0.00% Capital Land 641CLN 0 0 0.00% 0.00% Capital Building 643CBL 0 0 0.00% 0.00% Capital Other Improvements 645COI 0 0 0.00% 0.00% Debt Service 650DBT 0 0 0.00% 0.00% Mandatory Transfer Out 687MXF 0 0 0.00% 0.00% NonMandatory Transfer Out	Repairs & Maintenance	627MNT	0		18,033	0.12%	0.00%
Waivers & Scholarships 628WAV 0 0 0.00% 0.00% Sponsored Programs Indirect Cost 690IDC 0 0 0.00% 0.00% Costs of Goods Sold 629CGS 0 0 0.00% 0.00% Total Operating Expenses 0 876,644 5.75% 0.00% Capital and Transfers Capital Equipment 631CEQ 0 3,562,592 23.38% 0.00% Capital Land 641CLN 0 0 0.00% 0.00% Capital Building 643CBL 0 0 0.00% 0.00% Capital Other Improvements 645COI 0 0 0.00% 0.00% Debt Service 650DBT 0 0 0.00% 0.00% Total Capital 0 3,562,592 23.38% 0.00% NonMandatory Transfer Out 688NXF 0 0 0.00% 0.00% Intra-Entity Exp-External 689XFR 0 0 0.00% 0.00%	-	628OTH	0			1.14%	0.00%
Sponsored Programs Indirect Cost 690IDC 0 0.00% 0.00% Costs of Goods Sold 629CGS 0 0 0.00% 0.00% Total Operating Expenses 0 876,644 5.75% 0.00% Capital and Transfers Capital Equipment 631CEQ 0 3,562,592 23.38% 0.00% Capital Land 641CLN 0 0 0.00% 0.00% Capital Building 643CBL 0 0 0.00% 0.00% Capital Other Improvements 645COI 0 0 0.00% 0.00% Debt Service 650DBT 0 0 0.00% 0.00% Total Capital 0 3,562,592 23.38% 0.00% Mandatory Transfer Out 687MXF 0 0 0.00% 0.00% NonMandatory Transfer Out 688NXF 0 0 0.00% 0.00% Intra-Entity Exp-External 689XFR 0 0 0.00% 0.00% T	Waivers & Scholarships	628WAV	0			0.00%	0.00%
Costs of Goods Sold 629CGS 0 0 0.00% 0.00% Total Operating Expenses 0 876,644 5.75% 0.00% Capital and Transfers Capital Equipment 631CEQ 0 3,562,592 23.38% 0.00% Capital Land 641CLN 0 0 0.00% 0.00% Capital Building 643CBL 0 0 0.00% 0.00% Capital Other Improvements 645COI 0 0 0.00% 0.00% Debt Service 650DBT 0 0 0.00% 0.00% Total Capital 0 3,562,592 23.38% 0.00% Mandatory Transfer Out 687MXF 0 0 0.00% 0.00% NonMandatory Transfer Out 688NXF 0 0 0.00% 0.00% Intra-Entity Exp-External 689XFR 0 0 0.00% 0.00% Total Transfers 0 0 0.00% 0.00% 0.00%	-	690IDC	0		0	0.00%	0.00%
Capital and Transfers Capital Equipment 631CEQ 0 3,562,592 23.38% 0.00% Capital Land 641CLN 0 0 0.00% 0.00% Capital Building 643CBL 0 0 0.00% 0.00% Capital Other Improvements 645COI 0 0 0.00% 0.00% Debt Service 650DBT 0 0 0.00% 0.00% Total Capital 0 3,562,592 23.38% 0.00% Mandatory Transfer Out 687MXF 0 0 0.00% 0.00% NonMandatory Transfer Out 688NXF 0 0 0.00% 0.00% Intra-Entity Exp-External 689XFR 0 0 0.00% 0.00% Total Transfers 0 0 0.00% 0.00% Total Capital and Transfers 0 3,562,592 23.38% 0.00%			0		0		0.00%
Capital Equipment 631CEQ 0 3,562,592 23.38% 0.00% Capital Land 641CLN 0 0 0.00% 0.00% Capital Building 643CBL 0 0 0.00% 0.00% Capital Other Improvements 645COI 0 0 0.00% 0.00% Debt Service 650DBT 0 0 0.00% 0.00% Total Capital 0 3,562,592 23.38% 0.00% Mandatory Transfer Out 688NXF 0 0 0.00% 0.00% NonMandatory Transfer Out 688NXF 0 0 0.00% 0.00% Intra-Entity Exp-External 689XFR 0 0 0.00% 0.00% Total Capital and Transfers 0 3,562,592 23.38% 0.00%	Total Operating Expenses		0		876,644	5.75%	0.00%
Capital Land 641CLN 0 0.00% 0.00% Capital Building 643CBL 0 0 0.00% 0.00% Capital Other Improvements 645COI 0 0 0.00% 0.00% Debt Service 650DBT 0 0 0.00% 0.00% Total Capital 0 3,562,592 23.38% 0.00% Mandatory Transfer Out 688NXF 0 0 0.00% 0.00% NonMandatory Transfer Out 688NXF 0 0 0.00% 0.00% Intra-Entity Exp-External 689XFR 0 0 0.00% 0.00% Total Transfers 0 0 0.00% 0.00% Total Capital and Transfers 0 3,562,592 23.38% 0.00%	Capital and Transfers	=					
Capital Building 643CBL 0 0.00% 0.00% Capital Other Improvements 645COI 0 0 0.00% 0.00% Debt Service 650DBT 0 0 0.00% 0.00% Total Capital 0 3,562,592 23.38% 0.00% Mandatory Transfer Out 687MXF 0 0 0.00% 0.00% NonMandatory Transfer Out 688NXF 0 0 0.00% 0.00% Intra-Entity Exp-External 689XFR 0 0 0.00% 0.00% Total Transfers 0 0 0.00% 0.00% Total Capital and Transfers 0 3,562,592 23.38% 0.00%	Capital Equipment	631CEQ	0		3,562,592	23.38%	0.00%
Capital Other Improvements 645COI 0 0.00% 0.00% Debt Service 650DBT 0 0.00% 0.00% Total Capital 0 3,562,592 23.38% 0.00% Mandatory Transfer Out 687MXF 0 0 0.00% 0.00% NonMandatory Transfer Out 688NXF 0 0 0.00% 0.00% Intra-Entity Exp-External 689XFR 0 0 0.00% 0.00% Total Transfers 0 0 0.00% 0.00% Total Capital and Transfers 0 3,562,592 23.38% 0.00%	Capital Land	641CLN	0		0	0.00%	0.00%
Debt Service 650DBT 0 0 0.00% 0.00% Total Capital 0 3,562,592 23.38% 0.00% Mandatory Transfer Out 687MXF 0 0 0.00% 0.00% NonMandatory Transfer Out 688NXF 0 0 0.00% 0.00% Intra-Entity Exp-External 689XFR 0 0 0.00% 0.00% Total Transfers 0 0 0.00% 0.00% Total Capital and Transfers 0 3,562,592 23.38% 0.00%	Capital Building	643CBL	0		0	0.00%	0.00%
Total Capital 0 3,562,592 23.38% 0.00% Mandatory Transfer Out 687MXF 0 0 0.00% 0.00% NonMandatory Transfer Out 688NXF 0 0 0.00% 0.00% Intra-Entity Exp-External 689XFR 0 0 0.00% 0.00% Total Transfers 0 0 0.00% 0.00% Total Capital and Transfers 0 3,562,592 23.38% 0.00%	Capital Other Improvements	645COI	0		0	0.00%	0.00%
Mandatory Transfer Out 687MXF 0 0 0.00% 0.00% NonMandatory Transfer Out 688NXF 0 0 0.00% 0.00% Intra-Entity Exp-External 689XFR 0 0 0.00% 0.00% Total Transfers 0 0 0.00% 0.00% Total Capital and Transfers 0 3,562,592 23.38% 0.00%	Debt Service	650DBT	0		0	0.00%	0.00%
NonMandatory Transfer Out 688NXF 0 0 0.00% 0.00% Intra-Entity Exp-External 689XFR 0 0 0.00% 0.00% Total Transfers 0 0 0.00% 0.00% Total Capital and Transfers 0 3,562,592 23.38% 0.00%	Total Capital		0		3,562,592	23.38%	0.00%
Intra-Entity Exp-External 689XFR 0 0 0.00% 0.00% Total Transfers 0 0 0.00% 0.00% Total Capital and Transfers 0 3,562,592 23.38% 0.00%	Mandatory Transfer Out	687MXF	0		0	0.00%	0.00%
Total Transfers 0 0.00% 0.00% Total Capital and Transfers 0 3,562,592 23.38% 0.00%		688NXF	0		0	0.00%	0.00%
Total Capital and Transfers 0 3,562,592 23.38% 0.00%	Intra-Entity Exp-External	689XFR	0	, .	0	0.00%	0.00%
	Total Transfers		0		0	0.00%	0.00%
Total Expenses 0 15,237,332 100.00% 0.00%	Total Capital and Transfers		0		3,562,592	23.38%	0.00%
	Total Expenses		0		15,237,332	100.00%	0.00%

Montana State University MSU-Bozeman Current Unrestricted Expenses

Fiscal Year 2008 Institutional Support

			• •			
Accounts	Level 1 Acct Code	Actual FY 2007	Percent Of Total Expense	Budget FY 2008	Percent Of Total Budget	Percent Change
Personal Services						
Contract Faculty	610FAC	0		43,447	0.42%	0.00%
Contract Administrative	611ADM	0		1,497,999	14.48%	0.00%
Classified	611CLS	0		4,064,343	39.27%	0.00%
Graduate Assistants	611GST	0		0	0.00%	0.00%
Contract Professional	611PRF	0		3,350,480	32.38%	0.00%
Other Salaries	612OTS	0		72,513	0.70%	0.00%
Other Compensation	613OTC	0		2,716	0.03%	0.00%
Total Salaries and Wages		0		9,031,498	87.27%	0.00%
Employee Benefits	614BEN	0		2,732,415	26.40%	0.00%
Employee Waivers	614BNW	0		0	0.00%	0.00%
Termination Benefits	615TRB	0		7,631	0.07%	0.00%
Termination Pay	615TRP	0		34,661	0.33%	0.00%
Other Benefits	619OTB	0		-2,640,628	-25.52%	0.00%
Total Benefits		0		134,079	1.30%	0.00%
Vacancy Savings	616VSV	0		-369,334	-3.57%	0.00%
Total Personal Services		0		8,796,243	85.00%	0.00%
Operating Expenses	=					
Contracted Services	621SRV	0		771,340	7.45%	0.00%
Supplies	622SUP	0		252,197	2.44%	0.00%
Communications	623COM	0		62,102	0.60%	0.00%
Travel	624TRV	0		243,300	2.35%	0.00%
Rent	625RNT	0		40,518	0.39%	0.00%
Utilities	626UTL	0		0	0.00%	0.00%
Repairs & Maintenance	627MNT	0		60,109	0.58%	0.00%
Other	628OTH	0		-22,364	-0.22%	0.00%
Waivers & Scholarships	628WAV	0		13,500	0.13%	0.00%
Sponsored Programs Indirect Cost	690IDC	0		0	0.00%	0.00%
Costs of Goods Sold	629CGS	0		0	0.00%	0.00%
Total Operating Expenses		0		1,420,702	13.73%	0.00%
Capital and Transfers	_					
Capital Equipment	631CEQ	0		30,000	0.29%	0.00%
Capital Land	641CLN	0		0	0.00%	0.00%
Capital Building	643CBL	0		0	0.00%	0.00%
Capital Other Improvements	645COI	0		0	0.00%	0.00%
Debt Service	650DBT	0		1,614	0.02%	0.00%
Total Capital		0		31,614	0.31%	0.00%
Mandatory Transfer Out	687MXF	0		0	0.00%	0.00%
NonMandatory Transfer Out	688NXF	0		100,000	0.97%	0.00%
Intra-Entity Exp-External	689XFR	0		0	0.00%	0.00%
Total Transfers		0		100,000	0.97%	0.00%
Total Capital and Transfers		0		131,614	1.27%	0.00%
Total Expenses		0		10,348,559	100.00%	0.00%
					:	

Montana State University MSU-Bozeman Current Unrestricted Expenses Fiscal Year 2008 Instruction

Accounts	Level 1 Acct Code	Actual FY 2007	Percent Of Total Expense	Budget FY 2008	Percent Of Total Budget	Percent Change
Personal Services						
Contract Faculty	610FAC	0		37,036,762	58.15%	0.00%
Contract Administrative	611ADM	0		133,318	0.21%	0.00%
Classified	611CLS	0		3,307,291	5.19%	0.00%
Graduate Assistants	611GST	0		3,153,922	4.95%	0.00%
Contract Professional	611PRF	0		1,974,964	3.10%	0.00%
Other Salaries	612OTS	0		529,302	0.83%	0.00%
Other Compensation	613OTC	0		0	0.00%	0.00%
Total Salaries and Wages		0		46,135,559	72.44%	0.00%
Employee Benefits	614BEN	0		12,484,609	19.60%	0.00%
Employee Waivers	614BNW	0		0	0.00%	0.00%
Termination Benefits	615TRB	0		290,253	0.46%	0.00%
Termination Pay	615TRP	0		184,324	0.29%	0.00%
Other Benefits	619OTB	0		0	0.00%	0.00%
Total Benefits		0	·	12,959,186	20.35%	0.00%
Vacancy Savings	616VSV	0		-431,142	-0.68%	0.00%
Total Personal Services		0		58,663,603	92.11%	0.00%
Operating Expenses		•		00,000,000	02,0	0.0070
Contracted Services	621SRV	0		1,024,598	1.61%	0.00%
Supplies	622SUP	0		1,233,961	1.94%	0.00%
Communications	623COM	0		424,849	0.67%	0.00%
Travel	624TRV	0		600,236	0.94%	0.00%
Rent	625RNT	0		48,575	0.08%	0.00%
Utilities	626UTL	0		0	0.00%	0.00%
Repairs & Maintenance	627MNT	0		65,821	0.10%	0.00%
Other	628OTH	0		668,452	1.05%	0.00%
Waivers & Scholarships	628WAV	0		55,447	0.09%	0.00%
Sponsored Programs Indirect Cost	690IDC	0		0	0.00%	0.00%
Costs of Goods Sold	629CGS	0		0	0.00%	0.00%
Total Operating Expenses		0		4,121,939	6.47%	0.00%
Capital and Transfers				, ,===		
Capital Equipment	631CEQ	0		350,072	0.55%	0.00%
Capital Land	641CLN	0		0	0.00%	0.00%
Capital Building	643CBL	0		0	0.00%	0.00%
Capital Other Improvements	645COI	0		0	0.00%	0.00%
Debt Service	650DBT	0		3,782	0.01%	0.00%
Total Capital		0		353,854	0.56%	0.00%
Mandatory Transfer Out	687MXF	0		0	0.00%	0.00%
NonMandatory Transfer Out	688NXF	0		552,652	0.87%	0.00%
Intra-Entity Exp-External	689XFR	0		0	0.00%	0.00%
Total Transfers		0		552,652	0.87%	0.00%
Total Capital and Transfers		0		906,506	1.42%	0.00%
Total Expenses		0		63,692,048	100.00%	0.00%

Montana State University MSU-Bozeman Current Unrestricted Expenses

Fiscal Year 2008 Operation & Maintenance of Plant

Personal Services	Accounts	Level 1 Acct Code	Actual FY 2007	Percent Of Total Expense	Budget FY 2008	Percent Of Total Budget	Percent Change
Contract Administrative	Personal Services						
Contract Administrative	Contract Faculty	610FAC	0		0	0.00%	0.00%
Classified	<u>-</u>				123,381		
Graduate Assistants 611GST 0 0 0.00% 0.00% Contract Professional 611PRF 0 743,843 4,71% 0.00% Other Salaries 612OTS 0 357,109 2,26% 0.00% Other Compensation 613OTC 0 5,203,815 32,98% 0.00% Employee Benefits 614BEN 0 1,898,470 12,03% 0.00% Employee Waivers 614BIW 0 0 0,00% 0.00% Femination Benefits 615TRB 0 0 0,00% 0.00% Termination Pay 615TRP 0 39,453 0,25% 0.00% Other Benefits 6190TB 0 288,825 1,83% 0.00% Vacancy Savings 616VSV 0 2213,980 -1,36% 0.00% Total Benefits 0 5278,660 33,46% 0.00% Operating Expenses 0 5278,660 33,46% 0.00% Contracted Services 621SRV 0 <td></td> <td></td> <td>0</td> <td></td> <td>•</td> <td></td> <td></td>			0		•		
Contract Professional	Graduate Assistants		0				
Other Salaries 612OTS 0 357,109 2.26% 0.00% Other Compensation 613OTC 0 0.00% 0.00% Total Salaries and Wages 0 5,203,815 32.98% 0.00% Employee Benefits 614BNW 0 1,898,470 12.03% 0.00% Employee Walvers 614BNW 0 0 0.00% 0.00% Termination Benefits 615TRP 0 39,453 0.25% 0.00% Termination Pay 615TRP 0 39,453 0.25% 0.00% Other Benefits 6190TB 0 21,849,988 10,45% 0.00% Total Benefits 616VSV 0 2213,980 -1,36% 0.00% Vacancy Savings 616VSV 0 5,278,660 33,46% 0.00% Operating Expenses 621SRV 0 1,883,613 10,67% 0.00% Contracted Services 621SRV 0 1,883,613 10,67% 0.00% Contracted Services 622SUP	Contract Professional	611PRF	0		743,843		
Other Compensation 6130TC 0 5,203,815 32,88% 0,00% Total Salaries and Wages 0 5,203,815 32,88% 0,00% Employee Benefits 614BEN 0 1,898,470 12,03% 0,00% Employee Waivers 614BNW 0 0 0,00% 0,00% Termination Benefits 615TRB 0 3,453 0,25% 0,00% Termination Pay 615TRP 0 39,453 0,25% 0,00% Other Benefits 6190TB 0 288,825 1,83% 0,00% Vacancy Savings 616VSV 0 2213,980 -1,36% 0,00% Total Personal Services 616VSV 0 221,980 -1,36% 0,00% Operating Expenses 621SRV 0 1,683,613 10,67% 0,00% Operating Expenses 621SRV 0 1,683,613 10,67% 0,00% Contracted Services 621SRV 0 1,683,613 10,67% 0,00% Commun			0		•		
Employee Benefits 614BEN 0 1,898,470 12.03% 0.00% Employee Waivers 614BNW 0 0 0.00% 0.00% Termination Benefits 615TRP 0 39,453 0.25% 0.00% Termination Pay 615TRP 0 39,453 0.25% 0.00% Other Benefits 619OTB 0 1,649,098 -10,45% 0.00% Vacancy Savings 616VSV 0 -213,980 -1,36% 0.00% Vacancy Savings 616VSV 0 5,278,660 33.46% 0.00% Total Personal Services 0 5,278,660 33.46% 0.00% Opprating Expenses 0 1,683,613 10,67% 0.00% Communications 622SUP 0 370,872 2,35% 0.00% Communications 623COM 0 42,589 0.27% 0.00% Rent 625RNT 0 43,200 0 0.0% 0.00% Rent 625WTL 0<	Other Compensation		0		,		
Employee Benefits 614BEN 0 1,898,470 12.03% 0.00% Employee Waivers 614BNW 0 0 0.00% 0.00% Termination Benefits 615TRP 0 39,453 0.25% 0.00% Termination Pay 615TRP 0 39,453 0.25% 0.00% Other Benefits 6190TB 0 -1,649,098 -10,45% 0.00% Vacancy Savings 616VSV 0 -213,980 -11,36% 0.00% Vacancy Savings 616VSV 0 -213,980 -1,36% 0.00% Total Personal Services 0 5,278,660 33.46% 0.00% Operating Expenses Contracted Services 621SRV 0 1,683,613 10,67% 0.00% Communications 622SUP 0 370,872 2,35% 0.00% Communications 623COM 0 42,589 0,27% 0.00% Travel 624TRV 0 57,345 0,36% 0.00% Re	Total Salaries and Wages		0	·	5,203,815	32.98%	0.00%
Employee Waivers	<u> </u>	614BEN	0		1,898,470	12.03%	0.00%
Termination Benefits		614BNW	0			0.00%	0.00%
Termination Pay Other Benefits 6190TB 0 39,453 -1,649,098 −0.05% -10,45% 0.00% 0.00% Total Benefits 0 288,852 -23,980 −1.35% -1.39% 0.00% 0.00% Vacancy Savings 616VSV 0 -213,980 -213,980 −1.36% -1.36% 0.00% 0.00% Total Personal Services 0 5,278,660 33.46% 0.00% 0.00% Contracted Services 621SRV 0 1,683,613 10.67% 0.00% 0.00% Supplies 622SUP 0 370,872 2.35% 0.00% 0.00% Communications 623COM 0 42,589 0.27% 0.00% 0.00% Tavel 624TRV 0 57,345 0.36% 0.00% 0.00% Rent 625RNT 0 412,201 2.61% 0.00% 0.00% Repairs & Maintenance 627MNT 0 3,913,169 24,80% 0.00% 0.00% Waivers & Scholarships 6280TH 0 1,519,533 -9,63% 0.00% 0.00% Capital Equipment 631CEQ 0	• •		0		0		
Other Benefits 6190TB 0 -1,649,098 -10.45% 0.00% Total Benefits 0 288,825 1.83% 0.00% Vacancy Savings 616VSV 0 -213,980 -1.36% 0.00% Total Personal Services 0 5,278,660 33.46% 0.00% Contracted Services 621SRV 0 1,683,613 10.67% 0.00% Supplies 622SUP 0 370,872 2.35% 0.00% Communications 623COM 0 42,589 0.27% 0.00% Tavel 624TRV 0 5,7345 0.36% 0.00% Rent 625RNT 0 412,201 2.61% 0.00% Repairs & Maintenance 627MNT 0 412,201 2.61% 0.00% Other 628OTH 0 4,890,099 30.99% 0.00% Waivers & Scholarships 628WAV 0 0 1,519,533 -9.63% 0.00% Costs of Goods Sold 629CGS <td></td> <td></td> <td>0</td> <td></td> <td>39.453</td> <td></td> <td></td>			0		39.453		
Vacancy Savings 616VSV 0 -213,980 -1.36% 0.00% Total Personal Services 0 5,278,660 33.46% 0.00% Operating Expenses Contracted Services 621SRV 0 1,683,613 10.67% 0.00% Supplies 622SUP 0 370,872 2.35% 0.00% Communications 623COM 0 42,589 0.27% 0.00% Travel 624TRV 0 57,345 0.36% 0.00% Rent 625RNT 0 412,201 2.61% 0.00% Repairs & Maintenance 627MNT 0 3,913,169 24,80% 0.00% Other 628OTH 0 -1,519,533 -9,63% 0.00% Other 628OTH 0 0 0.00% 0.00% Valviers & Scholarships 628WAV 0 0 0.00% 0.00% Sponsored Programs Indirect Cost 690IDC 0 0 0.00% 0.00% Costs of G	_		0				
Total Personal Services	Total Benefits		0		288,825	1.83%	0.00%
Contracted Services 621SRV 0	Vacancy Savings	616VSV	0		-213,980	-1.36%	0.00%
Contracted Services	Total Personal Services		0	· ·	5,278,660	33.46%	0.00%
Supplies 622SUP Communications 623COM 0 370,872 2.35% 0.00% O.00% O	Operating Expenses						
Communications	Contracted Services	621SRV	0		1,683,613	10.67%	0.00%
Communications 623COM 0 42,589 0.27% 0.00% Travel 624TRV 0 57,345 0.36% 0.00% Rent 625RNT 0 412,201 2.61% 0.00% Utilities 626UTL 0 4,890,099 30.99% 0.00% Repairs & Maintenance 627MNT 0 3,913,169 24.80% 0.00% Other 628OTH 0 -1,519,533 -9.63% 0.00% Waivers & Scholarships 628WAV 0 0 0.00% 0.00% Sponsored Programs Indirect Cost 690IDC 0 0 0.00% 0.00% Costs of Goods Sold 629CGS 0 0 0.00% 0.00% Costs of Goods Sold 629CGS 0 0 0.00% 0.00% Total Operating Expenses 0 9,850,355 62.43% 0.00% Capital Equipment 631CEQ 0 0 0.00% 0.00% Capital Building 643CBL 0 <td>Supplies</td> <td>622SUP</td> <td>0</td> <td></td> <td>370,872</td> <td>2.35%</td> <td>0.00%</td>	Supplies	622SUP	0		370,872	2.35%	0.00%
Rent 625RNT 0 412,201 2.61% 0.00% Utilities 626UTL 0 4,890,099 30,99% 0.00% Repairs & Maintenance 627MNT 0 3,913,169 24,80% 0.00% Other 628OTH 0 -1,519,533 -9,63% 0.00% Waivers & Scholarships 628WAV 0 0 0.00% 0.00% Sponsored Programs Indirect Cost 690IDC 0 0 0.00% 0.00% Costs of Goods Sold 629CGS 0 0 0.00% 0.00% Costs of Goods Sold 629CGS 0 0 0.00% 0.00% Total Operating Expenses 0 9,850,355 62,43% 0.00% Capital Equipment 631CEQ 0 0 0.00% 0.00% Capital Land 641CLN 0 0 0.00% 0.00% Capital Building 643CBL 0 0 0.00% 0.00% Capital Other Improvements 645COI	Communications	623COM	0		42,589	0.27%	0.00%
Utilities 626UTL 0 4,890,099 30.99% 0.00% Repairs & Maintenance 627MNT 0 3,913,169 24.80% 0.00% Other 628DTH 0 -1,519,533 -9,63% 0.00% Waivers & Scholarships 628WAV 0 0 0.00% 0.00% Sponsored Programs Indirect Cost 690IDC 0 0 0.00% 0.00% Costs of Goods Sold 629CGS 0 0 0 0.00% 0.00% Total Operating Expenses 0 9,850,355 62.43% 0.00% Capital Equipment 631CEQ 0 0 0.00% 0.00% Capital Equipment 631CEQ 0 0 0.00% 0.00% Capital Building 643CBL 0 0 0.00% 0.00% Capital Other Improvements 645COI 0 0 0.00% 0.00% Debt Service 650DBT 0 0 0.00% 0.00% Mandatory Transfer Out	Travel	624TRV	0		57,345	0.36%	0.00%
Repairs & Maintenance 627MNT 0 3,913,169 24.80% 0.00% Other 628OTH 0 -1,519,533 -9.63% 0.00% Waivers & Scholarships 628WAV 0 0 0.00% 0.00% Sponsored Programs Indirect Cost 690IDC 0 0 0.00% 0.00% Costs of Goods Sold 629CGS 0 0 0 0.00% 0.00% Costs of Goods Sold 629CGS 0 0 0 0.00% 0.00% Costs of Goods Sold 629CGS 0 0 0 0.00% 0.00% Costs of Goods Sold 629CGS 0 0 0 0.00% 0.00% Capital Goods Sold 629CGS 0 0 0 0.00% 0.00% Capital Expenses 0 0 0 0 0.00% 0.00% Capital Equipment 631CEQ 0 0 0 0.00% 0.00% Capital Building 643CBL 0 <	Rent	625RNT	0		412,201	2.61%	0.00%
Other 6280TH 0 -1,519,533 -9,63% 0.00% Waivers & Scholarships 628WAV 0 0 0.00% 0.00% Sponsored Programs Indirect Cost 690IDC 0 0 0.00% 0.00% Costs of Goods Sold 629CGS 0 0 0.00% 0.00% Total Operating Expenses 0 9,850,355 62.43% 0.00% Capital and Transfers 0 0 0.00% 0.00% Capital Equipment 631CEQ 0 0 0.00% 0.00% Capital Land 641CLN 0 0 0.00% 0.00% Capital Building 643CBL 0 0 0.00% 0.00% Capital Other Improvements 645COI 0 0 0.00% 0.00% Debt Service 650DBT 0 0 0.00% 0.00% Mandatory Transfer Out 687MXF 0 0 0.00% 0.00% NonMandatory Transfer Out 688NXF 0 <t< td=""><td>Utilities</td><td>626UTL</td><td>0</td><td></td><td>4,890,099</td><td>30.99%</td><td>0.00%</td></t<>	Utilities	626UTL	0		4,890,099	30.99%	0.00%
Waivers & Scholarships 628WAV 0 0 0.00% 0.00% Sponsored Programs Indirect Cost 690IDC 0 0 0.00% 0.00% Costs of Goods Sold 629CGS 0 0 0.00% 0.00% Total Operating Expenses 0 9,850,355 62.43% 0.00% Capital and Transfers 0 0 0.00% 0.00% Capital Equipment 631CEQ 0 0 0.00% 0.00% Capital Land 641CLN 0 0 0.00% 0.00% Capital Building 643CBL 0 0 0.00% 0.00% Capital Other Improvements 645COI 0 0 0.00% 0.00% Debt Service 650DBT 0 0 0.00% 0.00% Total Capital 0 0 0 0.00% 0.00% Mandatory Transfer Out 688NXF 0 0 0.00% 0.00% Intra-Entity Exp-External 689XFR 0 0 <td>Repairs & Maintenance</td> <td>627MNT</td> <td>0</td> <td></td> <td>3,913,169</td> <td>24.80%</td> <td>0.00%</td>	Repairs & Maintenance	627MNT	0		3,913,169	24.80%	0.00%
Sponsored Programs Indirect Cost Costs of Goods Sold 690IDC 629CGS 0 0 0.00% 0.00% 0.00% 0.00% Total Operating Expenses 0 9,850,355 62.43% 0.00% Capital and Transfers Capital Equipment 631CEQ 0 0 0.00% 0.00% Capital Land 641CLN 0 0 0.00% 0.00% Capital Building 643CBL 0 0 0.00% 0.00% Capital Other Improvements 645COI 0 0 0.00% 0.00% Debt Service 650DBT 0 0 0.00% 0.00% Total Capital 0 0 0.00% 0.00% Mandatory Transfer Out 687MXF 0 0 0.00% 0.00% Intra-Entity Exp-External 689XFR 0 648,428 4.11% 0.00% Total Capital and Transfers 0 648,428 4.11% 0.00%	Other	628OTH	0		-1,519,533	-9.63%	0.00%
Costs of Goods Sold 629CGS 0 0 0.00% 0.00% Total Operating Expenses 0 9,850,355 62.43% 0.00% Capital and Transfers Capital Equipment 631CEQ 0 0 0.00% 0.00% Capital Land 641CLN 0 0 0.00% 0.00% Capital Building 643CBL 0 0 0.00% 0.00% Capital Other Improvements 645COI 0 0 0.00% 0.00% Debt Service 650DBT 0 0 0.00% 0.00% Total Capital 0 0 0.00% 0.00% Mandatory Transfer Out 687MXF 0 0 0.00% 0.00% NonMandatory Transfer Out 688NXF 0 648,428 4.11% 0.00% Intra-Entity Exp-External 689XFR 0 0 0.00% 0.00% Total Capital and Transfers 0 648,428 4.11% 0.00%	Waivers & Scholarships	628WAV	0		0	0.00%	0.00%
Costs of Goods Sold 629CGS 0 0 0.00% 0.00% Total Operating Expenses 0 9,850,355 62.43% 0.00% Capital and Transfers Capital Equipment 631CEQ 0 0 0.00% 0.00% Capital Land 641CLN 0 0 0.00% 0.00% Capital Building 643CBL 0 0 0.00% 0.00% Capital Other Improvements 645COI 0 0 0.00% 0.00% Debt Service 650DBT 0 0 0.00% 0.00% Total Capital 0 0 0.00% 0.00% Mandatory Transfer Out 687MXF 0 0 0.00% 0.00% NonMandatory Transfer Out 688NXF 0 648,428 4.11% 0.00% Intra-Entity Exp-External 689XFR 0 0 0.00% 0.00% Total Capital and Transfers 0 648,428 4.11% 0.00%	Sponsored Programs Indirect Cost	690IDC	0		0	0.00%	0.00%
Capital and Transfers Capital Equipment 631CEQ 0 0 0.00% 0.00% Capital Land 641CLN 0 0 0.00% 0.00% Capital Building 643CBL 0 0 0.00% 0.00% Capital Other Improvements 645COI 0 0 0.00% 0.00% Debt Service 650DBT 0 0 0.00% 0.00% Total Capital 0 0 0.00% 0.00% Mandatory Transfer Out 687MXF 0 0 0.00% 0.00% NonMandatory Transfer Out 688NXF 0 648,428 4.11% 0.00% Intra-Entity Exp-External 689XFR 0 0 0.00% 0.00% Total Transfers 0 648,428 4.11% 0.00% Total Capital and Transfers 0 648,428 4.11% 0.00%		629CGS	0		0	0.00%	0.00%
Capital Equipment 631CEQ 0 0.00% 0.00% Capital Land 641CLN 0 0 0.00% 0.00% Capital Building 643CBL 0 0 0.00% 0.00% Capital Other Improvements 645COI 0 0 0.00% 0.00% Debt Service 650DBT 0 0 0.00% 0.00% Total Capital 0 0 0.00% 0.00% Mandatory Transfer Out 687MXF 0 0 0.00% 0.00% NonMandatory Transfer Out 688NXF 0 648,428 4.11% 0.00% Intra-Entity Exp-External 689XFR 0 0 0.00% 0.00% Total Transfers 0 648,428 4.11% 0.00% Total Capital and Transfers 0 648,428 4.11% 0.00%	Total Operating Expenses		0		9,850,355	62.43%	0.00%
Capital Land 641CLN 0 0.00% 0.00% Capital Building 643CBL 0 0 0.00% 0.00% Capital Other Improvements 645COI 0 0 0.00% 0.00% Debt Service 650DBT 0 0 0.00% 0.00% Total Capital 0 0 0.00% 0.00% Mandatory Transfer Out 687MXF 0 0 0.00% 0.00% NonMandatory Transfer Out 688NXF 0 648,428 4.11% 0.00% Intra-Entity Exp-External 689XFR 0 0 0.00% 0.00% Total Transfers 0 648,428 4.11% 0.00% Total Capital and Transfers 0 648,428 4.11% 0.00%	Capital and Transfers	=					
Capital Building 643CBL 0 0.00% 0.00% Capital Other Improvements 645COI 0 0 0.00% 0.00% Debt Service 650DBT 0 0 0.00% 0.00% Total Capital 0 0 0.00% 0.00% Mandatory Transfer Out 687MXF 0 0 0.00% 0.00% NonMandatory Transfer Out 688NXF 0 648,428 4.11% 0.00% Intra-Entity Exp-External 689XFR 0 0 0.00% 0.00% Total Transfers 0 648,428 4.11% 0.00% Total Capital and Transfers 0 648,428 4.11% 0.00%	Capital Equipment	631CEQ	0		0	0.00%	0.00%
Capital Other Improvements 645COI 0 0 0.00% 0.00% Debt Service 650DBT 0 0 0.00% 0.00% Total Capital 0 0 0.00% 0.00% Mandatory Transfer Out 687MXF 0 0 0.00% 0.00% NonMandatory Transfer Out 688NXF 0 648,428 4.11% 0.00% Intra-Entity Exp-External 689XFR 0 0 0.00% 0.00% Total Transfers 0 648,428 4.11% 0.00% Total Capital and Transfers 0 648,428 4.11% 0.00%	Capital Land	641CLN	0		0	0.00%	0.00%
Debt Service 650DBT 0 0 0.00% 0.00% Total Capital 0 0 0.00% 0.00% Mandatory Transfer Out 687MXF 0 0 0.00% 0.00% NonMandatory Transfer Out 688NXF 0 648,428 4.11% 0.00% Intra-Entity Exp-External 689XFR 0 0 0.00% 0.00% Total Transfers 0 648,428 4.11% 0.00% Total Capital and Transfers 0 648,428 4.11% 0.00%	Capital Building	643CBL	0		0	0.00%	0.00%
Total Capital 0 0.00% 0.00% Mandatory Transfer Out 687MXF 0 0 0.00% 0.00% NonMandatory Transfer Out 688NXF 0 648,428 4.11% 0.00% Intra-Entity Exp-External 689XFR 0 0 0.00% 0.00% Total Transfers 0 648,428 4.11% 0.00% Total Capital and Transfers 0 648,428 4.11% 0.00%	Capital Other Improvements	645COI	0		0	0.00%	0.00%
Mandatory Transfer Out 687MXF 0 0 0.00% 0.00% NonMandatory Transfer Out 688NXF 0 648,428 4.11% 0.00% Intra-Entity Exp-External 689XFR 0 0 0.00% 0.00% Total Transfers 0 648,428 4.11% 0.00% Total Capital and Transfers 0 648,428 4.11% 0.00%	Debt Service	650DBT	0		0	0.00%	0.00%
NonMandatory Transfer Out Intra-Entity Exp-External 688NXF 0 648,428 4.11% 0.00% Total Transfers 0 0 0.00% 0.00% Total Capital and Transfers 0 648,428 4.11% 0.00%	Total Capital		0		0	0.00%	0.00%
Intra-Entity Exp-External 689XFR 0 0 0.00% 0.00% Total Transfers 0 648,428 4.11% 0.00% Total Capital and Transfers 0 648,428 4.11% 0.00%	Mandatory Transfer Out	687MXF	0	· -	0	0.00%	0.00%
Total Transfers 0 648,428 4.11% 0.00% Total Capital and Transfers 0 648,428 4.11% 0.00%	NonMandatory Transfer Out	688NXF	0		648,428	4.11%	0.00%
Total Capital and Transfers 0 648,428 4.11% 0.00%	Intra-Entity Exp-External	689XFR	0	. <u> </u>	0	0.00%	0.00%
· · · · · · · · · · · · · · · · · · ·	Total Transfers		0		648,428	4.11%	0.00%
Total Expenses 0 15,777,443 100.00% 0.00%	Total Capital and Transfers		0		648,428	4.11%	0.00%
	Total Expenses		0		15,777,443	100.00%	0.00%

Montana State University MSU-Bozeman

Current Unrestricted Expenses Fiscal Year 2008

		Organized F				
Accounts	Level 1 Acct Code	Actual FY 2007	Percent Of Total Expense	Budget FY 2008	Percent Of Total Budget	Percent Change
Personal Services						
Contract Faculty	610FAC	0		410,750	35.85%	0.00%
Contract Administrative	611ADM	0		0	0.00%	0.00%
Classified	611CLS	0		2,239	0.20%	0.00%
Graduate Assistants	611GST	0		782	0.07%	0.00%
Contract Professional	611PRF	0		436,352	38.08%	0.00%
Other Salaries	612OTS	0		210	0.02%	0.00%
Other Compensation	613OTC	0		0	0.00%	0.00%
Total Salaries and Wages		0		850,333	74.22%	0.00%
Employee Benefits	614BEN	0	·	263,054	22.96%	0.00%
Employee Waivers	614BNW	0		0	0.00%	0.00%
Termination Benefits	615TRB	0		0	0.00%	0.00%
Termination Pay	615TRP	0		3,465	0.30%	0.00%
Other Benefits	619OTB	0		0	0.00%	0.00%
Total Benefits		0		266,519	23.26%	0.00%
Vacancy Savings	616VSV	0	· ·	-6,099	-0.53%	0.00%
Total Personal Services		0		1,110,753	96.95%	0.00%
Operating Expenses						
Contracted Services	621SRV	0		0	0.00%	0.00%
Supplies	622SUP	0		20,400	1.78%	0.00%
Communications	623COM	0		0	0.00%	0.00%
Travel	624TRV	0		0	0.00%	0.00%
Rent	625RNT	0		0	0.00%	0.00%
Utilities	626UTL	0		0	0.00%	0.00%
Repairs & Maintenance	627MNT	0		9,600	0.84%	0.00%
Other	628OTH	0		0	0.00%	0.00%
Waivers & Scholarships	628WAV	0		0	0.00%	0.00%
Sponsored Programs Indirect Cost	690IDC	0		0	0.00%	0.00%
Costs of Goods Sold	629CGS	0		0	0.00%	0.00%
Total Operating Expenses Capital and Transfers		0		30,000	2.62%	0.00%
Capital Equipment	631CEQ	0		F 000	0.44%	0.000/
Capital Equipment Capital Land	641CLN	0		5,000	0.44%	0.00% 0.00%
Capital Building	643CBL	0		0	0.00%	0.00%
Capital Other Improvements	645COI	0		0	0.00%	0.00%
Debt Service	650DBT	0		0	0.00%	0.00%
Total Capital		0		5,000	0.44%	0.00%
Mandatory Transfer Out	687MXF	0		0	0.00%	0.00%
NonMandatory Transfer Out	688NXF	0		0	0.00%	0.00%
Intra-Entity Exp-External	689XFR	0		0	0.00%	0.00%
Total Transfers		0		0	0.00%	0.00%
Total Capital and Transfers		0	: :	5,000	0.44%	0.00%
Total Expenses		0		1,145,753	100.00%	0.00%
I Otal Expolices			:======================================	.,,	=======================================	3.5576

Montana State University MSU-Bozeman Current Unrestricted Expenses

Fiscal Year 2008 Public Service

Accounts	Level 1 Acct Code	Actual FY 2007	Percent Of Total Expense	Budget FY 2008	Percent Of Total Budget	Percent Change
Personal Services						
Contract Faculty	610FAC	0		11,017	0.62%	0.00%
Contract Administrative	611ADM	0		0	0.00%	0.00%
Classified	611CLS	0		300,734	16.97%	0.00%
Graduate Assistants	611GST	0		117	0.01%	0.00%
Contract Professional	611PRF	0		477,330	26.93%	0.00%
Other Salaries	612OTS	0		19	0.00%	0.00%
Other Compensation	613OTC	0		0	0.00%	0.00%
Total Salaries and Wages		0		789,217	44.53%	0.00%
Employee Benefits	614BEN	0		274,168	15.47%	0.00%
Employee Waivers	614BNW	0		0	0.00%	0.00%
Termination Benefits	615TRB	0		0	0.00%	0.00%
Termination Pay	615TRP	0		3,501	0.20%	0.00%
Other Benefits	619OTB	0		0	0.00%	0.00%
Total Benefits		0		277,669	15.67%	0.00%
Vacancy Savings	616VSV	0		-36,285	-2.05%	0.00%
Total Personal Services		0		1,030,601	58.15%	0.00%
Operating Expenses						
Contracted Services	621SRV	0		481,108	27.14%	0.00%
Supplies	622SUP	0		4,745	0.27%	0.00%
Communications	623COM	0		2,392	0.13%	0.00%
Travel	624TRV	0		3,260	0.18%	0.00%
Rent	625RNT	0		0	0.00%	0.00%
Utilities	626UTL	0		0	0.00%	0.00%
Repairs & Maintenance	627MNT	0		0	0.00%	0.00%
Other	628OTH	0		50,267	2.84%	0.00%
Waivers & Scholarships	628WAV	0		0	0.00%	0.00%
Sponsored Programs Indirect Cost	690IDC	0		0	0.00%	0.00%
Costs of Goods Sold	629CGS	0		0	0.00%	0.00%
Total Operating Expenses		0		541,772	30.57%	0.00%
Capital and Transfers						
Capital Equipment	631CEQ	0		0	0.00%	0.00%
Capital Land	641CLN	0		0	0.00%	0.00%
Capital Building	643CBL	0		0	0.00%	0.00%
Capital Other Improvements	645COI	0		0	0.00%	0.00%
Debt Service	650DBT	0		200,000	11.28%	0.00%
Total Capital		0		200,000	11.28%	0.00%
Mandatory Transfer Out	687MXF	0		0	0.00%	0.00%
NonMandatory Transfer Out	688NXF	0		0	0.00%	0.00%
Intra-Entity Exp-External	689XFR	0		0	0.00%	0.00%
Total Transfers		0		0	0.00%	0.00%
Total Capital and Transfers		0		200,000	11.28%	0.00%
Total Expenses		0		1,772,373	100.00%	0.00%

Montana State University MSU-Bozeman Current Unrestricted Expenses Fiscal Year 2008

Scholarships & Fellowships

Personal Services	Accounts	Level 1 Acct Code	Actual FY 2007	Percent Of Total Expense	Budget FY 2008	Percent Of Total Budget	Percent Change
Contract Administrative 611ADM 0 0 0.00% Classified 611CLS 0 0 0.00% Graduate Assistants 611GST 0 0.00% Contract Professional 611PRF 0 0 0.00% Other Compensation 613OTC 0 0.00% Total Salaries and Wages 0 0 0.00% Employee Benefits 614BEN 0 0 0.00% Employee Waivers 614BNW 0 2,492,596 23,20% Termination Benefits 615TRB 0 0 0.00% Termination Pay 615TRP 0 0 0.00% Total Benefits 619TB 0 0 0.00% Vacancy Savings 616VSV 0 2,492,596 23,20% Vacancy Savings 616VSV 0 0 0.00% Total Personal Services 621SRV 0 0 0.00% Supplies 622SUP 0 0 0.00%	Personal Services						
Contract Administrative 611ADM 0 0 0.00% Classified 611CLS 0 0 0.00% Graduate Assistants 611GST 0 0.00% Contract Professional 611PRF 0 0 0.00% Other Compensation 613OTC 0 0.00% Total Salaries and Wages 0 0 0.00% Employee Benefits 614BEN 0 0 0.00% Employee Waivers 614BNW 0 2,492,596 23,20% Termination Benefits 615TRB 0 0 0.00% Termination Pay 615TRP 0 0 0.00% Total Benefits 619TB 0 0 0.00% Vacancy Savings 616VSV 0 2,492,596 23,20% Vacancy Savings 616VSV 0 0 0.00% Total Personal Services 621SRV 0 0 0.00% Supplies 622SUP 0 0 0.00%	Contract Faculty	610FAC	0		0	0.00%	0.00%
Classified	•						0.00%
Graduate Assistants 611GST 0 0.00% Contract Professional 611PRF 0 0.00% Other Salaries 612OTS 0 0.00% Other Compensation 613OTC 0 0 0.00% Total Salaries and Wages 0 0 0.00% Employee Benefits 614BEN 0 0 0.00% Employee Waivers 614BEN 0 2.492,596 23.20% Termination Benefits 615TRB 0 0 0.00% Termination Pay 615TRP 0 0 0.00% Other Benefits 619OTB 0 0 0.00% Total Benefits 616VSV 0 2.492,596 23.20% Vacancy Savings 616VSV 0 0 0.00% Total Personal Services 0 2.492,596 23.20% Operating Expenses 0 2.492,596 23.20% Operating Expenses 0 0 0.00% Commanications 623CDM			0		0		0.00%
Other Salaries 612OTS 0 0 0.00% Other Compensation 613OTC 0 0 0.00% Total Salaries and Wages 0 0 0.00% Employee Benefits 614BEN 0 0 0.00% Employee Waivers 614BNW 0 2,492,596 23.20% Termination Benefits 615TRB 0 0 0.00% Termination Pay 615TRB 0 0 0.00% Other Benefits 619OTB 0 0 0.00% Total Benefits 619OTB 0 0 0.00% Vacancy Savings 616VSV 0 0 0.00% Contracted Services 621SRV 0 0 0.00	Graduate Assistants		0		0		0.00%
Other Salaries 612OTS 0 0 0.00% Other Compensation 613OTC 0 0 0.00% Total Salaries and Wages 0 0 0.00% Employee Benefits 614BEN 0 0 0.00% Employee Waivers 614BNW 0 2,492,596 23.20% Termination Benefits 615TRB 0 0 0.00% Termination Pay 615TRB 0 0 0.00% Other Benefits 619OTB 0 0 0.00% Total Benefits 619OTB 0 0 0.00% Vacancy Savings 616VSV 0 0 0.00% Contracted Services 621SRV 0 0 0.00	Contract Professional		0		0		0.00%
Total Salaries and Wages Employee Benefits 614BEN 0 0 0.00%	Other Salaries	612OTS	0		0		0.00%
Employee Benefits 614BEN 0 2,492,596 23.20% Employee Waivers 614BNW 0 2,492,596 23.20% Termination Benefits 615TRB 0 0 0.00% Termination Pay 615TRP 0 0 0.00% Other Benefits 619OTB 0 0 0.00% Total Benefits 0 2,492,596 23.20% Vacancy Savings 616VSV 0 0 0.00% Total Personal Services 0 2,492,596 23.20% Operating Expenses Contracted Services 621SRV 0 0 0.00% Supplies 622SUP 0 0 0.00% 0.00% Communications 623COM 0 0 0.00% 0.00% Travel 624TRV 0 0 0.00% 0.00% Rent 625RNT 0 0 0.00% 0.00% Repairs & Maintenance 627MNT 0 0 0.00% 0.00%	Other Compensation	613OTC	0		0	0.00%	0.00%
Employee Waivers 614BNW 0 2,492,596 23.20% Termination Benefits 615TRB 0 0 0.00% Termination Pay 615TRP 0 0 0.00% Other Benefits 6190TB 0 0 0.00% Total Benefits 0 2,492,596 23.20% Vacancy Savings 616VSV 0 0 0.00% Total Personal Services 0 2,492,596 23.20% Operating Expenses 0 2,492,596 23.20% Contracted Services 621SRV 0 0 0.00% Supplies 622SUP 0 0 0.00% Supplies 622SUP 0 0 0.00% Travel 624TRV 0 0 0.00% Rent 625RNT 0 0 0.00% Repairs & Maintenance 627MNT 0 0 0.00% Other 628OTH 0 0 0.00% Waivers & Scholarships<	Total Salaries and Wages		0		0	0.00%	0.00%
Employee Waivers 614BNW 0 2,492,596 23.20% Termination Benefits 615TRB 0 0 0.00% Termination Pay 615TRP 0 0 0.00% Other Benefits 6190TB 0 0 0.00% Total Benefits 0 2,492,596 23.20% Vacancy Savings 616VSV 0 0 0.00% Total Personal Services 0 2,492,596 23.20% Operating Expenses Contracted Services 621SRV 0 0 0.00% Supplies 622SUP 0 0 0.00% Communications 623COM 0 0 0.00% Communications 623CDM 0 0 0.00% Rent 624TRV 0 0 0.00% Rent 625ENT 0 0 0.00% Repairs & Maintenance 627MNT 0 0 0.00% Other 6280TH <td>Employee Benefits</td> <td>614BEN</td> <td>0</td> <td></td> <td>0</td> <td>0.00%</td> <td>0.00%</td>	Employee Benefits	614BEN	0		0	0.00%	0.00%
Termination Benefits		614BNW	0		2,492,596	23.20%	0.00%
Other Benefits 6190TB 0 2,492,596 23.20% Vacancy Savings 616VSV 0 0 0.00% Total Personal Services 0 2,492,596 23.20% Operating Expenses 0 2,492,596 23.20% Contracted Services 621SRV 0 0 0.00% Supplies 622SUP 0 0 0.00% Communications 623COM 0 0 0.00% Travel 624TRV 0 0 0.00% Rent 625RNT 0 0 0.00% Repairs & Maintenance 627MNT 0 0 0.00% Repairs & Maintenance 627MNT 0 0 0.00% Waivers & Scholarships 628OTH 0 0 0.00% Waivers & Scholarships 628WAV 0 8,250,480 76.80% Sponsored Programs Indirect Cost 690IDC 0 0 0.00% Costs of Goods Sold 629CGS 0 0	Termination Benefits	615TRB	0			0.00%	0.00%
Other Benefits 6190TB 0 2,492,596 23.20% Vacancy Savings 616VSV 0 0 0.00% Total Personal Services 0 2,492,596 23.20% Operating Expenses 0 2,492,596 23.20% Contracted Services 621SRV 0 0 0.00% Supplies 622SUP 0 0 0.00% Communications 623COM 0 0 0.00% Travel 624TRV 0 0 0.00% Rent 625RNT 0 0 0.00% Repairs & Maintenance 627MNT 0 0 0.00% Other 628OTH 0 0 0.00% Waivers & Scholarships 628WAV 0 8,250,480 76.80% Sponsored Programs Indirect Cost 690IDC 0 0 0.00% Costs of Goods Sold 629CGS 0 0 0 0.00% Total Operating Expenses 0 8,250,480	Termination Pay	615TRP	0		0	0.00%	0.00%
Vacancy Savings 616VSV 0 2,492,596 23.20% Operating Expenses Contracted Services 621SRV 0 0 0.00% Supplies 622SUP 0 0 0.00% Communications 623COM 0 0 0.00% Communications 623COM 0 0 0.00% Travel 624TRV 0 0 0.00% Rent 625ENT 0 0 0.00% Utilities 626UTL 0 0 0.00% Repairs & Maintenance 627MNT 0 0 0.00% Other 628OTH 0 0 0.00% Waivers & Scholarships 628WAV 0 8,250,480 76.80% Sponsored Programs Indirect Cost 690IDC 0 0 0.00% Costs of Goods Sold 629CGS 0 0 0.00% Total Operating Expenses 0 8,250,480 76.80% Capital Land 641	•		0		0		0.00%
Total Personal Services	Total Benefits		0		2,492,596	23.20%	0.00%
Contracted Services 621SRV 0	Vacancy Savings	616VSV	0		0	0.00%	0.00%
Contracted Services 621SRV 0 0 0.00% Supplies 622SUP 0 0 0.00% Communications 623COM 0 0 0.00% Travel 624TRV 0 0 0.00% Rent 625RNT 0 0 0.00% Utilities 626UTL 0 0 0.00% Repairs & Maintenance 627MNT 0 0 0.00% Other 628OTH 0 0 0.00% Waivers & Scholarships 628WAV 0 8,250,480 76.80% Sponsored Programs Indirect Cost 690IDC 0 0 0.00% Costs of Goods Sold 629CGS 0 0 0.00% Total Operating Expenses 0 8,250,480 76.80% Capital and Transfers 0 0 0 0.00% Capital Equipment 631CEQ 0 0 0.00% Capital Building 643CBL 0 0 0.00% <td>Total Personal Services</td> <td></td> <td>0</td> <td></td> <td>2,492,596</td> <td>23.20%</td> <td>0.00%</td>	Total Personal Services		0		2,492,596	23.20%	0.00%
Supplies 622SUP 0 0 0.00% Communications 623COM 0 0 0.00% Travel 624TRV 0 0 0.00% Rent 625RNT 0 0 0.00% Utilities 626UTL 0 0 0.00% Repairs & Maintenance 627MNT 0 0 0.00% Other 628OTH 0 0 0.00% Waivers & Scholarships 628WAV 0 8,250,480 76.80% Sponsored Programs Indirect Cost 690IDC 0 0 0.00% Costs of Goods Sold 629CGS 0 0 0.00% Total Operating Expenses 0 8,250,480 76.80% Capital Equipment 631CEQ 0 0 0.00% Capital Equipment 631CEQ 0 0 0.00% Capital Building 643CBL 0 0 0.00% Capital Other Improvements 645COI 0 0	Operating Expenses						
Communications 623COM 0 0 0.00% Travel 624TRV 0 0 0.00% Rent 625RNT 0 0 0.00% Utilities 626UTL 0 0 0.00% Repairs & Maintenance 627MNT 0 0 0.00% Other 628OTH 0 0 0.00% Waivers & Scholarships 628WAV 0 8,250,480 76.80% Sponsored Programs Indirect Cost 690IDC 0 0.00% 0.00% Costs of Goods Sold 629CGS 0 0 0.00% Total Operating Expenses 0 8,250,480 76.80% Capital Equipment Expenses Capital I Equipment 631CEQ 0 0 0.00% Capital Building 643CBL 0 0 0.00% Capital Other Improvements 645COI 0 0 0.00% Debt Service 650DBT 0 0 0.00% Mandatory Tra	Contracted Services	621SRV	0		0	0.00%	0.00%
Communications 623COM 0 0 0.00% Travel 624TRV 0 0 0.00% Rent 625RNT 0 0 0.00% Utilities 626UTL 0 0 0.00% Repairs & Maintenance 627MNT 0 0 0.00% Other 628OTH 0 0 0.00% Waivers & Scholarships 628WAV 0 8,250,480 76.80% Sponsored Programs Indirect Cost 690IDC 0 0 0.00% Costs of Goods Sold 629CGS 0 0 0.00% Total Operating Expenses 0 8,250,480 76.80% Capital Equipment 631CEQ 0 0 0.00% Capital Equipment 631CEQ 0 0 0.00% Capital Building 643CBL 0 0 0.00% Capital Other Improvements 645COI 0 0 0.00% Debt Service 650DBT 0	Supplies	622SUP	0		0	0.00%	0.00%
Rent 625RNT 0 0 0.00% Utilities 626UTL 0 0 0.00% Repairs & Maintenance 627MNT 0 0 0.00% Other 628OTH 0 0 0.00% Waivers & Scholarships 628WAV 0 8,250,480 76.80% Sponsored Programs Indirect Cost 690IDC 0 0 0.00% Costs of Goods Sold 629CGS 0 0 0.00% Total Operating Expenses 0 8,250,480 76.80% Capital And Transfers 0 0 0.00% Capital Equipment 631CEQ 0 0 0.00% Capital Building 641CLN 0 0 0.00% Capital Other Improvements 645COI 0 0 0.00% Debt Service 650DBT 0 0 0.00% Mandatory Transfer Out 687MXF 0 0 0.00% NonMandatory Transfer Out 688NXF 0 0	Communications	623COM	0		0	0.00%	0.00%
Utilities 626UTL 0 0 0.00% Repairs & Maintenance 627MNT 0 0 0.00% Other 628OTH 0 0 0.00% Waivers & Scholarships 628WAV 0 8,250,480 76.80% Sponsored Programs Indirect Cost 690IDC 0 0 0.00% Costs of Goods Sold 629CGS 0 0 0.00% Total Operating Expenses 0 8,250,480 76.80% Capital Equipment 631CEQ 0 0 0.00% Capital Land 641CLN 0 0 0.00% Capital Building 643CBL 0 0 0.00% Capital Other Improvements 645COI 0 0 0.00% Debt Service 650DBT 0 0 0.00% Mandatory Transfer Out 687MXF 0 0 0.00% NonMandatory Transfer Out 688NXF 0 0 0.00%	Travel	624TRV	0		0	0.00%	0.00%
Repairs & Maintenance 627MNT 0 0.00% Other 6280TH 0 0.00% Waivers & Scholarships 628WAV 0 8,250,480 76.80% Sponsored Programs Indirect Cost 690IDC 0 0 0.00% Costs of Goods Sold 629CGS 0 0 0.00% Total Operating Expenses 0 8,250,480 76.80% Capital Equipment 631CEQ 0 0 0.00% Capital Equipment 631CEQ 0 0 0.00% Capital Land 641CLN 0 0 0.00% Capital Building 643CBL 0 0 0.00% Capital Other Improvements 645COI 0 0 0.00% Debt Service 650DBT 0 0 0.00% Total Capital 0 0 0.00% Mandatory Transfer Out 687MXF 0 0 0.00% NonMandatory Transfer Out 688NXF 0	Rent	625RNT	0		0	0.00%	0.00%
Other 628OTH 0 0 0.00% Waivers & Scholarships 628WAV 0 8,250,480 76.80% Sponsored Programs Indirect Cost 690IDC 0 0 0.00% Costs of Goods Sold 629CGS 0 0 0.00% Total Operating Expenses 0 8,250,480 76.80% Capital Expenses Capital Equipment 631CEQ 0 0 0.00% Capital Land 641CLN 0 0 0.00% Capital Building 643CBL 0 0 0.00% Capital Other Improvements 645COI 0 0 0.00% Debt Service 650DBT 0 0 0.00% Total Capital 0 0 0.00% Mandatory Transfer Out 688NXF 0 0 0.00%	Utilities	626UTL	0		0	0.00%	0.00%
Other 628OTH 0 0.00% Waivers & Scholarships 628WAV 0 8,250,480 76.80% Sponsored Programs Indirect Cost 690IDC 0 0 0.00% Costs of Goods Sold 629CGS 0 0 0.00% Total Operating Expenses 0 8,250,480 76.80% Capital and Transfers Capital Equipment 631CEQ 0 0 0.00% Capital Land 641CLN 0 0 0.00% Capital Building 643CBL 0 0 0.00% Capital Other Improvements 645COI 0 0 0.00% Debt Service 650DBT 0 0 0.00% Total Capital 0 0 0.00% Mandatory Transfer Out 688NXF 0 0 0.00%	Repairs & Maintenance	627MNT	0		0	0.00%	0.00%
Sponsored Programs Indirect Cost 690IDC 0 0.00% Costs of Goods Sold 629CGS 0 0 0.00% Total Operating Expenses 0 8,250,480 76.80% Capital Equipment 631CEQ 0 0 0.00% Capital Land 641CLN 0 0 0.00% Capital Building 643CBL 0 0 0.00% Capital Other Improvements 645COI 0 0 0.00% Debt Service 650DBT 0 0 0.00% Total Capital 0 0 0.00% Mandatory Transfer Out 688NXF 0 0 0.00%	Other	628OTH	0		0	0.00%	0.00%
Costs of Goods Sold 629CGS 0 0 0.00% Total Operating Expenses 0 8,250,480 76.80% Capital and Transfers Capital Equipment 631CEQ 0 0 0.00% Capital Land 641CLN 0 0 0.00% Capital Building 643CBL 0 0 0.00% Capital Other Improvements 645COI 0 0 0.00% Debt Service 650DBT 0 0 0.00% Total Capital 0 0 0.00% Mandatory Transfer Out 687MXF 0 0 0.00% NonMandatory Transfer Out 688NXF 0 0 0.00%	Waivers & Scholarships	628WAV	0		8,250,480	76.80%	0.00%
Costs of Goods Sold 629CGS 0 0 0.00% Total Operating Expenses 0 8,250,480 76.80% Capital and Transfers Capital Equipment 631CEQ 0 0 0.00% Capital Land 641CLN 0 0 0.00% Capital Building 643CBL 0 0 0.00% Capital Other Improvements 645COI 0 0 0.00% Debt Service 650DBT 0 0 0.00% Total Capital 0 0 0.00% Mandatory Transfer Out 687MXF 0 0 0.00% NonMandatory Transfer Out 688NXF 0 0 0.00%	Sponsored Programs Indirect Cost	690IDC	0		0	0.00%	0.00%
Capital and Transfers Capital Equipment 631CEQ 0 0 0.00% Capital Land 641CLN 0 0 0.00% Capital Building 643CBL 0 0 0.00% Capital Other Improvements 645COI 0 0 0.00% Debt Service 650DBT 0 0 0.00% Total Capital 0 0 0.00% Mandatory Transfer Out 687MXF 0 0 0.00% NonMandatory Transfer Out 688NXF 0 0 0.00%		629CGS	0		0	0.00%	0.00%
Capital Equipment 631CEQ 0 0 0.00% Capital Land 641CLN 0 0 0.00% Capital Building 643CBL 0 0 0.00% Capital Other Improvements 645COI 0 0 0.00% Debt Service 650DBT 0 0 0.00% Total Capital 0 0 0.00% Mandatory Transfer Out 687MXF 0 0 0.00% NonMandatory Transfer Out 688NXF 0 0 0.00%	Total Operating Expenses		0		8,250,480	76.80%	0.00%
Capital Land 641CLN 0 0 0.00% Capital Building 643CBL 0 0 0.00% Capital Other Improvements 645COI 0 0 0.00% Debt Service 650DBT 0 0 0.00% Total Capital 0 0 0.00% Mandatory Transfer Out 687MXF 0 0 0.00% NonMandatory Transfer Out 688NXF 0 0 0.00%	Capital and Transfers						
Capital Building 643CBL 0 0 0.00% Capital Other Improvements 645COI 0 0 0.00% Debt Service 650DBT 0 0 0.00% Total Capital 0 0 0.00% Mandatory Transfer Out 687MXF 0 0 0.00% NonMandatory Transfer Out 688NXF 0 0 0.00%	Capital Equipment	631CEQ	0		0	0.00%	0.00%
Capital Other Improvements 645COI 0 0 0.00% Debt Service 650DBT 0 0 0.00% Total Capital 0 0 0.00% Mandatory Transfer Out 687MXF 0 0 0.00% NonMandatory Transfer Out 688NXF 0 0 0.00%	Capital Land	641CLN	0		0	0.00%	0.00%
Debt Service 650DBT 0 0.00% Total Capital 0 0 0.00% Mandatory Transfer Out 687MXF 0 0 0.00% NonMandatory Transfer Out 688NXF 0 0 0.00%	Capital Building	643CBL	0		0	0.00%	0.00%
Total Capital 0 0 0.00% Mandatory Transfer Out 687MXF 0 0 0.00% NonMandatory Transfer Out 688NXF 0 0 0.00%	Capital Other Improvements	645COI	0		0	0.00%	0.00%
Mandatory Transfer Out 687MXF 0 0 0.00% NonMandatory Transfer Out 688NXF 0 0 0.00%	Debt Service	650DBT	0		0	0.00%	0.00%
NonMandatory Transfer Out 688NXF 0 0 0.00%	Total Capital		0		0	0.00%	0.00%
·	Mandatory Transfer Out	687MXF	0		0	0.00%	0.00%
Intra-Entity Exp-External 689XFR 0 0.00%	NonMandatory Transfer Out	688NXF	0		0	0.00%	0.00%
	Intra-Entity Exp-External	689XFR	0		0	0.00%	0.00%
Total Transfers 0 0 0.00%	Total Transfers		0		0	0.00%	0.00%
Total Capital and Transfers 0 0 0.00%	Total Capital and Transfers		0		0	0.00%	0.00%
Total Expenses 0 10,743,076 100.00%	Total Expenses		0		10,743,076	100.00%	0.00%

Montana State University MSU-Bozeman

Student Services

Current Unrestricted Expenses Fiscal Year 2008

Accounts	Level 1 Acct Code	Actual FY 2007	Percent Of Total Expense	Budget FY 2008	Percent Of Total Budget	Percent Change
Personal Services			· · · · · ·			
Contract Faculty	610FAC	0		54,724	0.65%	0.00%
Contract Administrative	611ADM	0		288,080	3.43%	0.00%
Classified	611CLS	0		1,869,687	22.23%	0.00%
Graduate Assistants	611GST	0		0	0.00%	0.00%
Contract Professional	611PRF	0		3,341,094	39.72%	0.00%
Other Salaries	612OTS	0		54,739	0.65%	0.00%
Other Compensation	613OTC	0		0	0.00%	0.00%
Total Salaries and Wages		0	· · _	5,608,324	66.68%	0.00%
Employee Benefits	614BEN	0		1,963,757	23.35%	0.00%
Employee Waivers	614BNW	0		0	0.00%	0.00%
Termination Benefits	615TRB	0		45,660	0.54%	0.00%
Termination Pay	615TRP	0		26,565	0.32%	0.00%
Other Benefits	619OTB	0		0	0.00%	0.00%
Total Benefits		0	· ·-	2,035,982	24.21%	0.00%
Vacancy Savings	616VSV	0	·	-269,754	-3.21%	0.00%
Total Personal Services		0		7,374,552	87.68%	0.00%
Operating Expenses	_					
Contracted Services	621SRV	0		622,278	7.40%	0.00%
Supplies	622SUP	0		41,865	0.50%	0.00%
Communications	623COM	0		65,945	0.78%	0.00%
Travel	624TRV	0		66,293	0.79%	0.00%
Rent	625RNT	0		360	0.00%	0.00%
Utilities	626UTL	0		0	0.00%	0.00%
Repairs & Maintenance	627MNT	0		3,300	0.04%	0.00%
Other	628OTH	0		150,494	1.79%	0.00%
Waivers & Scholarships	628WAV	0		85,520	1.02%	0.00%
Sponsored Programs Indirect Cost	690IDC	0		0	0.00%	0.00%
Costs of Goods Sold	629CGS	0		0	0.00%	0.00%
Total Operating Expenses Capital and Transfers		0		1,036,055	12.32%	0.00%
Capital Equipment	631CEQ	0		0	0.00%	0.00%
Capital Land	641CLN	0		0	0.00%	0.00%
Capital Building	643CBL	0		0	0.00%	0.00%
Capital Other Improvements	645COI	0		0	0.00%	0.00%
Debt Service	650DBT	0		0	0.00%	0.00%
Total Capital		0		0	0.00%	0.00%
Mandatory Transfer Out	687MXF	0		0	0.00%	0.00%
NonMandatory Transfer Out	688NXF	0		0	0.00%	0.00%
Intra-Entity Exp-External	689XFR	0		0	0.00%	0.00%
Total Transfers		0		0	0.00%	0.00%
Total Capital and Transfers		0	: =	0	0.00%	0.00%
•		0			100.00%	0.00%
Total Expenses		0	: <u></u> =	8,410,608	100.00%	0.00%

Montana State University MSU-Bozeman Statement of Waivers and Scholarships Fiscal Year 2008

Accounts	Account Code	Actual FY 2007	Percent Of Total Expense	Budget FY 2008	Percent Of Total Budget	Percent Change
Campus Discretionary Waivers						
Undergraduate	_					
Res Tuition Waiver-Undergraduate	62829	0		702,086	6.44%	0.00%
Non-Res Tuition Waiver-Undergrad	62846	0		539,928	4.95%	0.00%
Total Undergraduate		0		1,242,014	11.40%	0.00%
Graduate						
Res Tuition Waiver-Graduate	62820	0		0	0.00%	0.00%
Non-Res Tuition Waiver-Graduate	62820A	0		0	0.00%	0.00%
GTA/GRA Waivers	61422	0		1,806,002	16.57%	0.00%
Total Graduate		0		1,806,002	16.57%	0.00%
Athletic						
Res Tuition Waiver-Athletics	62829A	0		588,113	5.40%	0.00%
Non-Res Tuition Waiver-Athletics	62846A	0		1,694,774	15.55%	0.00%
Total Athletic		0		2,282,887	20.95%	0.00%
Other				_		_
Other Tuition Waivers	62874	0		2,149,201	19.72%	0.00%
Total Other		0		2,149,201	19.72%	0.00%
Total Campus Discretionary Waiver		0		7,480,104	68.64%	0.00%
Board of Regents Designated	_					
Waivers and Scholarships						
American Indian Waiver	62874E	0		658,322	6.04%	0.00%
Faculty & Staff	61408	0		330,992	3.04%	0.00%
Dependent Waiver	61421	0		355,602	3.26%	0.00%
Veteran	62874H	0		87,534	0.80%	0.00%
Peace & Fire Orphans	62874F	0		0	0.00%	0.00%
War Orphans/Prisoners of War	62874J	0		0	0.00%	0.00%
September 11, 2001 Victim	62874S	0		0	0.00%	0.00%
Senior Citizens	62874G	0		20,060	0.18%	0.00%
Custodial Student	62874B	0		0	0.00%	0.00%
Community College Honor	62874A	0		13,677	0.13%	0.00%
MUS High School Honor	62874C	0		1,905,662	17.49%	0.00%
National Merit	62874D	0		45,590	0.42%	0.00%
Total Waivers and Scholarsh	ips	0		3,417,439	31.36%	0.00%
Total Board of Regents Designate	d	0		3,417,439	31.36%	0.00%
Total Expenses		0		10,897,543	100.00%	0.00%
		- 			=	

Montana State University MSU-Bozeman Budget for Auxiliary Funds FY08

Reporting Fund	Beginning Fund Balance	Revenue	Transfers In	Total Revenue	Compensation & Benefits	Operating & Capital	Transfers Out	Total Expenses	Compensated Absences	Ending Fund Balance
Health Services	27,791	4,884,946	0	4,884,946	3,346,295	1,519,316	12,000	4,877,611	259,469	294,594
Other Auxiliary Non Pledged	108,623	4,410,732	219,150	4,629,882	1,813,239	1,905,145	31,000	3,749,384	168,698	1,157,819
Other Auxiliary Pledged	213,773	152,500	0	152,500	0	98,590	0	98,590	0	267,683
Parking	1,953,179	91,130	1,200,000	1,291,130	869,563	429,200	600,000	1,898,763	81,865	1,427,411
Student Housing & Dining	5,610,944	23,771,718	0	23,771,718	10,065,696	12,883,059	0	22,948,755	760,093	7,194,000
Student Union	388,734	1,848,633	35,400	1,884,033	1,199,988	512,117	5,000	1,717,105	120,513	676,175
Totals	8,303,044	35,159,659	1,454,550	36,614,209	17,294,781	17,347,427	648,000	35,290,208	1,390,637	11,017,682

Montana State University MSU-Bozeman Budget for Designated Funds FY08

Reporting Fund	Beginning Fund Balance	Revenue	Transfers In	Total Revenue	Compensation & Benefits	Operating & Capital	Transfers Out	Total Expenses	Compensated Absences	Ending Fund Balance
Associated Students ASMSU	586,451	1,821,044	0	1,821,044	1,060,295	764,034	5,100	1,829,429	95,922	673,988
Athletics	6,087	3,918,010	2,299,813	6,217,823	509,066	5,617,679	88,000	6,214,745	9,835	18,999
Campus Sales & Services	1,253,154	6,826,439	0	6,826,439	3,648,472	2,980,966	241,034	6,870,472	233,390	1,442,512
Continuing Education	263,598	1,236,800	0	1,236,800	518,590	697,712	0	1,216,302	34,983	319,079
Designated Gifts	1,047,774	870,851	500	871,351	68,567	888,540	0	957,107	37,226	999,245
Designated Scholarships	10,677	875,000	0	875,000	0	875,000	0	875,000	0	10,677
F&A Sponsored Programs	10,442,822	17,230,559	123,989	17,354,548	6,144,643	8,035,469	4,888,642	19,068,754	504,873	9,233,489
Fees	532,671	575,890	350,233	926,123	80,648	805,198	0	885,846	4,528	577,476
General Designated	5,365,428	6,883,664	25,000	6,908,664	1,495,867	5,246,982	248,897	6,991,746	3,055,972	8,338,317
Instructional Fees	401,720	1,775,343	0	1,775,343	11,507	1,632,789	37,000	1,681,296	332	496,099
Sales & Services	9,035,761	19,118,408	170,496	19,288,904	4,225,900	15,486,182	371,043	20,083,124	412,827	8,654,367
Totals	28,946,141	61,132,008	2,970,031	64,102,039	17,763,555	43,030,551	5,879,716	66,673,822	4,389,888	30,764,247

Montana State University MSU-Bozeman Budget for Endowment Funds FY08

Reporting Fund	Beginning Fund Balance	Revenue	Transfers In	Total Revenue	Compensation & Benefits	Operating & Capital	Transfers Out	Total Expenses	Compensated Absences	Ending Fund Balance
Endowment - MSU	7,622,168	20,346	0	20,346	0	0	0	0	0	7,642,514
Totals	7,622,168	20,346	0	20,346	0	0	0	0	0	7,642,514

Montana State University MSU-Bozeman Budget for Loan Funds FY08

Reporting Fund	Beginning Fund Balance	Revenue	Transfers In	Total Revenue	Compensation & Benefits	Operating & Capital	Transfers Out	Total Expenses	Compensated Absences	Ending Fund Balance
Federal & State Loans	20,336,577	580,913	0	580,913	0	252,851	0	252,851	0	20,664,639
Institutional Loans	149,405	7,288	0	7,288	0	0	0	0	0	156,693
Totals	20,485,982	588,201	0	588,201	0	252,851	0	252,851	0	20,821,332

Montana State University MSU-Bozeman Budget for Plant Funds FY08

Reporting Fund	Beginning Fund Balance	Revenue	Transfers In	Total Revenue	Compensation & Benefits	Operating & Capital	Transfers Out	Total Expenses	Compensated Absences	Ending Fund Balance
Renewal/Replacement - MSU	13,440,847	575,841	12,447,243	13,023,084	0	7,361,075	3,926,541	11,287,616	0	15,176,315
Retrmt of Indebtedness - MSU	7,673,712	11,622,038	9,992,426	21,614,464	0	8,318,508	10,744,759	19,063,267	0	10,224,909
Unexpended Plant - MSU	18,547,122	7,704,426	6,527,812	14,232,238	0	27,975,352	2,157,273	30,132,625	0	2,646,735
Totals	39,661,680	19,902,305	28,967,481	48,869,786	0	43,654,935	16,828,573	60,483,508	0	28,047,958

Montana State University MSU-Bozeman Budget for Restricted Funds FY08

Reporting Fund	Beginning Fund Balance	Revenue	Transfers In	Total Revenue	Compensation & Benefits	Operating & Capital	Transfers Out	Total Expenses	Compensated Absences	Ending Fund Balance
Financial Aid Programs	168,335	10,345,000	0	10,345,000	0	10,345,000	0	10,345,000	0	168,335
Private Gifts & Scholarships	6,611,893	5,876,142	69,000	5,945,142	616,910	4,548,964	0	5,165,874	49,764	7,440,925
Restricted Sponsored Programs	7,886	90,563,280	0	90,563,280	46,928,436	40,697,040	2,941,104	90,566,581	0	4,585
Totals	6,788,114	106,784,422	69,000	106,853,422	47,545,346	55,591,004	2,941,104	106,077,455	49,764	7,613,845

THE MONTANA UNIVERSITY SYSTEM **COMPARATIVE STATEMENT OF TUITION WAIVERS AND SCHOLARSHIPS**

NAME								CODE	
	ı	Montana State	• University	at Bozeman	(4-Year)			51	04
		Original Op	Plan FY07	Actual	FY07	Budgete	d FY08	Actual Budgete	
Disco	DESCRIPTION retionary	FTE Equivalent	Tuition Revenue Waived	FTE Equivalent	Tuition Revenue Waived	FTE Equivalent	Tuition Revenue Waived	% Change in Utilization	% Change in Tuition Revenue Waived
	esident								
\vdash	Resident Undergrad (6%)	171.00	792.898	77.76	354,685	154.00	702.086	98.0%	97.9%
\vdash	Resident Dual Credit	0.00	7 52,030	0.00	00-7,000	0.00	7 02,000	30.076	31.370
	Resident Athletics	127.00	595,133	107.44	494,506	127.00	588,113	18.2%	18.9%
\vdash	Resident Graduate (4%)	112.00	612,752	127.29	689,023	112.00	612,752	-12.0%	-11.1%
\vdash	SUBTOTAL	410.00	2,000,783	312.50	1,538,214	393.00	1,902,951	25.8%	23.7%
\vdash		410.00	2,000,700	0.2.50	1,000,214	333.00	1,002,001	20.070	20.77
N	lon-Resident (2%)								
Τ̈́	NR Undergraduate	135.42	1,898,725	164.25	2,352,680	169.00	2,534,662	2.9%	7.7%
	NR Athletics	113.46	1,625,166	120.00	1,718,862	113.00	1,694,774	-5.8%	-1.4%
	NR Graduate	75.00	1,142,550	74.56	1,135,945	75.00	1,193,250	0.6%	5.0%
	NR WICHE	0.00	0	0.00	0	0.00	0	0.0,0	
	PhD/MSSE	12.17	185,497	5.47	83,394	0.00	0	-100.0%	-100.0%
	Other	0.00	0	0.00	00,001	0.00	0	100.070	.00.07
	SUBTOTAL	336.05	4,851,938	364.28	5,290,881	357.00	5,422,686	-2.0%	2.5%
		-	1,001,000		2,220,221		-,,		
Mand	latory								
	Montana Indians	129.00	606,075	126.23	577,191	142.00	658,322	12.5%	14.1%
	Veterans	18.22	88,254	13.75	65,537	18.00	87,534	30.9%	33.6%
	Resident Faculty & Staff	64.00	332,252	57.69	300,295	64.00	330,992	10.9%	10.2%
	Resident Employee Dependents	75.00	341,925	57.78	263,534	79.04	355,602	36.8%	34.9%
	War Orphans/Peace Officers	0.00	0	0.00	0	0.00	0		
	Prisoners of War	0.00	0	0.00	0	0.00	0		
	Senior Citizens	4.05	20,180	1.91	9,918	4.00	20,060	109.3%	102.3%
	Custodial Students	0.00	0	0.00	0	0.00	0		- 17.1
	Community Colleges	3.00	13,857	4.84	22,056	3.00	13,677	-38.0%	-38.0%
	High School Honors	308.00	1,422,652	320.47	1,461,681	418.00	1,905,662	30.4%	30.4%
	National Merit	10.00	46,190	3.50	15,964	10.00	45,590	185.7%	185.6%
	Other	0.00	0	0.00	0	0.00	0		
	SUBTOTAL	611.26	2,871,385	586.17	2,716,176	738.04	3,417,439	25.9%	25.8%
Scho	larships		19,200		124,089		154,467		24.5%
Tatal	Tuition Waived	1,357.32	9,743,306	1,262.95	9,669,360	1,488.04	10,897,543	17.8%	12.7%

Tuition Waiver are valued as follows:

AY Tuition and Registration Fees/FTE: Resident Undergraduate Resident Graduate Non-Resident Undergraduate

Non-Resident Graduate

FY07	FY08
4,561.00	4,559.00
5,413.00	5,471.00
14,324.00	14,998.00
15,236.00	15,910.00

Utilization Limitation Resident UG may not exceed 6% of unit's total fall term FTE enrollment for the preceding year

Fall FY06 FTE Enrollment Fall FY07 FTE Enrollment

FTE Equivalent Number of Tuition Waivers Allowed by Board Policy Actual FY07 and Budgeted FY08 FTE Equivalent Waivers

	10,614.80	
•		10,442.00
6%	636.89	626.52
	77.76	154.00

FY08

FY07

Non-Resident UG, Graduate, and Athletic tuition waivers may not exceed 2% of the unit's previous year's FTE enrollment

FY06 FY FTE Enrollment 10,642.00 FY07 FY FTE Enrollment 10,556.00 FTE Equivalent Number of Tuition Waivers Allowed by Board Policy and state statute 2% 212.84 211.12 Actual FY07 and Budgeted FY08 FTE Equivalent Waivers 364.28

Resident Graduate tuition waivers may not exceed 4% of the units total fall term FTE for the preceding year

Fall FY06 FTE Enrollment

Fall FY07 FTE Enrollment

FTE Equivalent Number of Tuition Waivers Allowed by Board Policy Actual FY07 and Budgeted FY08 FTE Equivalent Waivers

	10,614.60	
		10,442.00
4%	424.59	417.68
	127.29	112.00

10 614 90

THE MONTANA UNIVERSITY SYSTEM ALL CURRENT FUNDS FTE EMPLOYEE DATA

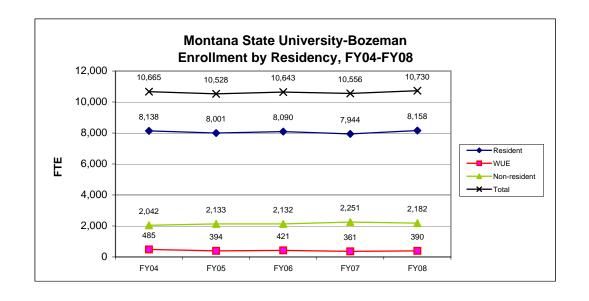
UNIT	Montar	na State University -	Bozeman			5104
		ACTUA FY 2007	L PERCENT	BUDGET FY 2008	PERCENT INCR. (DECR.)	
CURRENT UNRESTR	RICTED FUND:					
Contract Faculty	(AY)	588.03	22.0%	603.34	22.6%	2.6%
Contract Adminis	trative	31.58	1.2%	25.85	1.0%	-18.2%
Contract Profess	ional	191.12	7.2%	217.63	8.2%	13.9%
Classified and Cl	assified Hourly	484.39	18.2%	487.68	18.3%	0.7%
GTA & GRA		84.88	3.2%	97.15	3.6%	14.5%
Part-Time/Other		45.00	1.7%	30.71	1.2%	-31.8%
Overhead Cost D	Distribution	-43.93	-1.6%	-91.35	-3.4%	107.9%
TOTAL		1,381.07	51.8%	1,371.02	51.3%	-0.7%
RESTRICTED:						
Contract Faculty	(AY)	97.98	3.7%	97.15	3.6%	-0.8%
Contract Adminis		0.73	0.0%	0.73	0.0%	0.0%
Contract Profess	ional	319.51	12.0%	315.65	11.8%	-1.2%
Classified and Cl	assified Hourly	74.62	2.8%	68.96	2.6%	-7.6%
GTA & GRA	•	79.17	3.0%	78.88	3.0%	-0.4%
Part-Time/Other		42.44	1.6%	39.45	1.5%	-7.0%
TOTAL		614.45	23.0%	600.82	22.5%	-2.2%
DESIGNATED:						
Contract Faculty	(AY)	18.71	0.7%	16.72	0.6%	-10.6%
Contract Adminis	•	0.46	0.0%	1.39	0.1%	0.0%
Contract Profess	ional	61.87	2.3%	66.84	2.5%	8.0%
Classified and Cl	assified Hourly	151.33	5.7%	162.89	6.1%	7.6%
GTA & GRA	, , , , , , , , , , , , , , , , , , ,	7.46	0.3%	7.34	0.3%	-1.6%
Part-Time/Other		40.40	1.5%	34.71	1.3%	-14.1%
TOTAL		280.23	10.5%	289.89	10.9%	3.4%
AUXILIARY:						
Contract Adminis	trative	0.04	0.0%	1.50	0.1%	3650.0%
Contract Profess		42.73	1.6%	41.73	1.6%	-2.3%
Classified and Cl		234.22	8.8%	221.39	8.3%	-5.5%
Part-Time/Other	<u></u>	89.57	3.4%	112.77	4.2%	25.9%
Overhead Cost D)istribution	25.23	0.9%	30.85	1.2%	22.3%
TOTAL	TOUT DUTION	391.79	14.7%	408.23	15.3%	4.2%
TOTAL FTE:		00 0	1 111 70	100.20	10.076	11270
Contract Faculty	(AY)	704.72	26.4%	717.21	26.9%	1.8%
Contract Adminis		32.81	1.2%	29.47	1.1%	-10.2%
Contract Profess		615.23	23.1%	641.85	24.0%	4.3%
Classified and Cl		944.56	35.4%	940.92	35.2%	-0.4%
GTA & GRA	accined riodily	171.51	6.4%	183.37	6.9%	6.9%
Part-Time/Other		217.41	8.2%	217.63	8.2%	0.1%
Overhead Cost D	Distribution	-18.70	-0.7%	-60.50	-2.3%	223.5%
TOTAL		2,667.54	100.0%	2,669.96	100.0%	0.1%

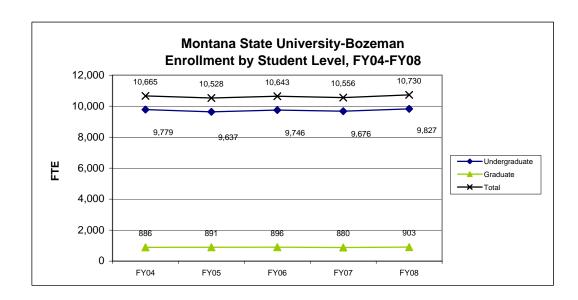
*** COMMENTS ***

Campus: MSU-Bozeman

Reporting Metric - Enrollment

	FY04	FY05	FY06	FY07	FY08
	Actual	Actual	Actual	Actual	Budgeted
Resident	8,138	8,001	8,090	7,944	8,158
WUE	485	394	421	361	390
Non-resident	2,042	2,133	2,132	2,251	2,182
Total	10,665	10,528	10,643	10,556	10,730
Undergraduate	9,779	9,637	9,746	9,676	9,827
Graduate	886	891	896	880	903
Total	10,665	10,528	10,643	10,556	10,730



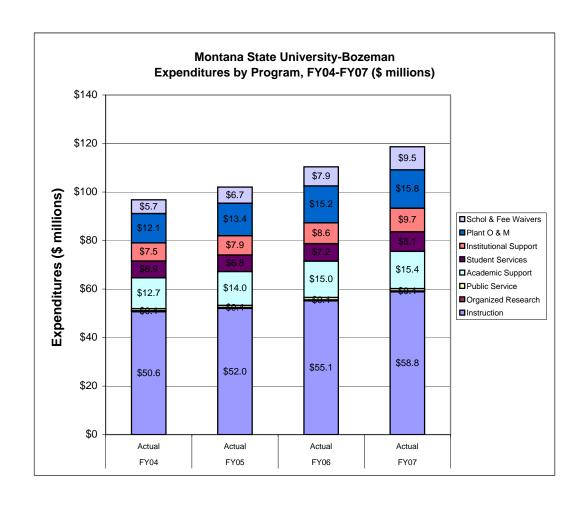


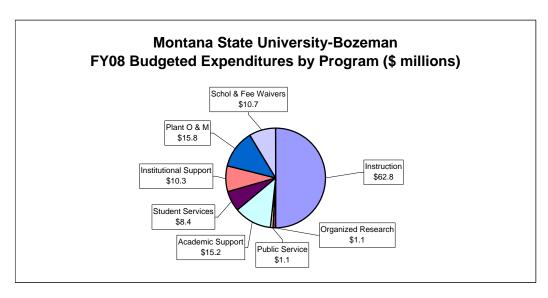
Campus: MSU-Bozeman

Reporting Metric - Expenditures by Program

	FY04	FY05	FY06	FY07	FY08
	Actual	Actual	Actual	Actual	Budgeted
Instruction			•		
\$ Expenditures	\$50,646,099	\$52,019,673	\$55,098,386	\$58,846,258	\$62,824,453
Percent of Total	52.3%	51.0%	49.9%	49.6%	50.0%
Research					
\$ Expenditures	\$414,278	\$396,543	\$447,670	\$371,468	\$1,145,753
Percent of Total	0.4%	0.4%	0.4%	0.3%	0.9%
Public Service					
\$ Expenditures	\$839,734	\$840,008	\$968,189	\$956,645	\$1,053,007
Percent of Total	0.9%	0.8%	0.9%	0.8%	0.8%
Academic Support					
\$ Expenditures	\$12,745,379	\$13,968,687	\$14,987,052	\$15,363,132	\$15,237,332
Percent of Total	13.2%	13.7%	13.6%	12.9%	12.1%
Student Services					
\$ Expenditures	\$6,905,250	\$6,824,202	\$7,209,456	\$8,055,896	\$8,410,608
Percent of Total	7.1%	6.7%	6.5%	6.8%	6.7%
Institutional Support					
\$ Expenditures	\$7,454,809	\$7,949,515	\$8,599,167	\$9,730,692	\$10,348,559
Percent of Total	7.7%	7.8%	7.8%	8.2%	8.2%
Plant O & M					
\$ Expenditures	\$12,106,134	\$13,376,996	\$15,178,179	\$15,799,982	\$15,777,443
Percent of Total	12.5%	13.1%	13.8%	13.3%	12.6%
Scholarship and Fello	wships				
\$ Expenditures	\$5,700,281	\$6,662,035	\$7,880,745	\$9,547,376	\$10,743,076
Percent of Total	5.9%	6.5%	7.1%	8.0%	8.6%
Other					
\$ Expenditures	\$0	\$0	\$0	\$0	\$0
Percent of Total	0.0%	0.0%	0.0%	0.0%	0.0%
Total	•	•	•		
\$ Expenditures	\$96,811,964	\$102,037,659	\$110,368,844	\$118,671,449	\$125,540,230
Percent of Total	100.0%	100.0%	100.0%	100.0%	100.0%

NOTE: Does not include Equipment or Work Force Development One-Time Only Appropriations of \$1,2 Family Practice Residency Appropriation of \$319,366

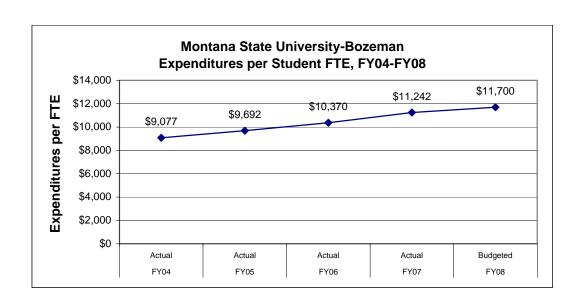




Campus: MSU-Bozeman

Reporting Metric - Expenditures per Student

Expenditures	Expenditures	Expenditures	Expenditures	Expenditures	Expenditures
per FTE					
FY04	FY05	FY06	FY07	FY08	Growth
Actual	Actual	Actual	Actual	Budgeted	Rate
\$9,077	\$9,692	\$10,370	\$11,242	\$11,700	6.6%



Campus: MSU-Bozeman

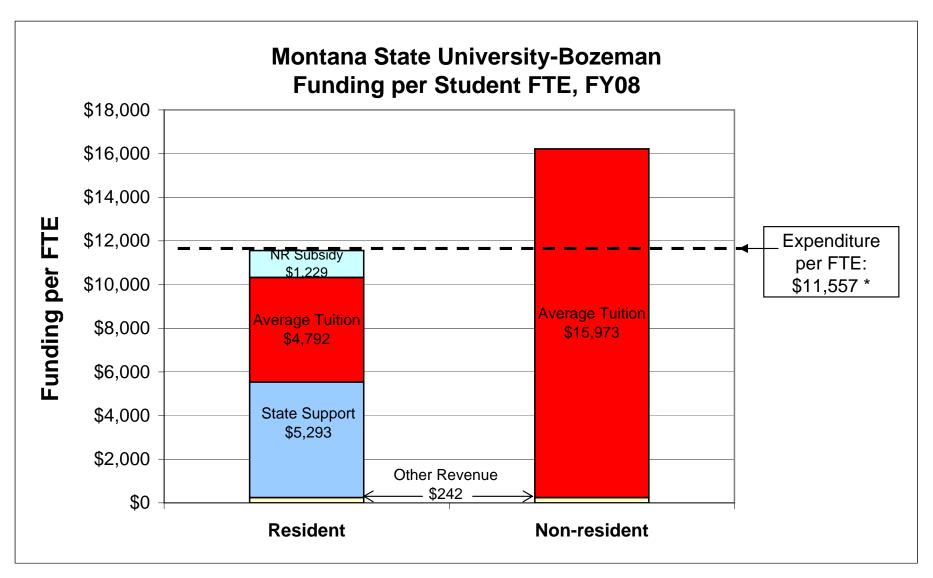
Reporting Metric - Per Student Funding

		Percent of		
	FY08	Expenditure		
Non-Resident Student Funding	Budgeted	per FTE		
Expenditure per FTE*	11,557			
Average Non-resident Tuition per FTE*	15,973	138.2%		
Other Revenue per FTE***	242	2.1%		
Resident Student Funding				
Expenditure per FTE*	11,557			
State Support per FTE**	5,293	45.8%		
Average Resident Tuition per FTE*	4,792	41.5%		
Other Revenue per FTE***	242	2.1%		
Non-Resident Subsidy per FTE	1,229	10.6%		
* First des Desenses Fore and Comes Tuities		·		

^{*} Excludes Program Fees and Super Tuition

** Includes General Fund and Millage

*** Includes Registration Fee, Admission Fee, Investment Earnings,
Other Fees, and Miscellaneous Revenue



^{*} Excludes Program Fees and Super Tuition