# Montana State University MSU-Great Falls COT Current Unrestricted Expenses Fiscal Year 2008

Accounts	Level 1 Acct Code	Actual FY 2007	Percent Of Total Expense	Budget FY 2008	Percent Of Total Budget	Percent Change
Personal Services						
Contract Faculty	610FAC	0		1,957,236	19.17%	0.00%
Contract Administrative	611ADM	0		450,113	4.41%	0.00%
Classified	611CLS	0		1,138,480	11.15%	0.00%
Graduate Assistants	611GST	0		0	0.00%	0.00%
Contract Professional	611PRF	0		2,389,529	23.41%	0.00%
Other Salaries	612OTS	0		2,203	0.02%	0.00%
Other Compensation	613OTC	0		0	0.00%	0.00%
Total Salaries and Wages		0		5,937,561	58.17%	0.00%
Employee Benefits	614BEN	0		2,087,044	20.45%	0.00%
Employee Waivers	614BNW	0		21,000	0.21%	0.00%
Termination Benefits	615TRB	0		0	0.00%	0.00%
Termination Pay	615TRP	0		0	0.00%	0.00%
Other Benefits	619OTB	0		0	0.00%	0.00%
Total Benefits		0		2,108,044	20.65%	0.00%
Vacancy Savings	616VSV	0		-95,902	-0.94%	0.00%
Total Personal Services		0		7,949,703	77.88%	0.00%
Operating Expenses						
Contracted Services	621SRV	0		306,506	3.00%	0.00%
Supplies	622SUP	0		453,836	4.45%	0.00%
Communications	623COM	0		252,286	2.47%	0.00%
Travel	624TRV	0		129,762	1.27%	0.00%
Rent	625RNT	0		13,453	0.13%	0.00%
Utilities	626UTL	0		223,812	2.19%	0.00%
Repairs & Maintenance	627MNT	0		123,163	1.21%	0.00%
Other	628OTH	0		278,702	2.73%	0.00%
Waivers & Scholarships	628WAV	0		180,000	1.76%	0.00%
Sponsored Programs Indirect Cost	690IDC	0		0	0.00%	0.00%
Costs of Goods Sold	629CGS	0		0	0.00%	0.00%
Total Operating Expenses		0		1,961,520	19.22%	0.00%
Capital and Transfers						
Capital Equipment	631CEQ	0		296,777	2.91%	0.00%
Capital Land	641CLN	0		0	0.00%	0.00%
Capital Building	643CBL	0		0	0.00%	0.00%
Capital Other Improvements	645COI	0		0	0.00%	0.00%
Debt Service	650DBT	0		0	0.00%	0.00%
Total Capital		0		296,777	2.91%	0.00%
Mandatory Transfer Out	687MXF	0		0	0.00%	0.00%
NonMandatory Transfer Out	688NXF	0		0	0.00%	0.00%
Intra-Entity Exp-External	689XFR	0		0	0.00%	0.00%
Total Transfers		0		0	0.00%	0.00%
			=	296,777		0.00%
Total Capital and Transfers		0			2.91%	
Total Expenses		0		10,208,000	100.00%	0.00%

Report Run 8/26/2007 1:47:18 PM

Page 1 of 1

Criteria: COAS\_CODE In '1' AND FTYP\_CODE\_L1 = '31' AND ATYP\_CODE\_L1<>'50' AND FUND\_CODE Not Like '\*GP' AND ACTV\_CODE Not Like 'PY\*' AND ACCT\_CODE <> '61905' AND REPT\_CODE= 'EU13' AND FSYR\_CODE IN '08','07' AND FSPD\_CODE = '14'

### Montana State University MSU-Great Falls COT Current Unrestricted Revenues Fiscal Year 2008

Accounts	Level 1 Acct Code	Actual FY 2007	Percent Of Total Expense	Budget FY 2008	Percent Of Total Budget	Percent Change
Tuition and Fees		112007		112000		onungo
Registration Fee	515REG	0		119,000	1.17%	0.00%
Resident Tuition	500RES	0		3,634,006	35.60%	0.00%
Non-resident Tuition	505NON	0		295,000	2.89%	0.00%
WUE Tuition	505WUE	0		4,500	0.04%	0.00%
Other Tuition	507OTH	0		0	0.00%	0.00%
Admissions Fees	515ADM	0		30,300	0.30%	0.00%
Program Tuition & Fees	520PRG	0		0	0.00%	0.00%
Total Tuition and Fees		0		4,082,806	40.00%	0.00%
State Allocations						
Hi-Ed General Fund Revenue	555GEN	0		5,081,776	49.78%	0.00%
Hi-Ed Millage Revenue	555MIL	0		0	0.00%	0.00%
Other OCHE/State Funding	555SPE	0		921,668	9.03%	0.00%
<b>Total State Allocations</b>		0		6,003,444	58.81%	0.00%
Other Revenues						
Investments	540INV	0		15,000	0.15%	0.00%
Federal Appropriations	550FED	0		0	0.00%	0.00%
Financial Aid	562FNA	0		8,000	0.08%	0.00%
Other Student Fees	532OSF	0		24,750	0.24%	0.00%
Federal Grants & Contracts	560FGC	0		800	0.01%	0.00%
Sales & Service	570SAS	0		0	0.00%	0.00%
Other Revenue	580OTH	0		400	0.00%	0.00%
Total Other Revenues		0		48,950	0.48%	0.00%
Transfers						
Mandatory Transfer-In	557MNX	0		0	0.00%	0.00%
Non-Mandatory Transfer-In	557NMX	0		72,800	0.71%	0.00%
Total Transfers		0		72,800	0.71%	0.00%
Total Revenues		0		10,208,000	100.00%	0.00%

## Montana State University MSU-Great Falls COT Current Unrestricted Expenses Fiscal Year 2008 Academic Support

Accounts		FY 2007	Percent Of Total Expense	Budget FY 2008	Percent Of Total Budget	Percent Change
Personal Services	Acct Code	112007		112000		Change
Contract Faculty	610FAC	0		0	0.00%	0.00%
Contract Administrative	611ADM	0		163,829	13.40%	0.00%
Classified	611CLS	0		265,116	21.68%	0.00%
Graduate Assistants	611GST	0		205,110	0.00%	0.00%
Contract Professional	61198F	0		364,755	29.82%	0.00%
Other Salaries	612OTS	0		0	0.00%	0.00%
Other Compensation	613OTC	0		0	0.00%	0.00%
·	013010					
Total Salaries and Wages	614BEN	<b>0</b>		<b>793,700</b> 223,894	<u>64.90%</u> 18.31%	0.00%
Employee Benefits	614BEN 614BNW	-			0.00%	0.00%
Employee Waivers	-	0		0		
Termination Benefits	615TRB	0		0	0.00%	0.00%
Termination Pay	615TRP	0		0	0.00%	0.00%
Other Benefits	619OTB	0		0	0.00%	0.00%
Total Benefits		0		223,894	18.31%	0.00%
Vacancy Savings	616VSV	0		-23,891	-1.95%	0.00%
Total Personal Services		0		993,703	81.25%	0.00%
Operating Expenses	_					
Contracted Services	621SRV	0		39,719	3.25%	0.00%
Supplies	622SUP	0		39,650	3.24%	0.00%
Communications	623COM	0		61,410	5.02%	0.00%
Travel	624TRV	0		17,070	1.40%	0.00%
Rent	625RNT	0		0	0.00%	0.00%
Utilities	626UTL	0		0	0.00%	0.00%
Repairs & Maintenance	627MNT	0		15,438	1.26%	0.00%
Other	628OTH	0		55,995	4.58%	0.00%
Waivers & Scholarships	628WAV	0		0	0.00%	0.00%
Sponsored Programs Indirect Cost	690IDC	0		0	0.00%	0.00%
Costs of Goods Sold	629CGS	0		0	0.00%	0.00%
Total Operating Expenses		0		229,282	18.75%	0.00%
Capital and Transfers						
Capital Equipment	631CEQ	0		0	0.00%	0.00%
Capital Land	641CLN	0		0	0.00%	0.00%
Capital Building	643CBL	0		0	0.00%	0.00%
Capital Other Improvements	645COI	0		0	0.00%	0.00%
Debt Service	650DBT	0		0	0.00%	0.00%
Total Capital		0		0	0.00%	0.00%
Mandatory Transfer Out	687MXF	0		0	0.00%	0.00%
NonMandatory Transfer Out	688NXF	0		0	0.00%	0.00%
Intra-Entity Exp-External	689XFR	0		0	0.00%	0.00%
Total Transfers		0		0	0.00%	0.00%
Total Capital and Transfers		0		0	0.00%	0.00%
		0	· · · · · · · · · · · · · · · · · · ·	1,222,985	100.00%	0.00%

Report Run 8/26/2007 1:03:40 PM

Page 1 of 1

Criteria: COAS\_CODE In '1' AND FTYP\_CODE\_L1 = '31' AND ATYP\_CODE\_L1<>'50' AND FUND\_CODE Not Like '\*GP' AND ACTV\_CODE Not Like 'PY\*' AND ACCT\_CODE <> '61905' AND PROG\_CODE\_L1 = 'F04' and REPT\_CODE= 'EU13' AND FSYR\_CODE IN '08','07' AND FSPD\_CODE = '14'

# Montana State University MSU-Great Falls COT Current Unrestricted Expenses Fiscal Year 2008 Institutional Support

A	Level 1	Actual FY 2007	Percent Of	Budget FY 2008	Percent Of	Percent
Accounts Personal Services	Acct Code	F 1 2007	Total Expense	FT 2008	Total Budget	Change
Contract Faculty	610FAC	0		0	0.00%	0.00%
Contract Administrative	611ADM	0		210,760	14.17%	0.00%
Classified	611CLS	0		207,032	13.91%	0.00%
Graduate Assistants	611GST	0		207,032	0.00%	0.00%
Contract Professional	611PRF	0		577,802	38.83%	0.00%
Other Salaries	612OTS	0		0	0.00%	0.00%
Other Compensation	613OTC	0		0	0.00%	0.00%
·	013010			995,594		0.00%
Total Salaries and Wages Employee Benefits	614BEN	<b>0</b>		251,222	66.91% 16.88%	0.00%
	614BNW	-			0.00%	0.00%
Employee Waivers Termination Benefits	-	0		0		
	615TRB	0		0	0.00%	0.00%
Termination Pay	615TRP	0		0	0.00%	0.00%
Other Benefits	619OTB	0	·	0	0.00%	0.00%
Total Benefits		0		251,222	16.88%	0.00%
Vacancy Savings	616VSV	0		-24,159	-1.62%	0.00%
Total Personal Services		0		1,222,657	82.18%	0.00%
Operating Expenses	-					
Contracted Services	621SRV	0		118,477	7.96%	0.00%
Supplies	622SUP	0		16,657	1.12%	0.00%
Communications	623COM	0		54,175	3.64%	0.00%
Travel	624TRV	0		33,307	2.24%	0.00%
Rent	625RNT	0		900	0.06%	0.00%
Utilities	626UTL	0		0	0.00%	0.00%
Repairs & Maintenance	627MNT	0		2,810	0.19%	0.00%
Other	628OTH	0		38,880	2.61%	0.00%
Waivers & Scholarships	628WAV	0		0	0.00%	0.00%
Sponsored Programs Indirect Cost	690IDC	0		0	0.00%	0.00%
Costs of Goods Sold	629CGS	0		0	0.00%	0.00%
Total Operating Expenses Capital and Transfers		0		265,206	17.82%	0.00%
•	621050	0		0	0.00%	0.000/
Capital Equipment Capital Land	631CEQ	0		0	0.00%	0.00%
•	641CLN 643CBL	0		0		0.00%
Capital Building		0		0	0.00%	0.00%
Capital Other Improvements	645COI	0		0	0.00%	0.00%
Debt Service	650DBT	0		0	0.00%	0.00%
Total Capital		0		0	0.00%	0.00%
Mandatory Transfer Out	687MXF	0		0	0.00%	0.00%
NonMandatory Transfer Out	688NXF	0		0	0.00%	0.00%
Intra-Entity Exp-External	689XFR	0		0	0.00%	0.00%
Total Transfers		0	=	0	0.00%	0.00%
Total Capital and Transfers		0		0	0.00%	0.00%
Total Expenses		0		1,487,863	100.00%	0.00%

Report Run 8/26/2007 1:32:21 PM

Criteria: COAS\_CODE In '1' AND FTYP\_CODE\_L1 = '31' AND ATYP\_CODE\_L1<>'50' AND FUND\_CODE Not Like '\*GP' AND ACTV\_CODE Not Like 'PY\*' AND ACCT\_CODE <br/>'61905' AND PROG\_CODE\_L1 = 'F06' and REPT\_CODE= 'EU13' AND FSYR\_CODE IN '08','07' AND FSPD\_CODE = '14'

Accounts	Level 1 Acct Code	Actual FY 2007	Percent Of Total Expense	Budget FY 2008	Percent Of Total Budget	Percent Change
Personal Services						
Contract Faculty	610FAC	0		1,957,236	36.14%	0.00%
Contract Administrative	611ADM	0		0	0.00%	0.00%
Classified	611CLS	0		217,906	4.02%	0.00%
Graduate Assistants	611GST	0		0	0.00%	0.00%
Contract Professional	611PRF	0		1,190,122	21.97%	0.00%
Other Salaries	612OTS	0		0	0.00%	0.00%
Other Compensation	613OTC	0		0	0.00%	0.00%
Total Salaries and Wages		0		3,365,264	62.14%	0.00%
Employee Benefits	614BEN	0	·· -	1,150,188	21.24%	0.00%
Employee Waivers	614BNW	0		0	0.00%	0.00%
Termination Benefits	615TRB	0		0	0.00%	0.00%
Termination Pay	615TRP	0		0	0.00%	0.00%
Other Benefits	619OTB	0		0	0.00%	0.00%
Total Benefits		0		1,150,188	21.24%	0.00%
Vacancy Savings	616VSV	0		-18,615	-0.34%	0.00%
Total Personal Services		0		4,496,837	83.03%	0.00%
Operating Expenses				,,		
Contracted Services	621SRV	0		63,541	1.17%	0.00%
Supplies	622SUP	0		257,109	4.75%	0.00%
Communications	623COM	0		71,160	1.31%	0.00%
Travel	624TRV	0		62,054	1.15%	0.00%
Rent	625RNT	0		5,913	0.11%	0.00%
Utilities	626UTL	0		0	0.00%	0.00%
Repairs & Maintenance	627MNT	0		55,460	1.02%	0.00%
Other	628OTH	0		132,057	2.44%	0.00%
Waivers & Scholarships	628WAV	0		0	0.00%	0.00%
Sponsored Programs Indirect Cost	690IDC	0		0	0.00%	0.00%
Costs of Goods Sold	629CGS	0		0	0.00%	0.00%
Total Operating Expenses		0	· ·	647,294	11.95%	0.00%
Capital and Transfers		Ū		041,204	11.0070	0.0070
Capital Equipment	631CEQ	0		271,777	5.02%	0.00%
Capital Land	641CLN	0		, 0	0.00%	0.00%
Capital Building	643CBL	0		0	0.00%	0.00%
Capital Other Improvements	645COI	0		0	0.00%	0.00%
Debt Service	650DBT	0		0	0.00%	0.00%
Total Capital		0		271,777	5.02%	0.00%
Mandatory Transfer Out	687MXF	0		0	0.00%	0.00%
NonMandatory Transfer Out	688NXF	0		0	0.00%	0.00%
Intra-Entity Exp-External	689XFR	0		0	0.00%	0.00%
Total Transfers		0		0	0.00%	0.00%
Total Capital and Transfers		0		271,777	5.02%	0.00%
Total Expenses		0		5,415,908	100.00%	0.00%
		0		5,415,900	100.00 /8	0.00

Report Run 8/26/2007 1:12:09 PM

Criteria: COAS\_CODE In '1' AND FTYP\_CODE\_L1 = '31' AND ATYP\_CODE\_L1<>'50' AND FUND\_CODE Not Like '\*GP' AND ACTV\_CODE Not Like 'PY\*' AND ACCT\_CODE <br/>'61905' AND PROG\_CODE\_L1 = 'F01' and REPT\_CODE= 'EU13' AND FSYR\_CODE IN '08','07' AND FSPD\_CODE = '14'

Accounts	Level 1 Acct Code	Actual FY 2007	Percent Of Total Expense	Budget FY 2008	Percent Of Total Budget	Percent Change
Personal Services						
Contract Faculty	610FAC	0		0	0.00%	0.00%
Contract Administrative	611ADM	0		0	0.00%	0.00%
Classified	611CLS	0		207,519	21.09%	0.00%
Graduate Assistants	611GST	0		0	0.00%	0.00%
Contract Professional	611PRF	0		0	0.00%	0.00%
Other Salaries	612OTS	0		0	0.00%	0.00%
Other Compensation	613OTC	0		0	0.00%	0.00%
Total Salaries and Wages		0		207,519	21.09%	0.00%
Employee Benefits	614BEN	0		237,671	24.16%	0.00%
Employee Waivers	614BNW	0		0	0.00%	0.00%
Termination Benefits	615TRB	0		0	0.00%	0.00%
Termination Pay	615TRP	0		0	0.00%	0.00%
Other Benefits	619OTB	0		0	0.00%	0.00%
Total Benefits		0		237,671	24.16%	0.00%
Vacancy Savings	616VSV	0		-7,513	-0.76%	0.00%
Total Personal Services		0		437,677	44.49%	0.00%
Operating Expenses						
Contracted Services	621SRV	0		66,100	6.72%	0.00%
Supplies	622SUP	0		111,000	11.28%	0.00%
Communications	623COM	0		39,230	3.99%	0.00%
Travel	624TRV	0		500	0.05%	0.00%
Rent	625RNT	0		1,000	0.10%	0.00%
Utilities	626UTL	0		223,812	22.75%	0.00%
Repairs & Maintenance	627MNT	0		40,000	4.07%	0.00%
Other	628OTH	0		39,500	4.01%	0.00%
Waivers & Scholarships	628WAV	0		0	0.00%	0.00%
Sponsored Programs Indirect Cost	690IDC	0		0	0.00%	0.00%
Costs of Goods Sold	629CGS	0		0	0.00%	0.00%
Total Operating Expenses		0		521,142	52.97%	0.00%
Capital and Transfers						
Capital Equipment	631CEQ	0		25,000	2.54%	0.00%
Capital Land	641CLN	0		0	0.00%	0.00%
Capital Building	643CBL	0		0	0.00%	0.00%
Capital Other Improvements	645COI	0		0	0.00%	0.00%
Debt Service	650DBT	0		0	0.00%	0.00%
Total Capital		0		25,000	2.54%	0.00%
Mandatory Transfer Out	687MXF	0		0	0.00%	0.00%
NonMandatory Transfer Out	688NXF	0		0	0.00%	0.00%
Intra-Entity Exp-External	689XFR	0		0	0.00%	0.00%
Total Transfers		0		0	0.00%	0.00%
Total Capital and Transfers		0		25,000	2.54%	0.00%
Total Expenses		0		983,819	100.00%	0.00%

Report Run 8/26/2007 1:38:14 PM

Criteria: COAS\_CODE In '1' AND FTYP\_CODE\_L1 = '31' AND ATYP\_CODE\_L1<>'50' AND FUND\_CODE Not Like '\*GP' AND ACTV\_CODE Not Like 'PY\*' AND ACCT\_CODE <br/>'61905' AND PROG\_CODE\_L1 = 'F07' and REPT\_CODE= 'EU13' AND FSYR\_CODE IN '08','07' AND FSPD\_CODE = '14'

#### Montana State University MSU-Great Falls COT Current Unrestricted Expenses Fiscal Year 2008 Public Service

Accounts	Level 1 Acct Code	Actual FY 2007	Percent Of Total Expense	Budget FY 2008	Percent Of Total Budget	Percent Change
Personal Services						
Contract Faculty	610FAC	0		0	0.00%	0.00%
Contract Administrative	611ADM	0		0	0.00%	0.00%
Classified	611CLS	0		24,902	15.39%	0.00%
Graduate Assistants	611GST	0		0	0.00%	0.00%
Contract Professional	611PRF	0		79,093	48.87%	0.00%
Other Salaries	612OTS	0		0	0.00%	0.00%
Other Compensation	613OTC	0		0	0.00%	0.00%
Total Salaries and Wages		0		103,995	64.26%	0.00%
Employee Benefits	614BEN	0		38,774	23.96%	0.00%
Employee Waivers	614BNW	0		0	0.00%	0.00%
Termination Benefits	615TRB	0		0	0.00%	0.00%
Termination Pay	615TRP	0		0	0.00%	0.00%
Other Benefits	619OTB	0		0	0.00%	0.00%
Total Benefits		0		38,774	23.96%	0.00%
Vacancy Savings	616VSV	0		-3,344	-2.07%	0.00%
Total Personal Services		0		139,425	86.15%	0.00%
Operating Expenses						
Contracted Services	621SRV	0		2,800	1.73%	0.00%
Supplies	622SUP	0		3,075	1.90%	0.00%
Communications	623COM	0		1,970	1.22%	0.00%
Travel	624TRV	0		3,385	2.09%	0.00%
Rent	625RNT	0		5,640	3.49%	0.00%
Utilities	626UTL	0		0	0.00%	0.00%
Repairs & Maintenance	627MNT	0		5,015	3.10%	0.00%
Other	628OTH	0		525	0.32%	0.00%
Waivers & Scholarships	628WAV	0		0	0.00%	0.00%
Sponsored Programs Indirect Cost	690IDC	0		0	0.00%	0.00%
Costs of Goods Sold	629CGS	0		0	0.00%	0.00%
Total Operating Expenses		0	· ·	22,410	13.85%	0.00%
Capital and Transfers	_					
Capital Equipment	631CEQ	0		0	0.00%	0.00%
Capital Land	641CLN	0		0	0.00%	0.00%
Capital Building	643CBL	0		0	0.00%	0.00%
Capital Other Improvements	645COI	0		0	0.00%	0.00%
Debt Service	650DBT	0		0	0.00%	0.00%
Total Capital		0		0	0.00%	0.00%
Mandatory Transfer Out	687MXF	0		0	0.00%	0.00%
NonMandatory Transfer Out	688NXF	0		0	0.00%	0.00%
Intra-Entity Exp-External	689XFR	0		0	0.00%	0.00%
Total Transfers		0		0	0.00%	0.00%
Total Capital and Transfers		0		0	0.00%	0.00%

Report Run 8/26/2007 1:19:55 PM

Criteria: COAS\_CODE In '1' AND FTYP\_CODE\_L1 = '31' AND ATYP\_CODE\_L1<>'50' AND FUND\_CODE Not Like '\*GP' AND ACTV\_CODE Not Like 'PY\*' AND ACCT\_CODE <> '61905' AND PROG\_CODE\_L1 = 'F03' and REPT\_CODE= 'EU13' AND FSYR\_CODE IN '08','07' AND FSPD\_CODE ='14'

Accounts	Level 1 Acct Code	Actual FY 2007	Percent Of Total Expense	Budget FY 2008	Percent Of Total Budget	Percent Change
Personal Services						
Contract Faculty	610FAC	0		0	0.00%	0.00%
Contract Administrative	611ADM	0		0	0.00%	0.00%
Classified	611CLS	0		0	0.00%	0.00%
Graduate Assistants	611GST	0		0	0.00%	0.00%
Contract Professional	611PRF	0		0	0.00%	0.00%
Other Salaries	612OTS	0		0	0.00%	0.00%
Other Compensation	613OTC	0		0	0.00%	0.00%
Total Salaries and Wages		0		0	0.00%	0.00%
Employee Benefits	614BEN	0	·	0	0.00%	0.00%
Employee Waivers	614BNW	0		21,000	10.45%	0.00%
Termination Benefits	615TRB	0		0	0.00%	0.00%
Termination Pay	615TRP	0		0	0.00%	0.00%
Other Benefits	619OTB	0		0	0.00%	0.00%
Total Benefits		0		21,000	10.45%	0.00%
Vacancy Savings	616VSV	0		0	0.00%	0.00%
Total Personal Services		0		21,000	10.45%	0.00%
Operating Expenses		-		;;		
Contracted Services	621SRV	0		0	0.00%	0.00%
Supplies	622SUP	0		0	0.00%	0.00%
Communications	623COM	0		0	0.00%	0.00%
Travel	624TRV	0		0	0.00%	0.00%
Rent	625RNT	0		0	0.00%	0.00%
Utilities	626UTL	0		0	0.00%	0.00%
Repairs & Maintenance	627MNT	0		0	0.00%	0.00%
Other	628OTH	0		0	0.00%	0.00%
Waivers & Scholarships	628WAV	0		180,000	89.55%	0.00%
Sponsored Programs Indirect Cost	690IDC	0		0	0.00%	0.00%
Costs of Goods Sold	629CGS	0		0	0.00%	0.00%
Total Operating Expenses		0		180,000	89.55%	0.00%
Capital and Transfers						
Capital Equipment	631CEQ	0		0	0.00%	0.00%
Capital Land	641CLN	0		0	0.00%	0.00%
Capital Building	643CBL	0		0	0.00%	0.00%
Capital Other Improvements	645COI	0		0	0.00%	0.00%
Debt Service	650DBT	0		0	0.00%	0.00%
Total Capital		0	·	0	0.00%	0.00%
Mandatory Transfer Out	687MXF	0		0	0.00%	0.00%
NonMandatory Transfer Out	688NXF	0		0	0.00%	0.00%
Intra-Entity Exp-External	689XFR	0		0	0.00%	0.00%
Total Transfers		0		0	0.00%	0.00%
Total Capital and Transfers		0		0	0.00%	0.00%
Total Expenses		0		201,000	100.00%	0.00%

Report Run 8/26/2007 1:44:01 PM

Criteria: COAS\_CODE In '1' AND FTYP\_CODE\_L1 = '31' AND ATYP\_CODE\_L1<>'50' AND FUND\_CODE Not Like '\*GP' AND ACTV\_CODE Not Like 'PY\*' AND ACCT\_CODE <br/>'61905' AND PROG\_CODE\_L1 = 'F08' and REPT\_CODE= 'EU13' AND FSYR\_CODE IN '08','07' AND FSPD\_CODE = '14'

#### Montana State University MSU-Great Falls COT Current Unrestricted Expenses Fiscal Year 2008 Student Services

Accounts	Level 1 Acct Code	Actual FY 2007	Percent Of Total Expense	Budget FY 2008	Percent Of Total Budget	Percent Change
Personal Services						
Contract Faculty	610FAC	0		0	0.00%	0.00%
Contract Administrative	611ADM	0		75,524	10.28%	0.00%
Classified	611CLS	0		216,005	29.40%	0.00%
Graduate Assistants	611GST	0		0	0.00%	0.00%
Contract Professional	611PRF	0		177,757	24.20%	0.00%
Other Salaries	612OTS	0		2,203	0.30%	0.00%
Other Compensation	613OTC	0		_,0	0.00%	0.00%
Total Salaries and Wages		0		471,489	64.18%	0.00%
Employee Benefits	614BEN	0		185,295	25.22%	0.00%
Employee Waivers	614BNW	0		0	0.00%	0.00%
Termination Benefits	615TRB	0		0	0.00%	0.00%
Termination Pay	615TRP	0		0	0.00%	0.00%
Other Benefits	619OTB	0		0	0.00%	0.00%
Total Benefits		0	·	185,295	25.22%	0.00%
Vacancy Savings	616VSV	0	·	-18,380	-2.50%	0.00%
Total Personal Services		0		638,404	86.91%	0.00%
Operating Expenses		-		,		
Contracted Services	621SRV	0		15,869	2.16%	0.00%
Supplies	622SUP	0		26,345	3.59%	0.00%
Communications	623COM	0		24,341	3.31%	0.00%
Travel	624TRV	0		13,446	1.83%	0.00%
Rent	625RNT	0		0	0.00%	0.00%
Utilities	626UTL	0		0	0.00%	0.00%
Repairs & Maintenance	627MNT	0		4,440	0.60%	0.00%
Other	628OTH	0		11,745	1.60%	0.00%
Waivers & Scholarships	628WAV	0		0	0.00%	0.00%
Sponsored Programs Indirect Cost	690IDC	0		0	0.00%	0.00%
Costs of Goods Sold	629CGS	0		0	0.00%	0.00%
Total Operating Expenses		0		96,186	13.09%	0.00%
Capital and Transfers	_					
Capital Equipment	631CEQ	0		0	0.00%	0.00%
Capital Land	641CLN	0		0	0.00%	0.00%
Capital Building	643CBL	0		0	0.00%	0.00%
Capital Other Improvements	645COI	0		0	0.00%	0.00%
Debt Service	650DBT	0		0	0.00%	0.00%
Total Capital		0		0	0.00%	0.00%
Mandatory Transfer Out	687MXF	0		0	0.00%	0.00%
NonMandatory Transfer Out	688NXF	0		0	0.00%	0.00%
Intra-Entity Exp-External	689XFR	0		0	0.00%	0.00%
Total Transfers		0		0	0.00%	0.00%
Total Capital and Transfers		0		0	0.00%	0.00%

Report Run 8/26/2007 1:25:51 PM

Page 1 of 1

Criteria: COAS\_CODE In '1' AND FTYP\_CODE\_L1 = '31' AND ATYP\_CODE\_L1<>'50' AND FUND\_CODE Not Like '\*GP' AND ACTV\_CODE Not Like 'PY\*' AND ACCT\_CODE <> '61905' AND PROG\_CODE\_L1 = 'F05' and REPT\_CODE= 'EU13' AND FSYR\_CODE IN '08','07' AND FSPD\_CODE ='14'

# Montana State University MSU-Great Falls COT Statement of Waivers and Scholarships Fiscal Year 2008

		FISCAL LEG	ar 2000			
Accounts	Account Code	Actual FY 2007	Percent Of Total Expense	Budget FY 2008	Percent Of Total Budget	Percent Change
Campus Discretionary Waiver						onango
Undergraduate						
Res Tuition Waiver-Undergraduate	62829	0		40,000	19.90%	0.00%
Non-Res Tuition Waiver-Undergrad	d 62846	0		0	0.00%	0.00%
Total Undergraduate		0		40,000	19.90%	0.00%
Graduate						
Res Tuition Waiver-Graduate	62820	0		0	0.00%	0.00%
Non-Res Tuition Waiver-Graduate	62820A	0		0	0.00%	0.00%
GTA/GRA Waivers	61422	0		0	0.00%	0.00%
Total Graduate		0		0	0.00%	0.00%
Athletic						
Res Tuition Waiver-Athletics	62829A	0		0	0.00%	0.00%
Non-Res Tuition Waiver-Athletics	62846A	0	_	0	0.00%	0.00%
Total Athletic		0		0	0.00%	0.00%
Other						
Other Tuition Waivers	62874	0		0	0.00%	0.00%
Total Other		0		0	0.00%	0.00%
Total Campus Discretionary Wai	iver	0		40,000	19.90%	0.00%
<b>Board of Regents Designated</b>						
Waivers and Scholarships						
American Indian Waiver	62874E	0		110,000	54.73%	0.00%
Faculty & Staff	61408	0		16,000	7.96%	0.00%
Dependent Waiver	61421	0		5,000	2.49%	0.00%
Veteran	62874H	0		10,000	4.98%	0.00%
Peace & Fire Orphans	62874F	0		0	0.00%	0.00%
War Orphans/Prisoners of War	62874J	0		0	0.00%	0.00%
September 11, 2001 Victim	62874S	0		0	0.00%	0.00%
Senior Citizens	62874G	0		5,000	2.49%	0.00%
Custodial Student	62874B	0		0	0.00%	0.00%
Community College Honor	62874A	0		0	0.00%	0.00%
MUS High School Honor	62874C	0		12,000	5.97%	0.00%
National Merit	62874D	0		3,000	1.49%	0.00%
Total Waivers and Scholars	ships	0		161,000	80.10%	0.00%
Total Board of Regents Designation	ted	0		161,000	80.10%	0.00%
Total Expenses		0		201,000	100.00%	0.00%
-						

#### Montana State University MSU-Great Falls COT Budget for Auxiliary Funds FY08

Reporting Fund	Beginning Fund Balance	Revenue	Transfers In	Total Revenue	Compensation & Benefits	Operating & Capital	Transfers Out	Total Expenses	Compensated Absences	Ending Fund Balance
Bookstore	540,692	1,368,904	0	1,368,904	76,684	1,119,210	0	1,195,894	0	713,702
Dining/Food Service	4,836	62,503	0	62,503	51,108	10,024	0	61,132	0	6,207
Totals	545,528	1,431,407	0	1,431,407	127,792	1,129,234	0	1,257,026	0	719,909

#### Montana State University MSU-Great Falls COT Budget for Designated Funds FY08

Reporting Fund	Beginning Fund Balance	Revenue	Transfers In	Total Revenue	Compensation & Benefits	Operating & Capital	Transfers Out	Total Expenses	Compensated Absences	Ending Fund Balance
Associated Students-MSU GF	69,639	42,178	0	42,178	10,500	19,500	0	30,000	0	81,817
Campus Sales & Services	266,525	321,692	0	321,692	47,559	185,716	58,880	292,155	0	296,062
Designated Gifts	2,596	816	0	816	0	227	0	227	0	3,185
Designated Scholarships	9,558	199,556	0	199,556	0	199,556	0	199,556	0	9,558
Fees	211,437	81,214	0	81,214	0	59,864	0	59,864	0	232,787
General Designated	328,565	72,260	0	72,260	0	17,740	0	17,740	0	383,085
Instructional Fees	255,701	351,825	0	351,825	314	235,191	2,800	238,305	0	369,221
Totals	1,144,021	1,069,541	0	1,069,541	58,373	717,794	61,680	837,847	0	1,375,715

# Montana State University MSU-Great Falls COT Budget for Endowment Funds FY08

Reporting Fund	Beginning Fund Balance	Revenue	Transfers In	Total Revenue	Compensation & Benefits	Operating & Capital	Transfers Out	Total Expenses	Compensated Absences	Ending Fund Balance
Endowment	11,300	0	0	0	0	0	0	0	0	11,300
Totals	11,300	0	0	0	0	0	0	0	0	11,300

#### Montana State University MSU-Great Falls COT Budget for Plant Funds FY08

Reporting Fund	Beginning Fund Balance	Revenue	Transfers In	Total Revenue	Compensation & Benefits	Operating & Capital	Transfers Out	Total Expenses	Compensated Absences	Ending Fund Balance
Renewal/Replacement-MSU GF	145,926	5,956	58,880	64,836	0	40,000	0	40,000	0	170,762
Retrmnt of Indebtedness-MSU GF	34	0	0	0	0	0	0	0	0	34
Unexpended-MSU GF	1,480,903	487,762	0	487,762	85,000	715,000	0	800,000	0	1,168,665
Totals	1,626,862	493,718	58,880	552,598	85,000	755,000	0	840,000	0	1,339,460

#### Montana State University **MSU-Great Falls COT Budget for Restricted Funds** FY08

Reporting Fund	Beginning Fund Balance	Revenue	Transfers In	Total Revenue	Compensation & Benefits	Operating & Capital	Transfers Out	Total Expenses	Compensated Absences	Ending Fund Balance
Financial Aid Programs	1,975	2,005,256	0	2,005,256	61,903	1,945,328	0	2,007,231	0	0
Other Restricted	57,827	343,257	0	343,257	207,235	167,992	0	375,227	0	25,857
Private Gifts & Scholarships	48,993	96,904	0	96,904	0	99,904	0	99,904	0	45,993
Totals	108,795	2,445,417	0	2,445,417	269,138	2,213,224	0	2,482,362	0	71,850

										CHE 104 (07/06)
		COMPARATIVE S		ITANA UNIVE IT OF TUITIO			CHOLAR	SHIPS		
	NAME									DDE
UNI	т	MS		alls Colleg						130
			Original	Op Plan FY 07	Actua	I FY 07	Budget	ed FY 08		FY 06 to
			FTE Equivale	Tuition Revenue	FTE Equivale	Tuition Revenue	FTE Equivale	Tuition Revenue	in Utilizatio	
Discretiona		CRIPTION	nt	Waived	nt	Waived	nt	Waived	n	Waived
	Resident									
		Resident Undergrad (6%)	0.00		0.00		-			
		Resident Dual Credit	13.75	34,000	19.14	47,319	16.03	40,000	-16.3%	-15.5%
		Resident Athletics	0.00	0100-	0.00	17 010	-	10.005	40.001	1
		SUBTOTAL	13.75	34,000	19.14	47,319	16.03	40,000	-16.3%	-15.5%
	Ion-Resid	lent (2%)								
		NR Undergraduate	0.00		0.00		0.00			
		NR Athletics	0.00		0.00		0.00			
			0.00		0.00		0.00			
<b>├</b> ──		PhD/MSSE Other	0.00		0.00		0.00			
$\vdash$		SUBTOTAL	0.00	0	0.00	0	0.00	0		
				-		-		-		
Mandatory										
		Montana Indians	48.95	121,000	48.43	119,727	44.07	110,000	-9.0%	-8.1%
		Veterans Resident Faculty & Staff	8.09 8.90	20,000 22,000	4.32 5.79	10,683 14,310	4.01 6.41	10,000 16,000	-7.3% 10.7%	-6.4% 11.8%
		Resident Employee Depender	4.05	10,000	1.46	3,606	2.00	5,000	37.3%	38.7%
		War Orphans/Peace Officers	0.00		0.00	5,000	0.00	0,000	5.1070	
		Prisoners of War	0.00		0.00		0.00			
		Senior Citizens	3.24	8,000	2.06	5,092	2.00	5,000	-2.8%	-1.8%
		Custodial Students Community Colleges	0.00		0.00		0.00			
		High School Honors	2.02	5,000	4.32	10,670	4.81	12,000	11.4%	12.5%
		National Merit	0.00	0,000	1.03	2,556	1.20	3,000	16.2%	17.4%
		Other			1.30	3,224			-100.0%	-100.0%
		SUBTOTAL	75.24	186,000	68.72	169,867	64.50	161,000	-6.1%	-5.2%
Scholarship										
Scholarship	5									
Total Tuitio	n Waived		89.00	220,000	87.86	217,186	80.53	201,000	-8.3%	-7.5%
AY Tuition a F			<u>FY07</u> 2,472.00 7,920.00	FY08 2,496.00 8,161.00						
	Resident U Non-Reside	G may not exceed 6% of unit's Fall FY07 FTE Enrollment Fall FY08 FTE Enrollment FTE Equivalent Number of Tu Actual FY07 and Budgeted FY ent UG, Graduate, and Athletic FY07 FY FTE Enrollment FY08 FY FTE Enrollment FTE Equivalent Number of Tu	ition Waiver: /08 FTE Equ e tuition waiv	s Allowed by Boa iivalent Waivers ers may not exce	rd Policy ed 2% of the	6% e unit's previ	FY07 1,071.70 64.30 89.09 ous year's F 1,212.00 24.24	FY08 1,250.00 75.00 86.89 TE enrollme 1,186.40 23.73	•	

CHE 113 (8/94)

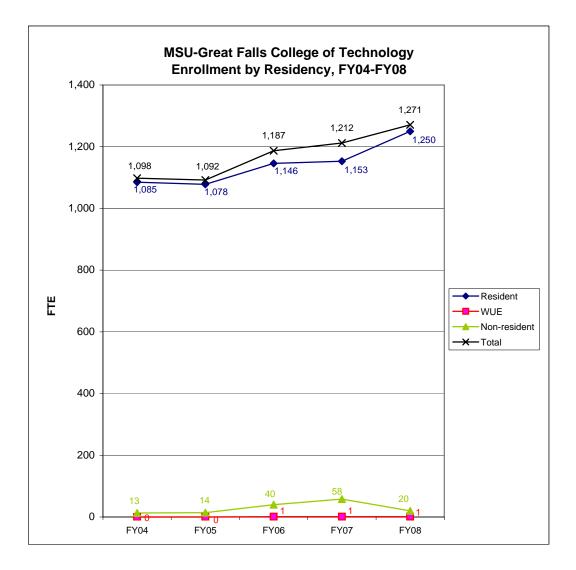
#### ALL FUNDS FTE EMPLOYEE DATA

UNIT	MONTANA STATE UNIVERSITY - GREAT FALLS COT									
	ACTUAL FY 2007	PER- CENT	BUDGETED FY 2008	PER- CENT	INCR. (DECR.)					
CURRENT UNRESTRICTED FUND: 1										
Contract Faculty (AY)	58.00	39.5%	60.00	39.2%	3.49					
Contract Administrative	6.00	4.1%	6.00	3.9%	0.09					
Contract Professional	34.25	23.3%	35.25	23.0%	2.99					
Classified	45.00	30.6%	47.00	30.7%	4.49					
GTA		0.0%		0.0%						
GRA		0.0%		0.0%						
Part-Time and Other	4.00	2.7%	5.00	3.3%	25.09					
TOTAL	147.25	100.2%	153.25	100.1%	4.19					
RESTRICTED:										
Contract Faculty (AY)	0.02	0.1%	0.25	1.8%	1370.69					
Contract Administrative		0.0%		0.0%						
Contract Professional	3.70	30.1%	4.00	29.1%	8.19					
Classified	2.38	19.3%	2.50	18.2%	5.09					
GTA		0.0%		0.0%						
GRA		0.0%		0.0%						
Part-Time and Other	6.21	50.5%	7.00	50.9%	12.79					
TOTAL	12.3	100.0%	13.75	100.0%	11.79					
DESIGNATED:										
Contract Faculty (AY)	1.70	28.1%	2.00	28.6%	17.6%					
Contract Administrative		0.0%		0.0%	100.09					
Contract Professional		0.0%		0.0%						
Classified	1.40	23.2%	2.00	28.6%	42.9%					
GTA		0.0%		0.0%						
GRA		0.0%		0.0%						
Part-Time and Other	2.94	48.7%	3.00	42.9%	2.09					
TOTAL	6.04	100.0%	7.00	100.1%	15.99					
AUXILIARY:										
Contract Faculty (AY)		0.0%	-	0.0%						
Contract Administrative		0.0%		0.0%						
Contract Professional		0.0%		0.0%						
Classified	5.50	94.0%	5.50	91.7%	0.09					
Part-Time and Other	0.35	6.0%	0.50	8.3%	42.99					
TOTAL	5.85	100.0%	6.00	100.0%	2.69					
TOTAL FTE:										
Contract Faculty (AY)	59.72	34.8%	62.25	34.6%	4.29					
Contract Administrative	6.00	3.5%	6.00	3.3%	0.09					
Contract Professional	37.95	22.1%	39.25	21.8%	3.49					
Classified	54.28	31.7%	57.00	31.7%	5.09					
GTA	-	0.0%	-	0.0%						
GRA		0.0%	-	0.0%						
Part-Time and Other	13.50	7.9%	15.50	8.6%	14.89					
TOTAL	171.45	100.0%	180.00	100.0%	5.09					

\*\*\*Comments\*\*\*

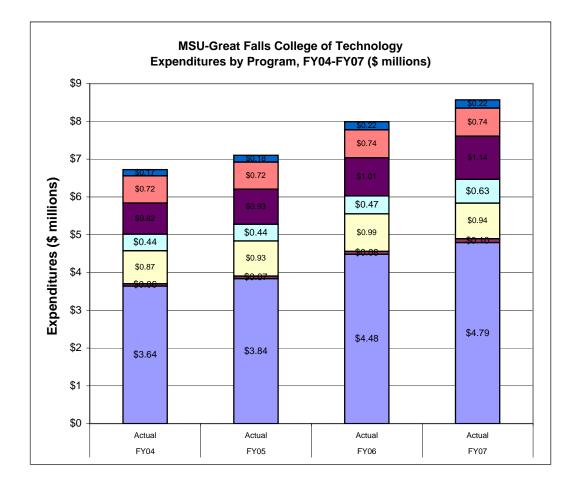
#### Campus: MSU-Great Falls College of Technology Reporting Metric - Enrollment

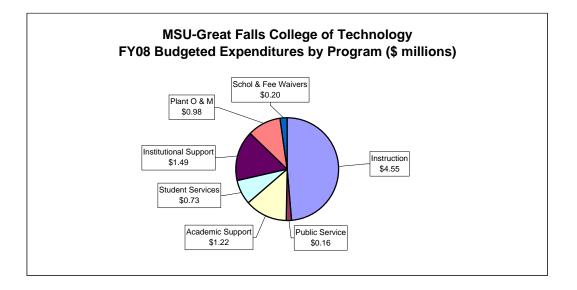
	FY04 Actual	FY05 Actual	FY06 Actual	FY07 Actual	FY08 Budgeted
Resident	1,085	1,078	1,146	1,153	1,250
WUE	0	0	1	1	1
Non-resident	13	14	40	58	20
Total	1,098	1,092	1,187	1,212	1,271
COT	1,098	1,093	1,185	1,212	1,271
Graduate	0	0	0	0	0
Total	1,098	1,093	1,185	1,212	1,271



# Campus: MSU-Great Falls College of Technology Reporting Metric - Expenditures by Program

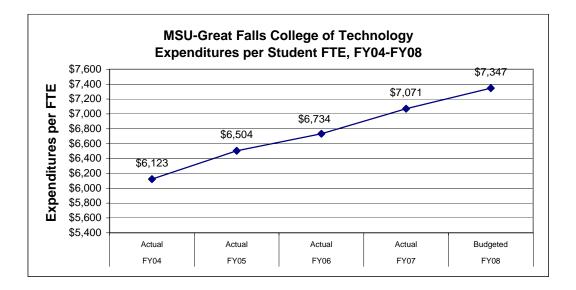
	FY04	FY05	FY06	FY07	FY08
	Actual	Actual	Actual	Actual	Budgeted
Instruction					
\$ Expenditures	\$3,639,796	\$3,836,619	\$4,481,905	\$4,792,848	\$4,545,531
Percent of Total	54.1%	54.0%	56.1%	55.9%	48.7%
Research					
\$ Expenditures	\$0	\$0	\$0	\$0	\$0
Percent of Total	0.0%	0.0%	0.0%	0.0%	0.0%
Public Service					
\$ Expenditures	\$62,830	\$68,634	\$78,413	\$100,252	\$161,835
Percent of Total	0.9%	1.0%	1.0%	1.2%	1.7%
Academic Support					
\$ Expenditures	\$873,208	\$929,649	\$992,696	\$944,041	\$1,222,985
Percent of Total	13.0%	13.1%	12.4%	11.0%	13.1%
Student Services					
\$ Expenditures	\$439,261	\$441,566	\$473,225	\$628,148	\$734,590
Percent of Total	6.5%	6.2%	5.9%	7.3%	7.9%
Institutional Support					
\$ Expenditures	\$822,672	\$928,371	\$1,011,341	\$1,142,793	\$1,487,863
Percent of Total	12.2%	13.1%	12.7%	13.3%	15.9%
Plant O & M					
\$ Expenditures	\$719,826	\$718,252	\$738,897	\$744,432	\$983,819
Percent of Total	10.7%	10.1%	9.2%	8.7%	10.5%
Scholarship and Fello	owships				
\$ Expenditures	\$165,384	\$178,957	\$216,254	\$217,186	\$201,000
Percent of Total	2.5%	2.5%	2.7%	2.5%	2.2%
Other					
\$ Expenditures	\$0	\$0	\$0	\$0	\$0
Percent of Total	0.0%	0.0%	0.0%	0.0%	0.0%
Total					
\$ Expenditures	\$6,722,977	\$7,102,048	\$7,992,731	\$8,569,700	\$9,337,623
Percent of Total	100.0%	100.0%	100.0%	100.0%	100.0%





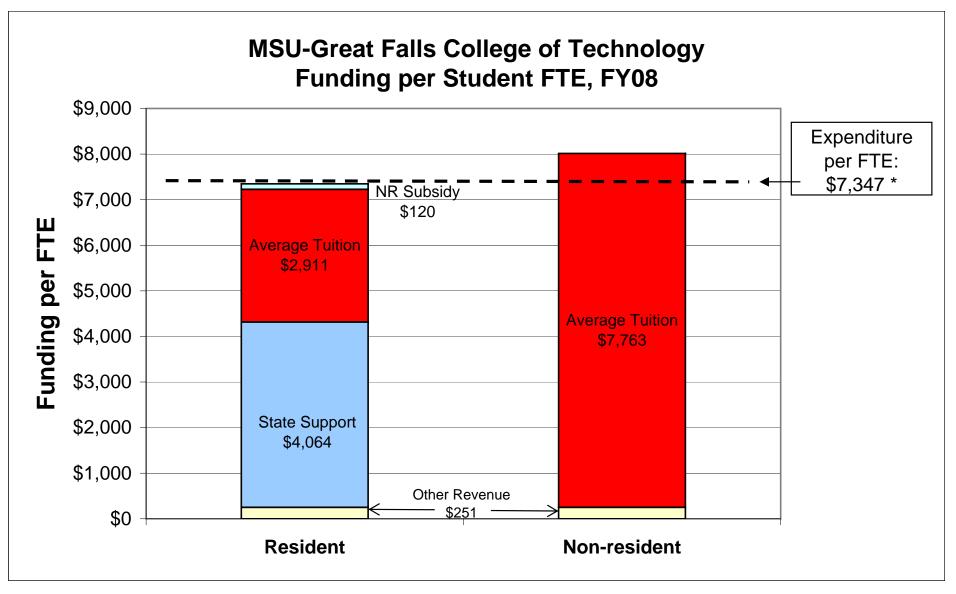
# Campus: MSU-Great Falls College of Technology Reporting Metric - Expenditures per Student FTE

| Expenditures per |
|------------------|------------------|------------------|------------------|------------------|------------------|
| FTE              | FTE              | FTE              | FTE              | FTE              | FTE              |
| FY04             | FY05             | FY06             | FY07             | FY08             | Growth           |
| Actual           | Actual           | Actual           | Actual           | Budgeted         | Rate             |
| \$6,123          | \$6,504          | \$6,734          | \$7,071          | \$7,347          | 4.7%             |



#### Campus: MSU-Great Falls College of Technology Reporting Metric - Per Student Funding

		Percent of Expenditure						
Non-Resident Student Funding	FY08 Budgeted	per FTE						
Expenditure per FTE*	7,347							
Average Non-resident Tuition per FTE*	7,763	105.7%						
Other Revenue per FTE***	251	3.4%						
Resident Student Funding								
Expenditure per FTE*	7,347							
State Support per FTE**	4,064	55.3%						
Average Resident Tuition per FTE*	2,911	39.6%						
Other Revenue per FTE***	251	3.4%						
Non-Resident Subsidy per FTE	120	1.6%						
* Excludes Program Fees and Super Tuition	1							
** Includes General Fund and Millage	** Includes General Fund and Millage							
*** Includes Registration Fee, Admission Fee	, Investment Ea	arnings,						
Other Fees, and Miscellaneous Revenue								



\* Excludes Program Fees and Super Tuition