## Montana State University MSU-Northern Current Unrestricted Expenses Fiscal Year 2008

Accounts	Level 1 Acct Code	Actual FY 2007	Percent Of Total Expense	Budget FY 2008	Percent Of Total Budget	Percent Change
Personal Services						
Contract Faculty	610FAC	0		4,224,205	29.60%	0.00%
Contract Administrative	611ADM	0		631,125	4.42%	0.00%
Classified	611CLS	0		1,460,258	10.23%	0.00%
Graduate Assistants	611GST	0		0	0.00%	0.00%
Contract Professional	611PRF	0		1,182,224	8.28%	0.00%
Other Salaries	612OTS	0		183,150	1.28%	0.00%
Other Compensation	613OTC	0		0	0.00%	0.00%
Total Salaries and Wages		0		7,680,962	53.83%	0.00%
Employee Benefits	614BEN	0		2,434,227	17.06%	0.00%
Employee Waivers	614BNW	0		56,000	0.39%	0.00%
Termination Benefits	615TRB	0		0	0.00%	0.00%
Termination Pay	615TRP	0		108,000	0.76%	0.00%
Other Benefits	619OTB	0		0	0.00%	0.00%
Total Benefits		0	. ———	2,598,227	18.21%	0.00%
Vacancy Savings	616VSV	0		-163,886	-1.15%	0.00%
Total Personal Services		0	·	10,115,303	70.88%	0.00%
Operating Expenses						
Contracted Services	621SRV	0		326,750	2.29%	0.00%
Supplies	622SUP	0		471,200	3.30%	0.00%
Communications	623COM	0		129,183	0.91%	0.00%
Travel	624TRV	0		252,050	1.77%	0.00%
Rent	625RNT	0		18,000	0.13%	0.00%
Utilities	626UTL	0		640,000	4.48%	0.00%
Repairs & Maintenance	627MNT	0		168,900	1.18%	0.00%
Other	628OTH	0		265,975	1.86%	0.00%
Waivers & Scholarships	628WAV	0		1,074,131	7.53%	0.00%
Sponsored Programs Indirect Cost	690IDC	0		0	0.00%	0.00%
Costs of Goods Sold	629CGS	0		0	0.00%	0.00%
<b>Total Operating Expenses</b>		0		3,346,189	23.45%	0.00%
Capital and Transfers	_					
Capital Equipment	631CEQ	0		808,528	5.67%	0.00%
Capital Land	641CLN	0		0	0.00%	0.00%
Capital Building	643CBL	0		0	0.00%	0.00%
Capital Other Improvements	645COI	0		0	0.00%	0.00%
Debt Service	650DBT	0		0	0.00%	0.00%
Total Capital		0		808,528	5.67%	0.00%
Mandatory Transfer Out	687MXF	0		0	0.00%	0.00%
NonMandatory Transfer Out	688NXF	0		0	0.00%	0.00%
Intra-Entity Exp-External	689XFR	0		0	0.00%	0.00%
Total Transfers		0		0	0.00%	0.00%
<b>Total Capital and Transfers</b>		0		808,528	5.67%	0.00%
Total Expenses		0		14,270,020	100.00%	0.00%
		=======================================	:======================================		=======================================	

## Montana State University MSU-Northern Current Unrestricted Revenues Fiscal Year 2008

Accounts	Level 1 Acct Code	Actual FY 2007	Percent Of Total Expense	Budget FY 2008	Percent Of Total Budget	Percent Change
Tuition and Fees		1 1 2007	Total Exponde	1 1 2000	Total Baagot	Orlango
Registration Fee	515REG	0		96,293	0.66%	0.00%
Resident Tuition	500RES	0		4,249,724	29.09%	0.00%
Non-resident Tuition	505NON	0		393,301	2.69%	0.00%
WUE Tuition	505WUE	0		405,736	2.78%	0.00%
Other Tuition	507OTH	0		0	0.00%	0.00%
Admissions Fees	515ADM	0		19,000	0.13%	0.00%
Program Tuition & Fees	520PRG	0		47,500	0.33%	0.00%
<b>Total Tuition and Fees</b>		0		5,211,554	35.68%	0.00%
State Allocations						
Hi-Ed General Fund Revenue	555GEN	0		7,259,506	49.70%	0.00%
Hi-Ed Millage Revenue	555MIL	0		853,266	5.84%	0.00%
Other OCHE/State Funding	555SPE	0		1,022,508	7.00%	0.00%
<b>Total State Allocations</b>		0		9,135,280	62.54%	0.00%
Other Revenues						
Investments	540INV	0		10,000	0.07%	0.00%
Federal Appropriations	550FED	0		0	0.00%	0.00%
Financial Aid	562FNA	0		34,000	0.23%	0.00%
Other Student Fees	532OSF	0		36,500	0.25%	0.00%
Continuing Education	535CED	0		175,000	1.20%	0.00%
Other Revenue	580OTH	0		5,000	0.03%	0.00%
<b>Total Other Revenues</b>		0		260,500	1.78%	0.00%
Transfers						
Mandatory Transfer-In	557MNX	0		0	0.00%	0.00%
Non-Mandatory Transfer-In	557NMX	0		0	0.00%	0.00%
Total Transfers		0		0	0.00%	0.00%
Total Revenues		0		14,607,334	100.00%	0.00%

### Montana State University MSU-Northern Current Unrestricted Expenses

#### Fiscal Year 2008 Academic Support

Accounts	Level 1 Acct Code	Actual FY 2007	Percent Of Total Expense	Budget FY 2008	Percent Of Total Budget	Percent Change
Personal Services						
Contract Faculty	610FAC	0		0	0.00%	0.00%
Contract Administrative	611ADM	0		382,482	24.88%	0.00%
Classified	611CLS	0		435,442	28.33%	0.00%
Graduate Assistants	611GST	0		0	0.00%	0.00%
Contract Professional	611PRF	0		233,261	15.18%	0.00%
Other Salaries	612OTS	0		21,100	1.37%	0.00%
Other Compensation	613OTC	0		0	0.00%	0.00%
Total Salaries and Wages		0	· <del></del> -	1,072,285	69.76%	0.00%
Employee Benefits	614BEN	0	<del></del>	351,594	22.87%	0.00%
Employee Waivers	614BNW	0		0	0.00%	0.00%
Termination Benefits	615TRB	0		0	0.00%	0.00%
Termination Pay	615TRP	0		15,000	0.98%	0.00%
Other Benefits	619OTB	0		0	0.00%	0.00%
Total Benefits		0		366,594	23.85%	0.00%
Vacancy Savings	616VSV	0		-44,305	-2.88%	0.00%
Total Personal Services		0		1,394,574	90.73%	0.00%
Operating Expenses						
Contracted Services	621SRV	0		8,500	0.55%	0.00%
Supplies	622SUP	0		47,000	3.06%	0.00%
Communications	623COM	0		2,550	0.17%	0.00%
Travel	624TRV	0		30,250	1.97%	0.00%
Rent	625RNT	0		0	0.00%	0.00%
Utilities	626UTL	0		0	0.00%	0.00%
Repairs & Maintenance	627MNT	0		1,000	0.07%	0.00%
Other	628OTH	0		8,700	0.57%	0.00%
Waivers & Scholarships	628WAV	0		0	0.00%	0.00%
Sponsored Programs Indirect Cost	690IDC	0		0	0.00%	0.00%
Costs of Goods Sold	629CGS	0		0	0.00%	0.00%
<b>Total Operating Expenses</b>		0		98,000	6.38%	0.00%
Capital and Transfers	_					
Capital Equipment	631CEQ	0		44,500	2.90%	0.00%
Capital Land	641CLN	0		0	0.00%	0.00%
Capital Building	643CBL	0		0	0.00%	0.00%
Capital Other Improvements	645COI	0		0	0.00%	0.00%
Debt Service	650DBT	0		0	0.00%	0.00%
Total Capital		0		44,500	2.90%	0.00%
Mandatory Transfer Out	687MXF	0		0	0.00%	0.00%
NonMandatory Transfer Out	688NXF	0		0	0.00%	0.00%
Intra-Entity Exp-External	689XFR	0	. <del></del> .	0	0.00%	0.00%
Total Transfers		0	: =====================================	0	0.00%	0.00%
<b>Total Capital and Transfers</b>		0		44,500	2.90%	0.00%
Total Expenses		0	. <u></u>	1,537,074	100.00%	0.00%

### Montana State University MSU-Northern Current Unrestricted Expenses

#### Fiscal Year 2008 Institutional Support

	Level 1	Actual	Percent Of	Budget	Percent Of	Percent
Accounts	Acct Code	FY 2007	Total Expense	FY 2008	Total Budget	Change
Personal Services	_					
Contract Faculty	610FAC	0		0	0.00%	0.00%
Contract Administrative	611ADM	0		190,306	16.46%	0.00%
Classified	611CLS	0		217,771	18.84%	0.00%
Graduate Assistants	611GST	0		0	0.00%	0.00%
Contract Professional	611PRF	0		230,861	19.97%	0.00%
Other Salaries	612OTS	0		4,900	0.42%	0.00%
Other Compensation	613OTC	0		0	0.00%	0.00%
Total Salaries and Wages		0	-	643,838	55.70%	0.00%
Employee Benefits	614BEN	0		204,173	17.66%	0.00%
Employee Waivers	614BNW	0		0	0.00%	0.00%
Termination Benefits	615TRB	0		0	0.00%	0.00%
Termination Pay	615TRP	0		5,000	0.43%	0.00%
Other Benefits	619OTB	0		0	0.00%	0.00%
Total Benefits		0		209,173	18.10%	0.00%
Vacancy Savings	616VSV	0	· <del></del> -	-36,933	-3.20%	0.00%
<b>Total Personal Services</b>		0		816,078	70.60%	0.00%
Operating Expenses	=					
Contracted Services	621SRV	0		73,250	6.34%	0.00%
Supplies	622SUP	0		84,000	7.27%	0.00%
Communications	623COM	0		35,250	3.05%	0.00%
Travel	624TRV	0		20,300	1.76%	0.00%
Rent	625RNT	0		0	0.00%	0.00%
Utilities	626UTL	0		0	0.00%	0.00%
Repairs & Maintenance	627MNT	0		1,000	0.09%	0.00%
Other	628OTH	0		126,000	10.90%	0.00%
Waivers & Scholarships	628WAV	0		0	0.00%	0.00%
Sponsored Programs Indirect Cost	690IDC	0		0	0.00%	0.00%
Costs of Goods Sold	629CGS	0		0	0.00%	0.00%
<b>Total Operating Expenses</b>		0		339,800	29.40%	0.00%
Capital and Transfers	_					
Capital Equipment	631CEQ	0		0	0.00%	0.00%
Capital Land	641CLN	0		0	0.00%	0.00%
Capital Building	643CBL	0		0	0.00%	0.00%
Capital Other Improvements	645COI	0		0	0.00%	0.00%
Debt Service	650DBT	0		0	0.00%	0.00%
Total Capital		0		0	0.00%	0.00%
Mandatory Transfer Out	687MXF	0		0	0.00%	0.00%
NonMandatory Transfer Out	688NXF	0		0	0.00%	0.00%
Intra-Entity Exp-External	689XFR	0		0	0.00%	0.00%
Total Transfers		0		0	0.00%	0.00%
<b>Total Capital and Transfers</b>		0		0	0.00%	0.00%
Total Expenses		0		1,155,878	100.00%	0.00%

# Montana State University MSU-Northern Current Unrestricted Expenses Fiscal Year 2008 Instruction

Contract Administrative			instruc	tion			
Contract Faculty	Accounts						
Contract Administrative	Personal Services						
Contract Administrative	Contract Faculty	610FAC	0		4,224,205	60.38%	0.00%
Graduate Assistants	•		0			0.00%	0.00%
Contract Professional	Classified	611CLS	0		17,135	0.24%	0.00%
Other Salaries         612OTS (13OTC)         0         16,050 (0.23% (0.00% (	Graduate Assistants	611GST	0		0	0.00%	0.00%
Other Compensation         6130TC         0         4.331,249         61.91%         0.00%           Total Salaries and Wages         614BEN         0         1,313,730         18.78%         0.00%           Employee Benefits         614BEN         0         1,313,730         18.78%         0.00%           Employee Waivers         614BNW         0         0         0.00%         0.00%           Termination Benefits         615TRB         0         0         0.00%         0.00%           Termination Pay         615TRP         0         70,000         1.00%         0.00%           Other Benefits         6190TB         0         0         0.00%         0.00%           Vacancy Savings         616VSV         0         0         0.00%         0.00%           Vacancy Savings         616VSV         0         0         0.00%         0.00%           Total Personal Services         616VSV         0         191,000         2.73%         0.00%           Operating Expenses         621SRV         0         191,000         2.73%         0.00%           Contracted Services         621SRV         0         191,000         2.73%         0.00%           Contracted Services	Contract Professional	611PRF	0		73,858	1.06%	0.00%
Total Salaries and Wages	Other Salaries	612OTS	0		16,050	0.23%	0.00%
Employee Benefits	Other Compensation	613OTC	0		0	0.00%	0.00%
Employee Waivers	Total Salaries and Wages		0		4,331,249	61.91%	0.00%
Termination Benefits	Employee Benefits	614BEN	0	· <del></del> · _	1,313,730	18.78%	0.00%
Termination Pay Other Benefits         6190TB         0         70,000         1.00% 0.00% 0.00% 0.00%           Total Benefits         0         1,383,730         19,78% 0.00% 0.00% 0.00% 0.00%           Vacancy Savings         616VSV         0         0         0.00% 0.00% 0.00% 0.00%           Total Personal Services         0         5,714,979         81.68% 0.00% 0.00% 0.00%           Contracted Services         621SRV         0         191,000         2.73% 0.00% 0.00% 0.00% 0.00%           Supplies         622SUP         0         191,000         2.73% 0.00%	Employee Waivers	614BNW	0		0	0.00%	0.00%
Other Benefits         6190TB         0         0.00%         0.00%           Total Benefits         0         1,383,730         19.78%         0.00%           Vacancy Savings         616VSV         0         0         0.00%         0.00%           Cobrating Expenses         0         5,714,979         81.68%         0.00%           Contracted Services         621SRV         0         191,000         2.73%         0.00%           Supplies         622SUP         0         175,300         2.51%         0.00%           Communications         623COM         0         29,483         0.42%         0.00%           Communications         623COM         0         29,483         0.42%         0.00%           Communications         623COM         0         29,483         0.42%         0.00%           Travel         624TRV         0         56,200         0.80%         0.00%           Rent         625RNT         0         18,000         0.26%         0.00%           Rent         625RNT         0         16,000         0.23%         0.00%           Other         628DTH         0         16,000         0.23%         0.00%	Termination Benefits	615TRB	0		0	0.00%	0.00%
Total Benefits         0         1,383,730         19.78%         0.00%           Vacancy Savings         616VSV         0         0         0.00%         0.00%           Total Personal Services         0         5,714,979         81.68%         0.00%           Operating Expenses         0         191,000         2.73%         0.00%           Supplies         622SUP         0         191,000         2.51%         0.00%           Supplies         622SUP         0         175,300         2.51%         0.00%           Communications         623COM         0         29,483         0.42%         0.00%           Communications         623CMT         0         56,200         0.80%         0.00%           Rent         625RNT         0         18,000         0.26%         0.00%           Utilities         628UTL         0         0         0.00%         0.00%           Repairs & Maintenance         627MNT         0         16,000         0.23%         0.00           Utilities         628UTL         0         31,575         0.45%         0.00           Waivers & Scholarships         628WAV         0         0         0.00%         0.00	Termination Pay	615TRP	0		70,000	1.00%	0.00%
Vacancy Savings         616VSV         0         0         0.00%         0.00%           Total Personal Services         0         5,714,979         81.68%         0.00%           Operating Expenses           Contracted Services         621SRV         0         191,000         2.73%         0.00%           Supplies         622SUP         0         175,300         2.51%         0.00%           Communications         623COM         0         29,483         0.42%         0.00%           Travel         624TRV         0         56,200         0.80%         0.00%           Rent         625RNT         0         18,000         0.26%         0.00%           Repairs & Maintenance         627MNT         0         16,000         0.23%         0.00%           Other         628OTH         0         31,575         0.45%         0.00%           Waivers & Scholarships         628WAV         0         0         0.00%         0.00%           Sponsored Programs Indirect Cost         690IDC         0         0         0.00%         0.00%           Costs of Goods Sold         629CGS         0         0         0         0.00%         0.00% </td <td>Other Benefits</td> <td>619OTB</td> <td>0</td> <td></td> <td>0</td> <td>0.00%</td> <td>0.00%</td>	Other Benefits	619OTB	0		0	0.00%	0.00%
Total Personal Services   O   5,714,979   81.68%   0.00%	Total Benefits		0		1,383,730	19.78%	0.00%
Contracted Services   621SRV   0   191,000   2.73%   0.00%   Supplies   622SUP   0   175,300   2.51%   0.00%   Communications   623COM   0   29,483   0.42%   0.00%   Communications   623COM   0   29,483   0.42%   0.00%   Communications   624TRV   0   56,200   0.80%   0.00%   Rent   625RNT   0   18,000   0.26%   0.00%   Communications   626UTL   0   0   0.00%   0.00%   Communications   628UTH   0   31,575   0.45%   0.00%   Communications   628UTH   0   31,575   0.45%   0.00%   Communications   628UTH   0   31,575   0.45%   0.00%   Communications   628UTH   0   0   0.00%   0.00%   Communications   Communications	Vacancy Savings	616VSV	0		0	0.00%	0.00%
Contracted Services         621SRV         0         191,000         2.73%         0.00%           Supplies         622SUP         0         175,300         2.51%         0.00%           Communications         623COM         0         29,483         0.42%         0.00%           Travel         624TRV         0         56,200         0.80%         0.00%           Rent         625RNT         0         18,000         0.26%         0.00%           Utilities         626UTL         0         0         0.00%         0.00%           Repairs & Maintenance         627MNT         0         16,000         0.23%         0.00%           Other         628OTH         0         31,575         0.45%         0.00%           Waivers & Scholarships         628WAV         0         0         0.00%         0.00%           Sponsored Programs Indirect Cost         690IDC         0         0         0.00%         0.00%           Costs of Goods Sold         629CGS         0         0         0         0.00%         0.00%           Total Operating Expenses         0         517,558         7.40%         0.00%           Capital Equipment         631CEQ         0 </td <td><b>Total Personal Services</b></td> <td></td> <td>0</td> <td></td> <td>5,714,979</td> <td>81.68%</td> <td>0.00%</td>	<b>Total Personal Services</b>		0		5,714,979	81.68%	0.00%
Supplies         622SUP         0         175,300         2.51%         0.00%           Communications         623COM         0         29,483         0.42%         0.00%           Travel         624TRV         0         56,200         0.80%         0.00%           Rent         625RNT         0         18,000         0.26%         0.00%           Utilities         626UTL         0         0         0.00%         0.00%           Repairs & Maintenance         627MNT         0         16,000         0.23%         0.00%           Other         628OTH         0         31,575         0.45%         0.00%           Waivers & Scholarships         628WAV         0         0         0.00%         0.00%           Sponsored Programs Indirect Cost         690IDC         0         0         0.00%         0.00%           Costs of Goods Sold         629CGS         0         0         0         0.00%         0.00%           Total Operating Expenses         0         517,558         7.40%         0.00%           Capital Pquipment         631CEQ         0         764,028         10.92%         0.00%           Capital Equipment         631CEQ         0 <td>Operating Expenses</td> <td>_</td> <td></td> <td></td> <td></td> <td></td> <td></td>	Operating Expenses	_					
Communications         623COM         0         29,483         0.42%         0.00%           Travel         624TRV         0         56,200         0.80%         0.00%           Rent         625RNT         0         18,000         0.26%         0.00%           Utilities         626UTL         0         0         0.00%         0.00%           Repairs & Maintenance         627MNT         0         16,000         0.23%         0.00%           Other         628OTH         0         31,575         0.45%         0.00%           Waivers & Scholarships         628WAV         0         0         0.00%         0.00%           Sponsored Programs Indirect Cost         690IDC         0         0         0.00%         0.00%           Costs of Goods Sold         629CGS         0         0         0.00%         0.00%           Costs of Goods Sold         629CGS         0         0         0.00%         0.00%           Total Operating Expenses         0         517,558         7.40%         0.00%           Capital Equipment         631CEQ         0         764,028         10.92%         0.00%           Capital Land         641CLN         0         0 <td>Contracted Services</td> <td>621SRV</td> <td>0</td> <td></td> <td>191,000</td> <td>2.73%</td> <td>0.00%</td>	Contracted Services	621SRV	0		191,000	2.73%	0.00%
Travel         624TRV         0         56,200         0.80%         0.00%           Rent         625RNT         0         18,000         0.26%         0.00%           Utilities         626UTL         0         0         0.00%         0.00%           Repairs & Maintenance         627MNT         0         16,000         0.23%         0.00%           Other         628OTH         0         31,575         0.45%         0.00%           Waivers & Scholarships         628WAV         0         0         0.00%         0.00%           Sponsored Programs Indirect Cost         690IDC         0         0         0.00%         0.00%           Costs of Goods Sold         629CGS         0         0         0.00%         0.00%           Total Operating Expenses         0         517,558         7.40%         0.00%           Capital And Transfers         0         764,028         10.92%         0.00%           Capital Equipment         631CEQ         0         764,028         10.92%         0.00%           Capital Building         643CBL         0         0         0.00%         0.00%           Capital Other Improvements         645COI         0         0	Supplies	622SUP	0		175,300	2.51%	0.00%
Rent	Communications	623COM	0		29,483	0.42%	0.00%
Utilities	Travel	624TRV	0		56,200	0.80%	0.00%
Repairs & Maintenance         627MNT         0         16,000         0.23%         0.00%           Other         628OTH         0         31,575         0.45%         0.00%           Waivers & Scholarships         628WAV         0         0         0.00%         0.00%           Sponsored Programs Indirect Cost         690IDC         0         0         0.00%         0.00%           Costs of Goods Sold         629CGS         0         0         0.00%         0.00%           Total Operating Expenses         0         517,558         7.40%         0.00%           Capital and Transfers         0         764,028         10.92%         0.00%           Capital Equipment         631CEQ         0         764,028         10.92%         0.00%           Capital Building         643CBL         0         0         0.00%         0.00%           Capital Other Improvements         645COI         0         0         0.00%         0.00%           Debt Service         650DBT         0         0         0         0.00%         0.00%           Mandatory Transfer Out         687MXF         0         0         0         0.00%         0.00%           NonMandatory Transfer Out<	Rent	625RNT	0		18,000		0.00%
Other         6280TH         0         31,575         0.45%         0.00%           Waivers & Scholarships         628WAV         0         0         0.00%         0.00%           Sponsored Programs Indirect Cost         690IDC         0         0         0.00%         0.00%           Costs of Goods Sold         629CGS         0         0         0.00%         0.00%           Total Operating Expenses         0         517,558         7.40%         0.00%           Capital Expenses           Capital Equipment         631CEQ         0         764,028         10.92%         0.00%           Capital Land         641CLN         0         0         0.00%         0.00%           Capital Building         643CBL         0         0         0.00%         0.00%           Capital Other Improvements         645COI         0         0         0.00%         0.00%           Debt Service         650DBT         0         0         0.00%         0.00%           Mandatory Transfer Out         687MXF         0         0         0.00%         0.00%           NonMandatory Transfer Out         688NXF         0         0         0.00%         0.00%	Utilities	626UTL	0		0	0.00%	0.00%
Waivers & Scholarships         628WAV         0         0         0.00%         0.00%           Sponsored Programs Indirect Cost         690IDC         0         0         0.00%         0.00%           Costs of Goods Sold         629CGS         0         0         0.00%         0.00%           Total Operating Expenses         0         517,558         7.40%         0.00%           Capital Indiversity         631CEQ         0         764,028         10.92%         0.00%           Capital Land         641CLN         0         0         0.00%         0.00%           Capital Building         643CBL         0         0         0.00%         0.00%           Capital Other Improvements         645COI         0         0         0.00%         0.00%           Debt Service         650DBT         0         0         0.00%         0.00%           Mandatory Transfer Out         687MXF         0         0         0.00%         0.00%           NonMandatory Transfer Out         688NXF         0         0         0.00%         0.00%           Intra-Entity Exp-External         689XFR         0         0         0.00%         0.00%           Total Capital an	Repairs & Maintenance	627MNT	0		16,000	0.23%	0.00%
Sponsored Programs Indirect Cost         690IDC         0         0.00%         0.00%           Costs of Goods Sold         629CGS         0         0         0.00%         0.00%           Total Operating Expenses         0         517,558         7.40%         0.00%           Capital and Transfers           Capital Equipment         631CEQ         0         764,028         10.92%         0.00%           Capital Land         641CLN         0         0         0.00%         0.00%           Capital Building         643CBL         0         0         0.00%         0.00%           Capital Other Improvements         645COI         0         0         0.00%         0.00%           Debt Service         650DBT         0         0         0.00%         0.00%           Mandatory Transfer Out         687MXF         0         0         0.00%         0.00%           NonMandatory Transfer Out         688NXF         0         0         0.00%         0.00%           Intra-Entity Exp-External         689XFR         0         0         0.00%         0.00%           Total Transfers         0         0         0.00%         0.00%         0.00%	Other	628OTH	0		31,575	0.45%	0.00%
Costs of Goods Sold         629CGS         0         0         0.00%         0.00%           Total Operating Expenses         0         517,558         7.40%         0.00%           Capital and Transfers           Capital Equipment         631CEQ         0         764,028         10.92%         0.00%           Capital Land         641CLN         0         0         0.00%         0.00%           Capital Building         643CBL         0         0         0.00%         0.00%           Capital Other Improvements         645COI         0         0         0.00%         0.00%           Debt Service         650DBT         0         0         0.00%         0.00%           Total Capital         0         764,028         10.92%         0.00%           Mandatory Transfer Out         687MXF         0         0         0.00%         0.00%           NonMandatory Transfer Out         688NXF         0         0         0.00%         0.00%           Intra-Entity Exp-External         689XFR         0         0         0.00%         0.00%           Total Transfers         0         0         0.00%         0.00%         0.00%           Tota	Waivers & Scholarships	628WAV	0		0	0.00%	0.00%
Total Operating Expenses         0         517,558         7.40%         0.00%           Capital and Transfers         0         764,028         10.92%         0.00%           Capital Equipment Capital Land         641CLN         0         0         0.00%         0.00%           Capital Building Capital Building Capital Other Improvements G45COI Capital Other Improvements G45COI Capital Other Improvements G45COI Capital Capi		690IDC	0		0	0.00%	0.00%
Capital and Transfers           Capital Equipment         631CEQ         0         764,028         10.92%         0.00%           Capital Land         641CLN         0         0         0.00%         0.00%           Capital Building         643CBL         0         0         0.00%         0.00%           Capital Other Improvements         645COI         0         0         0.00%         0.00%           Debt Service         650DBT         0         0         0.00%         0.00%           Total Capital         0         764,028         10.92%         0.00%           Mandatory Transfer Out         687MXF         0         0         0.00%         0.00%           NonMandatory Transfer Out         688NXF         0         0         0.00%         0.00%           Intra-Entity Exp-External         689XFR         0         0         0.00%         0.00%           Total Transfers         0         0         0.00%         0.00%           Total Capital and Transfers         0         764,028         10.92%         0.00%	Costs of Goods Sold	629CGS	0		0	0.00%	0.00%
Capital Equipment         631CEQ         0         764,028         10.92%         0.00%           Capital Land         641CLN         0         0         0.00%         0.00%           Capital Building         643CBL         0         0         0.00%         0.00%           Capital Other Improvements         645COI         0         0         0.00%         0.00%           Debt Service         650DBT         0         0         0.00%         0.00%           Total Capital         0         764,028         10.92%         0.00%           Mandatory Transfer Out         687MXF         0         0         0.00%         0.00%           NonMandatory Transfer Out         688NXF         0         0         0.00%         0.00%           Intra-Entity Exp-External         689XFR         0         0         0.00%         0.00%           Total Transfers         0         0         0.00%         0.00%           Total Capital and Transfers         0         764,028         10.92%         0.00%			0		517,558	7.40%	0.00%
Capital Land         641CLN         0         0         0.00%         0.00%           Capital Building         643CBL         0         0         0.00%         0.00%           Capital Other Improvements         645COI         0         0         0.00%         0.00%           Debt Service         650DBT         0         0         0.00%         0.00%           Total Capital         0         764,028         10.92%         0.00%           Mandatory Transfer Out         688NXF         0         0         0.00%         0.00%           NonMandatory Transfer Out         688NXF         0         0         0.00%         0.00%           Intra-Entity Exp-External         689XFR         0         0         0.00%         0.00%           Total Transfers         0         0         0.00%         0.00%           Total Capital and Transfers         0         764,028         10.92%         0.00%	Capital and Transfers	_					
Capital Building         643CBL         0         0.00%         0.00%           Capital Other Improvements         645COI         0         0         0.00%         0.00%           Debt Service         650DBT         0         0         0.00%         0.00%           Total Capital         0         764,028         10.92%         0.00%           Mandatory Transfer Out         687MXF         0         0         0.00%         0.00%           NonMandatory Transfer Out         688NXF         0         0         0.00%         0.00%           Intra-Entity Exp-External         689XFR         0         0         0.00%         0.00%           Total Transfers         0         0         0.00%         0.00%           Total Capital and Transfers         0         764,028         10.92%         0.00%	Capital Equipment	631CEQ	0		764,028	10.92%	0.00%
Capital Other Improvements         645COI         0         0         0.00%         0.00%           Debt Service         650DBT         0         0         0.00%         0.00%           Total Capital         0         764,028         10.92%         0.00%           Mandatory Transfer Out         687MXF         0         0         0.00%         0.00%           NonMandatory Transfer Out         688NXF         0         0         0.00%         0.00%           Intra-Entity Exp-External         689XFR         0         0         0.00%         0.00%           Total Transfers         0         0         0.00%         0.00%           Total Capital and Transfers         0         764,028         10.92%         0.00%	Capital Land	641CLN	0		0	0.00%	0.00%
Debt Service         650DBT         0         0         0.00%         0.00%           Total Capital         0         764,028         10.92%         0.00%           Mandatory Transfer Out         687MXF         0         0         0.00%         0.00%           NonMandatory Transfer Out         688NXF         0         0         0.00%         0.00%           Intra-Entity Exp-External         689XFR         0         0         0.00%         0.00%           Total Transfers         0         0         0.00%         0.00%           Total Capital and Transfers         0         764,028         10.92%         0.00%	Capital Building	643CBL	0		0	0.00%	0.00%
Total Capital         0         764,028         10.92%         0.00%           Mandatory Transfer Out         687MXF         0         0         0.00%         0.00%           NonMandatory Transfer Out         688NXF         0         0         0.00%         0.00%           Intra-Entity Exp-External         689XFR         0         0         0.00%         0.00%           Total Transfers         0         0         0.00%         0.00%           Total Capital and Transfers         0         764,028         10.92%         0.00%	Capital Other Improvements	645COI	0		0	0.00%	0.00%
Mandatory Transfer Out         687MXF         0         0         0.00%         0.00%           NonMandatory Transfer Out         688NXF         0         0         0.00%         0.00%           Intra-Entity Exp-External         689XFR         0         0         0.00%         0.00%           Total Transfers         0         0         0.00%         0.00%           Total Capital and Transfers         0         764,028         10.92%         0.00%	Debt Service	650DBT	0		0	0.00%	0.00%
NonMandatory Transfer Out         688NXF         0         0         0.00%         0.00%           Intra-Entity Exp-External         689XFR         0         0         0.00%         0.00%           Total Transfers         0         0         0.00%         0.00%           Total Capital and Transfers         0         764,028         10.92%         0.00%	Total Capital		0		764,028	10.92%	0.00%
Intra-Entity Exp-External         689XFR         0         0         0.00%         0.00%           Total Transfers         0         0         0.00%         0.00%           Total Capital and Transfers         0         764,028         10.92%         0.00%	Mandatory Transfer Out	687MXF	0		0	0.00%	0.00%
Total Transfers         0         0         0.00%         0.00%           Total Capital and Transfers         0         764,028         10.92%         0.00%	-	688NXF	0		0	0.00%	0.00%
Total Capital and Transfers 0 764,028 10.92% 0.00%	Intra-Entity Exp-External	689XFR	0		0	0.00%	0.00%
	Total Transfers		0		0	0.00%	0.00%
Total Expenses 0 6,996,565 100.00% 0.00%	<b>Total Capital and Transfers</b>		0		764,028	10.92%	0.00%
	Total Expenses		0		6,996,565	100.00%	0.00%

### Montana State University MSU-Northern Current Unrestricted Expenses

#### Fiscal Year 2008 Operation & Maintenance of Plant

Accounts	Level 1 Acct Code	Actual FY 2007	Percent Of Total Expense	Budget FY 2008	Percent Of Total Budget	Percent Change
Personal Services						
Contract Faculty	610FAC	0		0	0.00%	0.00%
Contract Administrative	611ADM	0		0	0.00%	0.00%
Classified	611CLS	0		395,399	24.46%	0.00%
Graduate Assistants	611GST	0		0	0.00%	0.00%
Contract Professional	611PRF	0		37,191	2.30%	0.00%
Other Salaries	612OTS	0		55,000	3.40%	0.00%
Other Compensation	613OTC	0		0	0.00%	0.00%
Total Salaries and Wages		0		487,590	30.16%	0.00%
Employee Benefits	614BEN	0		183,215	11.33%	0.00%
Employee Waivers	614BNW	0		0	0.00%	0.00%
Termination Benefits	615TRB	0		0	0.00%	0.00%
Termination Pay	615TRP	0		8,000	0.49%	0.00%
Other Benefits	619OTB	0		0	0.00%	0.00%
Total Benefits		0		191,215	11.83%	0.00%
Vacancy Savings	616VSV	0		-28,424	-1.76%	0.00%
Total Personal Services		0		650,381	40.23%	0.00%
Operating Expenses						
Contracted Services	621SRV	0		52,000	3.22%	0.00%
Supplies	622SUP	0		53,700	3.32%	0.00%
Communications	623COM	0		4,700	0.29%	0.00%
Travel	624TRV	0		0	0.00%	0.00%
Rent	625RNT	0		0	0.00%	0.00%
Utilities	626UTL	0		640,000	39.58%	0.00%
Repairs & Maintenance	627MNT	0		150,000	9.28%	0.00%
Other	628OTH	0		66,000	4.08%	0.00%
Waivers & Scholarships	628WAV	0		0	0.00%	0.00%
Sponsored Programs Indirect Cost	690IDC	0		0	0.00%	0.00%
Costs of Goods Sold	629CGS	0		0	0.00%	0.00%
<b>Total Operating Expenses</b>		0		966,400	59.77%	0.00%
Capital and Transfers						
Capital Equipment	631CEQ	0		0	0.00%	0.00%
Capital Land	641CLN	0		0	0.00%	0.00%
Capital Building	643CBL	0		0	0.00%	0.00%
Capital Other Improvements	645COI	0		0	0.00%	0.00%
Debt Service	650DBT	0		0	0.00%	0.00%
Total Capital		0		0	0.00%	0.00%
Mandatory Transfer Out	687MXF	0		0	0.00%	0.00%
NonMandatory Transfer Out	688NXF	0		0	0.00%	0.00%
Intra-Entity Exp-External	689XFR	0		0	0.00%	0.00%
Total Transfers		0		0	0.00%	0.00%
<b>Total Capital and Transfers</b>		0		0	0.00%	0.00%
Total Expenses		0		1,616,781	100.00%	0.00%

## Montana State University MSU-Northern Current Unrestricted Expenses Fiscal Year 2008

#### Scholarships & Fellowships

Accounts	Level 1 Acct Code	Actual FY 2007	Percent Of Total Expense	Budget FY 2008	Percent Of Total Budget	Percent Change
Personal Services						
Contract Faculty	610FAC	0		0	0.00%	0.00%
Contract Administrative	611ADM	0		0	0.00%	0.00%
Classified	611CLS	0		0	0.00%	0.00%
Graduate Assistants	611GST	0		0	0.00%	0.00%
Contract Professional	611PRF	0		0	0.00%	0.00%
Other Salaries	612OTS	0		0	0.00%	0.00%
Other Compensation	613OTC	0		0	0.00%	0.00%
•	013010	=		<del></del>	0.00%	
Total Salaries and Wages	614BEN	0		0	0.00%	0.00%
Employee Benefits		_		•		
Employee Waivers	614BNW	0		56,000	4.96%	0.00%
Termination Benefits	615TRB	0		0	0.00%	0.00%
Termination Pay	615TRP	0		0	0.00%	0.00%
Other Benefits	619OTB	0		0	0.00%	0.00%
Total Benefits		0		56,000	4.96%	0.00%
Vacancy Savings	616VSV	0		0	0.00%	0.00%
Total Personal Services		0		56,000	4.96%	0.00%
Operating Expenses	_					
Contracted Services	621SRV	0		0	0.00%	0.00%
Supplies	622SUP	0		0	0.00%	0.00%
Communications	623COM	0		0	0.00%	0.00%
Travel	624TRV	0		0	0.00%	0.00%
Rent	625RNT	0		0	0.00%	0.00%
Utilities	626UTL	0		0	0.00%	0.00%
Repairs & Maintenance	627MNT	0		0	0.00%	0.00%
Other	628OTH	0		0	0.00%	0.00%
Waivers & Scholarships	628WAV	0		1,074,131	95.04%	0.00%
Sponsored Programs Indirect Cost	690IDC	0		0	0.00%	0.00%
Costs of Goods Sold	629CGS	0		0	0.00%	0.00%
Total Operating Expenses		0		1,074,131	95.04%	0.00%
Capital and Transfers		•		1,01 1,101	0010170	0.007.0
Capital Equipment	631CEQ	0		0	0.00%	0.00%
Capital Land	641CLN	0		0	0.00%	0.00%
Capital Building	643CBL	0		0	0.00%	0.00%
Capital Other Improvements	645COI	0		0	0.00%	0.00%
Debt Service	650DBT	0		0	0.00%	0.00%
	000001	0		0	0.00%	0.00%
Total Capital	687MXF	-			0.00%	0.00%
Mandatory Transfer Out		0		0		
NonMandatory Transfer Out Intra-Entity Exp-External	688NXF 689XFR	0		0	0.00% 0.00%	0.00% 0.00%
Total Transfers	300/1111	0		0	0.00%	0.00%
			<u> </u>		=======================================	
Total Capital and Transfers		0		0	0.00%	0.00%
Total Expenses		0		1,130,131	100.00%	0.00%

### Montana State University MSU-Northern

**Student Services** 

#### Current Unrestricted Expenses Fiscal Year 2008

	Level 1	Actual	Percent Of	Budget	Percent Of	Percent
Accounts	Acct Code	FY 2007	Total Expense	FY 2008	Total Budget	Change
Personal Services	_					
Contract Faculty	610FAC	0		0	0.00%	0.00%
Contract Administrative	611ADM	0		58,336	3.18%	0.00%
Classified	611CLS	0		394,511	21.52%	0.00%
Graduate Assistants	611GST	0		0	0.00%	0.00%
Contract Professional	611PRF	0		607,053	33.11%	0.00%
Other Salaries	612OTS	0		86,100	4.70%	0.00%
Other Compensation	613OTC	0		0	0.00%	0.00%
<b>Total Salaries and Wages</b>		0		1,146,000	62.50%	0.00%
Employee Benefits	614BEN	0		381,515	20.81%	0.00%
Employee Waivers	614BNW	0		0	0.00%	0.00%
Termination Benefits	615TRB	0		0	0.00%	0.00%
Termination Pay	615TRP	0		10,000	0.55%	0.00%
Other Benefits	619OTB	0		0	0.00%	0.00%
Total Benefits		0		391,515	21.35%	0.00%
Vacancy Savings	616VSV	0		-54,224	-2.96%	0.00%
<b>Total Personal Services</b>		0		1,483,291	80.90%	0.00%
Operating Expenses	=					
Contracted Services	621SRV	0		2,000	0.11%	0.00%
Supplies	622SUP	0		111,200	6.06%	0.00%
Communications	623COM	0		57,200	3.12%	0.00%
Travel	624TRV	0		145,300	7.92%	0.00%
Rent	625RNT	0		0	0.00%	0.00%
Utilities	626UTL	0		0	0.00%	0.00%
Repairs & Maintenance	627MNT	0		900	0.05%	0.00%
Other	628OTH	0		33,700	1.84%	0.00%
Waivers & Scholarships	628WAV	0		0	0.00%	0.00%
Sponsored Programs Indirect Cost	690IDC	0		0	0.00%	0.00%
Costs of Goods Sold	629CGS	0		0	0.00%	0.00%
Total Operating Expenses		0		350,300	19.10%	0.00%
Capital and Transfers	-					
Capital Equipment	631CEQ	0		0	0.00%	0.00%
Capital Land	641CLN	0		0	0.00%	0.00%
Capital Building	643CBL	0		0	0.00%	0.00%
Capital Other Improvements	645COI	0		0	0.00%	0.00%
Debt Service	650DBT	0		0	0.00%	0.00%
Total Capital		0	. <u></u> .	0	0.00%	0.00%
Mandatory Transfer Out	687MXF	0		0	0.00%	0.00%
NonMandatory Transfer Out	688NXF	0		0	0.00%	0.00%
Intra-Entity Exp-External	689XFR	0	. <u> </u>	0	0.00%	0.00%
Total Transfers		0		0	0.00%	0.00%
<b>Total Capital and Transfers</b>		0		0	0.00%	0.00%

## Montana State University MSU-Northern Statement of Waivers and Scholarships Fiscal Year 2008

Non-Res Tuition Waiver-Undergrad         62846         0         4,000         0.35%         0.00%           Total Undergraduate         0         12,000         1.06%         0.00%           Graduate         Res Tuition Waiver-Graduate         62820 0         0         0         0.00%         0.00%           Non-Res Tuition Waiver-Graduate         62820A         0         0         0         0.00%         0.00%           Total Graduate         61422         0         0         0         0.00%         0.00%           Athletic         Res Tuition Waiver-Athletics         62829A         0         281,000         24,86%         0.00%           Non-Res Tuition Waiver-Athletics         62829A         0         281,000         24,86%         0.00%           Total Athletic         0         495,000         43,80%         0.00%           Other         Total Other         0         0         0         0.00%           Other Tuition Waivers         62874         0         0         0         0.00%           Total Campus Discretionary Waiver         0         507,000         44,86%         0.00%           Board of Regents Designated         0         525,000         46,45% </th <th>Accounts</th> <th>Account Code</th> <th>Actual FY 2007</th> <th>Percent Of Total Expense</th> <th>Budget FY 2008</th> <th>Percent Of Total Budget</th> <th>Percent Change</th>	Accounts	Account Code	Actual FY 2007	Percent Of Total Expense	Budget FY 2008	Percent Of Total Budget	Percent Change
Res Tuition Waiver-Undergraduate Nor-Res Tuition Waiver-Undergrad   62829   0	<b>Campus Discretionary Waivers</b>	<b>3</b>					
Non-Res Tuition Waiver-Undergrad 62846   0   4,000   0.35%   0.00%     Total Undergraduate	Undergraduate						
Total Undergraduate         0         12,000         1.06%         0.00%           Graduate         Res Tuition Waiver-Graduate         62820         0         0         0.00%         0.00%           Non-Res Tuition Waiver-Graduate         62820A         0         0         0.00%         0.00%           GTA/GRA Waivers         61422         0         0         0.00%         0.00%           Total Graduate         0         281,000         24.86%         0.00%           Res Tuition Waiver-Athletics         62829A         0         281,000         24.86%         0.00%           Non-Res Tuition Waiver-Athletics         62846A         0         214,000         18.94%         0.00%           Total Athletic         0         495,000         43.80%         0.00%           Other         0         0         0         0.00%         0.00%           Total Other         0         0         0         0.00%         0.00%           Board of Regents Designated         Waivers and Scholarships         0         507,000         44.86%         0.00%           Waivers and Scholarships         0         525,000         46.45%         0.00%         0.00%         0.00%         0.00%         0.	Res Tuition Waiver-Undergraduate	62829	0		8,000	0.71%	0.00%
Graduate         Res Tuition Waiver-Graduate         62820         0         0         0.00%         0.00%           Non-Res Tuition Waiver-Graduate         62820A         0         0         0.00%         0.00%           GTA/GRA Waivers         61422         0         0         0.00%         0.00%           Total Graduate         0         0         281,000         24.86%         0.00%           Athletic         281,000         24.86%         0.00%           Non-Res Tuition Waiver-Athletics         62846A         0         214,000         18.94%         0.00%           Total Athletic         0         495,000         43.80%         0.00%           Other Tuition Waivers         62874         0         0         0         0.00%         0.00%           Total Other         0         0         0         0.00%	Non-Res Tuition Waiver-Undergrad	62846	0		4,000	0.35%	0.00%
Res Tuition Waiver-Graduate   62820   0   0   0   0.00%   0.	Total Undergraduate		0		12,000	1.06%	0.00%
Non-Res Tuition Waiver-Graduate   62820A   0   0   0   0   0   0   0   0   0	Graduate						
GTA/GRA Waivers         61422         0         0         0.00%         0.00%           Total Graduate         0         0         0.00%         0.00%           Athletic         Res Tuition Waiver-Athletics         62829A         0         281,000         24.86%         0.00%           Non-Res Tuition Waiver-Athletics         62846A         0         214,000         18.94%         0.00%           Total Athletic         0         495,000         43.80%         0.00%           Other         0         495,000         43.80%         0.00%           Other Tuition Waivers         62874         0         0         0         0.00%         0.00%           Total Campus Discretionary Waiver         0         507,000         44.86%         0.00%           Board of Regents Designated         0         507,000         46.85%         0.00%           Board of Regents Designated         0         507,000         46.45%         0.00%           Board of Regents Designated         0         507,000         46.45%         0.00%           Board of Regents Designated         0         507,000         46.45%         0.00%           Board of Regents Designated         0         507,000         46.45% <td>Res Tuition Waiver-Graduate</td> <td>62820</td> <td>0</td> <td></td> <td>0</td> <td>0.00%</td> <td>0.00%</td>	Res Tuition Waiver-Graduate	62820	0		0	0.00%	0.00%
Total Graduate         0         0         0.00%         0.00%           Athletic         Res Tuition Waiver-Athletics         62829A         0         281,000         24.86%         0.00%           Non-Res Tuition Waiver-Athletics         62846A         0         214,000         18.94%         0.00%           Total Athletic         0         495,000         43.80%         0.00%           Other         Other Tuition Waivers         62874         0         0         0.00%         0.00%           Total Other         0         0         0         0.00%         0.00%         0.00%           Board of Regents Designated         80         507,000         44.86%         0.00%	Non-Res Tuition Waiver-Graduate	62820A	0		0	0.00%	0.00%
Athletic Res Tuition Waiver-Athletics 62829A 0 281,000 24.86% 0.00% Non-Res Tuition Waiver-Athletics 62846A 0 214,000 18.94% 0.00% Total Athletic 0 495,000 43.80% 0.00%	GTA/GRA Waivers	61422	0		0	0.00%	0.00%
Res Tuition Waiver-Athletics   62829A   0   281,000   24.86%   0.00%     Non-Res Tuition Waiver-Athletics   62846A   0   214,000   18.94%   0.00%     Total Athletic   0   495,000   43.80%   0.00%     Other	Total Graduate		0		0	0.00%	0.00%
Non-Res Tuition Waiver-Athletics   62846A   0   214,000   18.94%   0.00%     Total Athletic   0   495,000   43.80%   0.00%     Other	Athletic						
Total Athletic         0         495,000         43.80%         0.00%           Other Tuition Waivers         62874         0         0         0.00%         0.00%           Total Other         0         507,000         44.86%         0.00%           Board of Regents Designated         8         507,000         44.86%         0.00%           Waivers and Scholarships         8         8         8         40,000         3.54%         0.00%           Faculty & Staff         61408         0         40,000         3.54%         0.00%           Pependent Waiver         61421         0         16,000         1.42%         0.00%           Veteran         62874H         0         20,000         1.77%         0.00%           Peace & Fire Orphans         62874F         0         0         0.00%         0.00%           War Orphans/Prisoners of War         62874S         0         0         0.00%         0.00%           September 11, 2001 Victim         62874S         0         0         0.00%         0.00%           Senior Citizens         62874G         0         1,500         0.13%         0.00%           Custodial Student         62874B         0         <	Res Tuition Waiver-Athletics	62829A	0		281,000	24.86%	0.00%
Other Tuition Waivers         62874         0         0         0.00%         0.00%           Total Other         0         507,000         44.86%         0.00%           Board of Regents Designated           Waivers and Scholarships           American Indian Waiver         62874E         0         525,000         46.45%         0.00%           Faculty & Staff         61408         0         40,000         3.54%         0.00%           Dependent Waiver         61421         0         16,000         1.42%         0.00%           Veteran         62874H         0         20,000         1.77%         0.00%           Peace & Fire Orphans         62874F         0         0         0.00%         0.00%           War Orphans/Prisoners of War         62874J         0         0         0.00%         0.00%           September 11, 2001 Victim         62874S         0         0         0.00%         0.00%           Senior Citizens         62874G         0         1,500         0.13%         0.00%           Custodial Student         62874B         0         0         0.00%         0.00%           Community College Honor         62874C         0	Non-Res Tuition Waiver-Athletics	62846A	0		214,000	18.94%	0.00%
Other Tuition Waivers         62874         0         0         0.00%         0.00%           Total Other         0         507,000         44.86%         0.00%           Board of Regents Designated           Waivers and Scholarships           American Indian Waiver         62874E         0         525,000         46.45%         0.00%           Faculty & Staff         61408         0         40,000         3.54%         0.00%           Dependent Waiver         61421         0         16,000         1.42%         0.00%           Veteran         62874H         0         20,000         1.77%         0.00%           Peace & Fire Orphans         62874F         0         0         0.00%         0.00%           War Orphans/Prisoners of War         62874J         0         0         0.00%         0.00%           September 11, 2001 Victim         62874S         0         0         0.00%         0.00%           Senior Citizens         62874G         0         1,500         0.13%         0.00%           Custodial Student         62874B         0         0         0.00%         0.00%           Community College Honor         62874A         0	Total Athletic		0		495,000	43.80%	0.00%
Total Other         0         0         0.00%         0.00%           Total Campus Discretionary Waiver         0         507,000         44.86%         0.00%           Board of Regents Designated           Waivers and Scholarships           American Indian Waiver         62874E         0         525,000         46.45%         0.00%           Faculty & Staff         61408         0         40,000         3.54%         0.00%           Peacly & Staff         61421         0         16,000         1.42%         0.00%           Veteran         62874H         0         20,000         1.77%         0.00%           Peace & Fire Orphans         62874F         0         0         0.00%         0.00%           War Orphans/Prisoners of War         62874J         0         0         0.00%         0.00%           September 11, 2001 Victim         62874S         0         0         0.00%         0.00%           Senior Citizens         62874G         0         1,500         0.13%         0.00%           Custodial Student         62874B         0         0         0.00%         0.00%           Custodial Student         62874A         0         0	Other						
Total Campus Discretionary Waiver         0         507,000         44.86%         0.00%           Board of Regents Designated         Waivers and Scholarships           Waivers and Scholarships         American Indian Waiver         62874E         0         525,000         46.45%         0.00%           Faculty & Staff         61408         0         40,000         3.54%         0.00%           Dependent Waiver         61421         0         16,000         1.42%         0.00%           Veteran         62874H         0         20,000         1.77%         0.00%           Peace & Fire Orphans         62874F         0         0         0.00%         0.00%           War Orphans/Prisoners of War         62874J         0         0         0.00%         0.00%           September 11, 2001 Victim         62874S         0         0         0.00%         0.00%           Senior Citizens         62874G         0         1,500         0.13%         0.00%           Custodial Student         62874B         0         0         0.00%         0.00%           Custodial School Honor         62874C         0         20,631         1.83%         0.00%           MUS High School Honor <td>Other Tuition Waivers</td> <td>62874</td> <td>0</td> <td></td> <td>0</td> <td>0.00%</td> <td>0.00%</td>	Other Tuition Waivers	62874	0		0	0.00%	0.00%
Board of Regents Designated           Waivers and Scholarships           American Indian Waiver         62874E         0         525,000         46.45%         0.00%           Faculty & Staff         61408         0         40,000         3.54%         0.00%           Dependent Waiver         61421         0         16,000         1.42%         0.00%           Veteran         62874H         0         20,000         1.77%         0.00%           Peace & Fire Orphans         62874F         0         0         0.00%         0.00%           War Orphans/Prisoners of War         62874J         0         0         0.00%         0.00%           September 11, 2001 Victim         62874S         0         0         0.00%         0.00%           Senior Citizens         62874G         0         1,500         0.13%         0.00%           Custodial Student         62874B         0         0         0.00%         0.00%           Community College Honor         62874A         0         0         0.00%         0.00%           MUS High School Honor         62874C         0         20,631         1.83%         0.00%           National Merit         62874D <td>Total Other</td> <td></td> <td>0</td> <td></td> <td>0</td> <td>0.00%</td> <td>0.00%</td>	Total Other		0		0	0.00%	0.00%
Waivers and Scholarships           American Indian Waiver         62874E         0         525,000         46.45%         0.00%           Faculty & Staff         61408         0         40,000         3.54%         0.00%           Dependent Waiver         61421         0         16,000         1.42%         0.00%           Veteran         62874H         0         20,000         1.77%         0.00%           Peace & Fire Orphans         62874F         0         0         0.00%         0.00%           War Orphans/Prisoners of War         62874J         0         0         0.00%         0.00%           September 11, 2001 Victim         62874S         0         0         0.00%         0.00%           Senior Citizens         62874G         0         1,500         0.13%         0.00%           Custodial Student         62874B         0         0         0.00%         0.00%           Community College Honor         62874A         0         0         0.00%         0.00%           MUS High School Honor         62874C         0         20,631         1.83%         0.00%           National Merit         62874D         0         0         0.00%	Total Campus Discretionary Waiv	/er	0	· <del></del>	507,000	44.86%	0.00%
American Indian Waiver       62874E       0       525,000       46.45%       0.00%         Faculty & Staff       61408       0       40,000       3.54%       0.00%         Dependent Waiver       61421       0       16,000       1.42%       0.00%         Veteran       62874H       0       20,000       1.77%       0.00%         Peace & Fire Orphans       62874F       0       0       0.00%       0.00%         War Orphans/Prisoners of War       62874J       0       0       0.00%       0.00%         September 11, 2001 Victim       62874S       0       0       0.00%       0.00%         Senior Citizens       62874G       0       1,500       0.13%       0.00%         Custodial Student       62874B       0       0       0.00%       0.00%         Community College Honor       62874A       0       0       0.00%       0.00%         MUS High School Honor       62874C       0       20,631       1.83%       0.00%         National Merit       62874D       0       623,131       55.14%       0.00%         Total Waivers and Scholarships       0       623,131       55.14%       0.00%	<b>Board of Regents Designated</b>						
American Indian Waiver       62874E       0       525,000       46.45%       0.00%         Faculty & Staff       61408       0       40,000       3.54%       0.00%         Dependent Waiver       61421       0       16,000       1.42%       0.00%         Veteran       62874H       0       20,000       1.77%       0.00%         Peace & Fire Orphans       62874F       0       0       0.00%       0.00%         War Orphans/Prisoners of War       62874J       0       0       0.00%       0.00%         September 11, 2001 Victim       62874S       0       0       0.00%       0.00%         Senior Citizens       62874G       0       1,500       0.13%       0.00%         Custodial Student       62874B       0       0       0.00%       0.00%         Community College Honor       62874A       0       0       0.00%       0.00%         MUS High School Honor       62874C       0       20,631       1.83%       0.00%         National Merit       62874D       0       623,131       55.14%       0.00%         Total Waivers and Scholarships       0       623,131       55.14%       0.00%	Waivers and Scholarships						
Dependent Waiver         61421         0         16,000         1.42%         0.00%           Veteran         62874H         0         20,000         1.77%         0.00%           Peace & Fire Orphans         62874F         0         0         0.00%         0.00%           War Orphans/Prisoners of War         62874J         0         0         0.00%         0.00%           September 11, 2001 Victim         62874S         0         0         0.00%         0.00%           Senior Citizens         62874G         0         1,500         0.13%         0.00%           Custodial Student         62874B         0         0         0.00%         0.00%           Community College Honor         62874A         0         0         0.00%         0.00%           MUS High School Honor         62874C         0         20,631         1.83%         0.00%           National Merit         62874D         0         0         0.00%         0.00%           Total Waivers and Scholarships         0         623,131         55.14%         0.00%           Total Board of Regents Designated         0         623,131         55.14%         0.00%	-	62874E	0		525,000	46.45%	0.00%
Veteran         62874H         0         20,000         1.77%         0.00%           Peace & Fire Orphans         62874F         0         0         0.00%         0.00%           War Orphans/Prisoners of War         62874J         0         0         0.00%         0.00%           September 11, 2001 Victim         62874S         0         0         0.00%         0.00%           Senior Citizens         62874G         0         1,500         0.13%         0.00%           Custodial Student         62874B         0         0         0.00%         0.00%           Community College Honor         62874A         0         0         0.00%         0.00%           MUS High School Honor         62874C         0         20,631         1.83%         0.00%           National Merit         62874D         0         0         0.00%         0.00%           Total Waivers and Scholarships         0         623,131         55.14%         0.00%           Total Board of Regents Designated         0         623,131         55.14%         0.00%	Faculty & Staff	61408	0		40,000	3.54%	0.00%
Peace & Fire Orphans         62874F         0         0         0.00%         0.00%           War Orphans/Prisoners of War         62874J         0         0         0.00%         0.00%           September 11, 2001 Victim         62874S         0         0         0.00%         0.00%           Senior Citizens         62874G         0         1,500         0.13%         0.00%           Custodial Student         62874B         0         0         0.00%         0.00%           Community College Honor         62874A         0         0         0.00%         0.00%           MUS High School Honor         62874C         0         20,631         1.83%         0.00%           National Merit         62874D         0         0         0.00%         0.00%           Total Waivers and Scholarships         0         623,131         55.14%         0.00%           Total Board of Regents Designated         0         623,131         55.14%         0.00%	Dependent Waiver	61421	0		16,000	1.42%	0.00%
War Orphans/Prisoners of War       62874J       0       0.00%       0.00%         September 11, 2001 Victim       62874S       0       0       0.00%       0.00%         Senior Citizens       62874G       0       1,500       0.13%       0.00%         Custodial Student       62874B       0       0       0.00%       0.00%         Community College Honor       62874A       0       0       0.00%       0.00%         MUS High School Honor       62874C       0       20,631       1.83%       0.00%         National Merit       62874D       0       0       0.00%       0.00%         Total Waivers and Scholarships       0       623,131       55.14%       0.00%         Total Board of Regents Designated       0       623,131       55.14%       0.00%	Veteran	62874H	0		20,000	1.77%	0.00%
September 11, 2001 Victim         62874S         0         0         0.00%         0.00%           Senior Citizens         62874G         0         1,500         0.13%         0.00%           Custodial Student         62874B         0         0         0.00%         0.00%           Community College Honor         62874A         0         0         0.00%         0.00%           MUS High School Honor         62874C         0         20,631         1.83%         0.00%           National Merit         62874D         0         0         0.00%         0.00%           Total Waivers and Scholarships         0         623,131         55.14%         0.00%           Total Board of Regents Designated         0         623,131         55.14%         0.00%	Peace & Fire Orphans	62874F	0		0	0.00%	0.00%
Senior Citizens       62874G       0       1,500       0.13%       0.00%         Custodial Student       62874B       0       0       0.00%       0.00%         Community College Honor       62874A       0       0       0.00%       0.00%         MUS High School Honor       62874C       0       20,631       1.83%       0.00%         National Merit       62874D       0       0       0.00%       0.00%         Total Waivers and Scholarships       0       623,131       55.14%       0.00%         Total Board of Regents Designated       0       623,131       55.14%       0.00%	War Orphans/Prisoners of War	62874J	0		0	0.00%	0.00%
Custodial Student       62874B       0       0.00%       0.00%         Community College Honor       62874A       0       0       0.00%       0.00%         MUS High School Honor       62874C       0       20,631       1.83%       0.00%         National Merit       62874D       0       0       0.00%       0.00%         Total Waivers and Scholarships       0       623,131       55.14%       0.00%         Total Board of Regents Designated       0       623,131       55.14%       0.00%	September 11, 2001 Victim	62874S	0		0	0.00%	0.00%
Community College Honor         62874A         0         0         0.00%         0.00%           MUS High School Honor         62874C         0         20,631         1.83%         0.00%           National Merit         62874D         0         0         0.00%         0.00%           Total Waivers and Scholarships         0         623,131         55.14%         0.00%           Total Board of Regents Designated         0         623,131         55.14%         0.00%	Senior Citizens	62874G	0		1,500	0.13%	0.00%
MUS High School Honor       62874C       0       20,631       1.83%       0.00%         National Merit       62874D       0       0       0.00%       0.00%         Total Waivers and Scholarships       0       623,131       55.14%       0.00%         Total Board of Regents Designated       0       623,131       55.14%       0.00%	Custodial Student	62874B	0		0	0.00%	0.00%
National Merit         62874D         0         0         0.00%         0.00%           Total Waivers and Scholarships         0         623,131         55.14%         0.00%           Total Board of Regents Designated         0         623,131         55.14%         0.00%	Community College Honor	62874A	0		0	0.00%	0.00%
Total Waivers and Scholarships         0         623,131         55.14%         0.00%           Total Board of Regents Designated         0         623,131         55.14%         0.00%	MUS High School Honor	62874C	0		20,631	1.83%	0.00%
Total Board of Regents Designated 0 623,131 55.14% 0.00%	National Merit	62874D	0		0	0.00%	0.00%
	Total Waivers and Scholarsh	nips	0		623,131	55.14%	0.00%
Total Expenses 0 1,130,131 100.00% 0.00%	Total Board of Regents Designate	ed	0		623,131	55.14%	0.00%
	Total Expenses		0		1,130,131	100.00%	0.00%

## Montana State University MSU-Northern Budget for Auxiliary Funds FY08

Reporting Fund	Beginning Fund Balance	Revenue	Transfers In	Total Revenue	Compensation & Benefits	Operating & Capital	Transfers Out	Total Expenses	Compensated Absences	Ending Fund Balance
Bookstore	0	890,000	0	890,000	116,137	728,550	25,000	869,687	0	20,313
Dining/Food Service	0	955,000	0	955,000	315,752	590,400	30,000	936,152	0	18,848
Health Service	0	42,000	0	42,000	39,549	2,400	0	41,949	4,010	4,061
Other Auxiliary Non-Pledged	0	96,000	0	96,000	62,273	20,000	0	82,273	8,915	22,643
Other Auxiliary Pledged	-578,244	0	70,000	70,000	0	0	0	0	0	-508,244
Parking	0	84,000	0	84,000	0	83,000	0	83,000	0	1,000
Rentals	0	0	0	0	0	0	0	0	0	0
Student Housing	4,253	976,200	0	976,200	138,148	526,062	330,000	994,210	32,088	18,331
Student Union	0	80,000	0	80,000	21,666	48,567	0	70,233	0	9,767
Totals	-573,992	3,123,200	70,000	3,193,200	693,525	1,998,979	385,000	3,077,504	45,014	-413,282

## Montana State University MSU-Northern Budget for Designated Funds FY08

Reporting Fund	Beginning Fund Balance	Revenue	Transfers In	Total Revenue	Compensation & Benefits	Operating & Capital	Transfers Out	Total Expenses	Compensated Absences	Ending Fund Balance
Associated Students ASMSU Nort	40,952	98,000	0	98,000	24,000	70,000	0	94,000	0	44,952
Athletics	4,972	137,000	0	137,000	0	130,000	0	130,000	0	11,972
Campus Sales & Services	82,954	755,355	0	755,355	44,994	700,000	0	744,994	0	93,315
Continuing Education	1,117	105,000	0	105,000	83,070	20,000	0	103,070	0	3,047
Designated Gifts	0	0	0	0	0	0	0	0	0	0
Designated Scholarships	5,592	191,000	0	191,000	71,000	120,000	0	191,000	0	5,592
F&A Sponsored Programs	-2,294	140,000	0	140,000	0	135,000	0	135,000	0	2,706
Fees	78,008	603,500	0	603,500	154,110	400,000	0	554,110	0	127,398
General Designated	7,453	20,000	0	20,000	0	20,000	0	20,000	0	7,453
Instructional Fees	84,789	100,000	0	100,000	20,000	70,000	0	90,000	0	94,789
Sales & Services	1,753	27,000	0	27,000	976	22,000	0	22,976	0	5,777
Totals	305,296	2,176,855	0	2,176,855	398,150	1,687,000	0	2,085,150	0	397,001

## Montana State University MSU-Northern Budget for Endowment Funds FY08

Reporting Fund	Beginning Fund Balance	Revenue	Transfers In	Total Revenue	Compensation & Benefits	Operating & Capital	Transfers Out	Total Expenses	Compensated Absences	Ending Fund Balance
Endowment-MSU Northern	111,419	750	0	750	0	500	0	500	0	111,669
Totals	111,419	750	0	750	0	500	0	500	0	111,669

## Montana State University MSU-Northern Budget for Loan Funds FY08

Reporting Fund	Beginning Fund Balance	Revenue	Transfers In	Total Revenue	Compensation & Benefits	Operating & Capital	Transfers Out	Total Expenses	Compensated Absences	Ending Fund Balance
Federal & State Loan	1,725,664	41,000	0	41,000	0	41,500	0	41,500	0	1,725,164
Institutional Loan	52,213	0	0	0	0	0	0	0	0	52,213
Private Loan	0	0	0	0	0	0	0	0	0	0
Totals	1,777,877	41,000	0	41,000	0	41,500	0	41,500	0	1,777,377

## Montana State University MSU-Northern Budget for Plant Funds FY08

Reporting Fund	Beginning Fund Balance	Revenue	Transfers In	Total Revenue	Compensation & Benefits	Operating & Capital	Transfers Out	Total Expenses	Compensated Absences	Ending Fund Balance
Renewal/Replacement-MSU North	199,795	483,000	0	483,000	0	233,000	208,500	441,500	0	241,295
Retrmnt of Indebtedness-MSU Nrt	341	0	674,550	674,550	0	674,550	0	674,550	0	341
Unexpended-MSU Northern	-146,128	100,000	0	100,000	0	65,000	13,000	78,000	0	-124,128
Totals	54,008	583,000	674,550	1,257,550	0	972,550	221,500	1,194,050	0	117,508

## Montana State University MSU-Northern Budget for Restricted Funds FY08

Reporting Fund	Beginning Fund Balance	Revenue	Transfers In	Total Revenue	Compensation & Benefits	Operating & Capital	Transfers Out	Total Expenses	Compensated Absences	Ending Fund Balance
Financial Aid Programs	0	2,200,000	0	2,200,000	60,000	2,140,000	0	2,200,000	0	0
Other Restricted	0	0	0	0	0	0	0	0	0	0
Private Gifts & Scholarships	9,348	710,000	0	710,000	0	700,000	0	700,000	0	19,348
Restricted Sponsored Programs	4,408	2,074,180	0	2,074,180	1,495,040	578,842	0	2,073,882	0	4,706
Totals	13,757	4,984,180	0	4,984,180	1,555,040	3,418,842	0	4,973,882	0	24,055

#### THE MONTANA UNIVERSITY SYSTEM COMPARATIVE STATEMENT OF TUITION WAIVERS AND SCHOLARSHIPS

			NAME					CC	DDE
		Montana	a State Unive	ersity-North	ern			510	070
				Budgeted FY 08			FY 07 to ed FY 08		
	DESCRIPTION	FTE Equivalent	Tuition Revenue Waived	FTE Equivalent	Tuition Revenue Waived	FTE Equivalent	Tuition Revenue Waived	% Change in Utilization	% Change in Tuition Revenue Waived
	etionary								
R	Resident Undergrad (6%)	2.23	8,000	2.20	7,880	2.23	8,000	1.5%	1.5%
-	Resident Dual Credit	0.00	8,000	0.00	7,000	- 2.23	8,000	1.5/6	1.570
	Resident Athletics	88.28	316,500	80.90	290,013	78.38	281,000	-3.1%	-3.1%
	Resident Graduate (4%)	0.00	0	0.00		-			
	SUBTOTAL	90.52	324,500	83.09	297,893	80.61	289,000	-3.0%	-3.0%
٠.	Decident (000)								
N	on-Resident (2%)	2.60	24 000	0.44	4.020	0.41	4.000	6.49/	0.70
+	NR Undergraduate NR Athletics	2.60 20.93	24,000 193,500	0.44 20.75	4,030 191,844	0.41 21.84	4,000 214,000	-6.4% 5.2%	-0.79 11.59
+	NR Graduate	0.00	193,300	0.00	151,044	0.00	214,000	J. <b>∠</b> 70	11.37
+	NR WICHE	0.00		0.00		0.00			
T	PhD/MSSE	0.00		0.00		0.00			
T	Other								
	SUBTOTAL	23.53	217,500	21.19	195,874	22.25	218,000	5.0%	11.3%
and	atory								
$\bot$	Montana Indians	151.66	543,700	153.29	549,539	146.44	525,000	-4.5%	-4.5%
4	Veterans	8.37	30,000	4.80	17,192	5.58	20,000	16.3%	16.3%
+	Resident Faculty & Staff Resident Employee Dependents	11.44 2.32	41,000 8,300	12.48 4.61	44,756 16,542	11.16 4.46	40,000 16,000	-10.6% -3.3%	-10.6% -3.3%
+	War Orphans/Peace Officers	0.00	0,300	0.00	10,342	0.00	10,000	-3.3 /6	-3.37
+	Prisoners of War	0.00		0.00		0.00			
$\top$	Senior Citizens	0.00		0.41	1,453	0.42	1,500	3.2%	3.2%
	Custodial Students	0.00		0.00	,	0.00	,,,,,		
	Community Colleges	0.00		0.00		0.00	-		
	High School Honors	9.76	35,000	6.61	23,687	5.75	20,631	-12.9%	-12.9%
	National Merit	0.00		0.00		0.00			
4	Other	100 = 1	050 000	100.10	050 100	170.00	-	1.00/	
+	SUBTOTAL	183.54	658,000	182.19	653,169	173.82	623,131	-4.6%	-4.6%
cho	larships		0		0		0		
	laisilips		U		U		U		
otal	Tuition Waived	297.59	1,200,000	286.48	1,146,936	276.68	1,130,131	-3.4%	-1.5%
Tuition Waiver are valued as follows:  AY Tuition and Registration Fees/FTE:  Resident Undergraduate Resident Undergraduate Resident Undergraduate Resident Undergraduate Resident Undergraduate 9,244.00 9,798.00 Non-Resident Graduate 9,012.00 9,554.00  Utilization Limitation Resident UG may not exceed 6% of unit's total fall term FTE enrollment for the preceding year Fall FY06 FTE Enrollment Fall FY07 FTE Enrollment FTE Equivalent Number of Tuition Waivers Allowed by Board Policy 6% 66,78 68,10									
Actual FY07 and Budgeted FY08 FTE Equivalent Waivers  Non-Resident UG, Graduate, and Athletic tuition waivers may not exceed 2% of the unit's previous year's FTE enrollment FY06 FY FTE Enrollment FY07 FY FTE Enrollment FTE Equivalent Number of Tuition Waivers Allowed by Board Policy and state statute Actual FY07 and Budgeted FY08 FTE Equivalent Waivers  2.20 2.23  1.206.00 1.206.00 24.12 25.10 24.12 25.25									
R	esident Graduate tuition waivers may Fall FY06 FTE Enrollment Fall FY07 FTE Enrollment FTE Equivalent Number of Tuition Actual FY07 and Budgeted FY08 I	Waivers Allowed	by Board Policy	all term FTE for the	e preceding year 4%	1,113.00 44.52	1,135.00 45.40 -		

#### DRAFT

#### THE MONTANA UNIVERSITY SYSTEM ALL FUNDS FTE EMPLOYEE DATA

UNIT

#### MONTANA STATE UNIVERSITY - NORTHERN

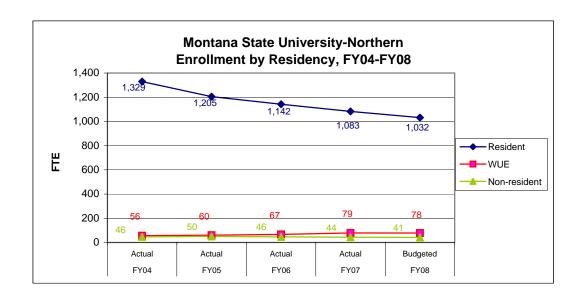
	ACTUA FY 2007	L PERCENT	BUDGET FY 2008	BUDGETED FY 2008   PERCENT	
CURRENT UNRESTRICED FUND:					
Contract Faculty (AY)	90.58	36.9%	86.88	38.1%	-4.1%
Contract Administrative	5.00	2.0%	5.00	2.2%	0.0%
Contract Professional	28.90	11.8%	26.70	11.7%	-7.6%
Classified	54.16	22.1%	48.00	21.1%	-11.4%
GTA	0.00	0.0%	0.00	0.0%	0.0%
GRA	0.00	0.0%	0.00	0.0%	0.0%
Part-Time/Other	8.64	3.5%	6.93	3.0%	-19.8%
TOTAL	187.28	76.4%	173.51	76.1%	-7.4%
RESTRICTED:					
Contract Faculty (AY)	0.00	0.0%	0.00	0.0%	0.0%
Contract Administrative	0.00	0.0%	0.00	0.0%	0.0%
Contract Professional	20.66	8.4%	23.99	10.5%	16.1%
Classified	2.75	1.1%	2.75	1.2%	0.0%
GTA	0.00	0.0%	0.00	0.0%	0.0%
GRA	0.00	0.0%	0.00	0.0%	0.0%
Part-Time/Other	4.85	2.0%	5.10	2.2%	5.2%
TOTAL	28.26	11.5%	31.84	14.0%	12.7%
DESIGNATED:					
Contract Administrative	0.00	0.0%	0.00	0.0%	0.0%
Contract Professional	2.00	0.8%	2.00	0.9%	0.0%
Classified	4.00	1.6%	2.00	0.9%	-50.0%
Part-Time/Other	4.55	1.9%	2.33		-48.8%
TOTAL	10.55	4.3%	6.33	2.8%	-40.0%
AUXILIARY:					
Contract Administrative	0.00	0.0%	0.00	0.0%	0.0%
Contract Professional	4.75	1.9%	4.75	2.1%	0.0%
Classified	11.31	4.6%	9.75	4.3%	-13.8%
Part-Time/Other	3.12	1.3%	1.80	0.8%	-42.3%
TOTAL	19.18	7.8%	16.30	7.1%	-15.0%
PLANT					
Contract Administrative	0.00	0.0%	0.00	0.0%	0.0%
Contract Professional	0.00	0.0%	0.00	0.0%	0.0%
Classified	0.00	0.0%	0.00	0.0%	0.0%
Part-Time/Other	0.00	0.0%	0.00	0.0%	0.0%
TOTAL	0.00	0.0%	0.00	0.0%	0.0%
TOTAL FTE:					
Contract Faculty (AY)	90.58	36.9%	86.88	38.1%	-4.1%
Contract Administrative	5.00	2.0%	5.00	2.2%	0.0%
Contract Professional	56.31	23.0%	57.44		2.0%
Classified	72.22	29.4%	62.50		-13.5%
GTA	0.00	0.0%	0.00	0.0%	0.0%
GRA	0.00	0.0%	0.00		0.0%
Part-Time/Other	21.16	8.6%	16.16		-23.6%
TOTAL	245.27	100.0%	227.98		-7.0%

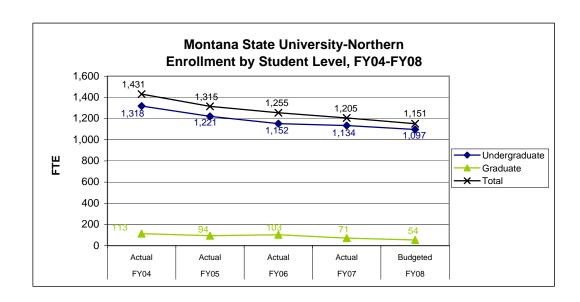
\*\*\* COMMENTS \*\*\*

Campus: MSU-Northern

#### **Reporting Metric - Enrollment**

	FY04	FY05	FY06	FY07	FY08
	Actual	Actual	Actual	Actual	Budgeted
Resident	1,329	1,205	1,142	1,083	1,032
WUE	56	60	67	79	78
Non-resident	46	50	46	44	41
Total	1,431	1,315	1,255	1,205	1,151
Undergraduate	1,318	1,221	1,152	1,134	1,097
Graduate	113	94	103	71	54
Total	1,431	1,315	1,255	1,205	1,151



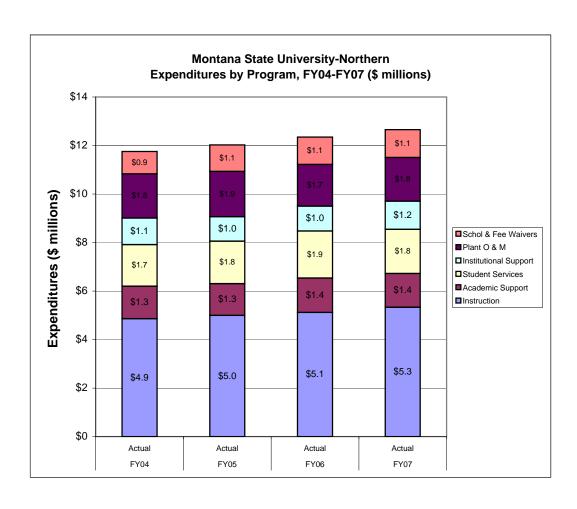


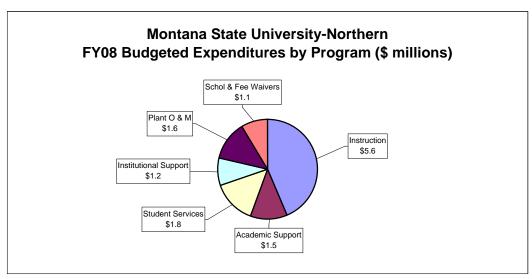
Campus: MSU-Northern

#### **Reporting Metric - Expenditures by Program**

	FY04	FY05	FY06	FY07	FY08
	Actual	Actual	Actual	Actual	Budgeted
Instruction					
\$ Expenditures	\$4,862,042	\$4,995,087	\$5,119,129	\$5,332,966	\$5,596,956
Percent of Total	41.4%	41.5%	41.5%	42.1%	43.5%
Research					
\$ Expenditures	\$0	\$0	\$0	\$0	\$0
Percent of Total	0.0%	0.0%	0.0%	0.0%	0.0%
Public Service					
\$ Expenditures	\$0	\$0	\$0	\$0	\$0
Percent of Total	0.0%	0.0%	0.0%	0.0%	0.0%
Academic Support					
\$ Expenditures	\$1,337,999	\$1,309,537	\$1,418,069	\$1,392,986	\$1,537,074
Percent of Total	11.4%	10.9%	11.5%	11.0%	11.9%
Student Services					
\$ Expenditures	\$1,716,238	\$1,751,600	\$1,939,976	\$1,817,855	\$1,833,591
Percent of Total	14.6%	14.6%	15.7%	14.4%	14.3%
Institutional Support					
\$ Expenditures	\$1,094,140	\$1,008,753	\$1,024,368	\$1,162,680	\$1,155,878
Percent of Total	9.3%	8.4%	8.3%	9.2%	9.0%
Plant O & M					
\$ Expenditures	\$1,820,662	\$1,868,339	\$1,716,604	\$1,799,450	\$1,616,781
Percent of Total	15.5%	15.5%	13.9%	14.2%	12.6%
Scholarship and Fello	wships				
\$ Expenditures	\$923,880	\$1,090,382	\$1,129,327	\$1,146,948	\$1,123,932
Percent of Total	7.9%	9.1%	9.1%	9.1%	8.7%
Other					
\$ Expenditures	\$0	\$0	\$0	\$0	\$0
Percent of Total	0.0%	0.0%	0.0%	0.0%	0.0%
Total					
\$ Expenditures	\$11,754,961	\$12,023,698	\$12,347,473	\$12,652,885	\$12,864,212
Percent of Total	100.0%	100.0%	100.0%	100.0%	100.0%

NOTE: FY 2007 does not include Work Force Development One-Time Only Appropriations of \$147,800; FY08 does not include One-Time Only Appropriation for Equipment of \$514,028

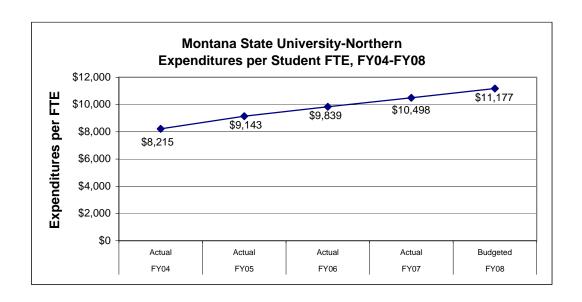




Campus: MSU-Northern

#### **Reporting Metric - Expenditures per Student**

Expenditures	Expenditures	Expenditures	Expenditures	Expenditures	Expenditures
per FTE					
FY04	FY05	FY06	FY07	FY08	Growth
Actual	Actual	Actual	Actual	Budgeted	Rate
\$8,215	\$9,143	\$9,839	\$10,498	\$11,177	8.0%

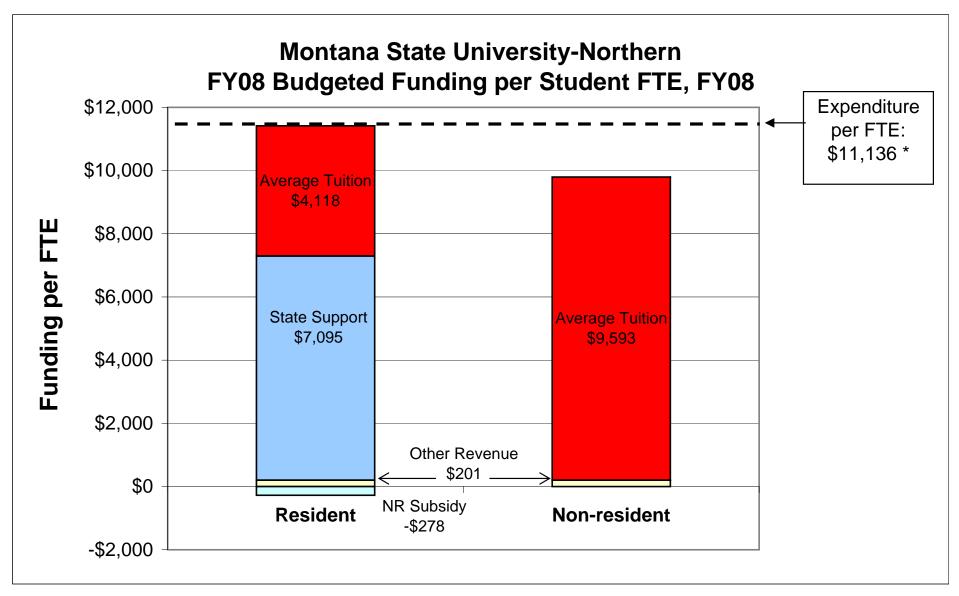


Campus: MSU-Northern

#### **Reporting Metric - Per Student Funding**

		Percent of
	FY08	Expenditure
Non-Resident Student Funding	Budgeted	per FTE
Expenditure per FTE*	11,136	
Average Non-resident Tuition per FTE*	9,593	86.1%
Other Revenue per FTE***	201	1.8%
Resident Student Funding  Expenditure per FTE*	11,136	
State Support per FTE**	7,095	63.7%
Average Resident Tuition per FTE*	4,118	37.0%
Other Revenue per FTE***	201	1.8%
Non-Resident Subsidy per FTE	-278	-2.5%
* Excludes Program Fees and Super Tuition		

<sup>\*\*</sup> Includes General Fund and Millage
\*\*\* Includes Registration Fee, Admission Fee, Investment Earnings, Other Fees, and Miscellaneous Revenue



\* Excludes Program Fees and Super Tuition